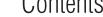
September 3, 2007 800-424-2432







Refer to KI Terms & Conditions document or visit ki.com.



Ordering COM COL and COV	Ordering C.O.M. C.O.L. and C.O.V.	0
Ordering C.O.M., C.O.L., and C.O.V.	Ordering C.O.M., C.O.L., and C.O.V.  General Information	2
Promenade® Seating System		4
	Tandem Seating	6
	Seating Components	10
	Arm and Base Components	12
	Fiberglass Elements	14
	Beam Mounted Tables	20
	Freestanding Planters	22
Logix® System	General Information	24
	Seating Units	26
	Table Units	32
	Seat Level Table Units	34
	Planters	36
	Trash Receptacles	40
Fiberglass Elements	General Information	44
	Rectangular/Drum Shapes	46
Benches	General Information	48
	Benches	50
Planters	General Information	52
	Avenue®	54
	Galleria®	56
	Tempe®	58
	Tucson®	62
Waste Receptacles and Sand Urns	General Information	64
	Side Access Receptacles	66
	Top Access Receptacles	68
	Sand Urns	88
	Tray/Trash Receptacles	92
Reclaim® Recycling Containers and	General Information	94
Centers		
	Containers	96
	Centers	98
Product Locator	Product Locator	100
Index	Index	106

## Ordering C.O.M., C.O.L., and C.O.V.

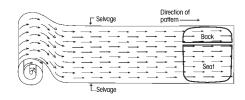
### How to Specify C.O.M. Upholstery Textile designs often have intricate patterns.

Not all individuals will interpret fabric direction in the same manner.

As a standard procedure, KI cuts fabrics off the roll in a horizontal fashion as shown in Diagram A at the right. By cutting in this fashion, most waste is eliminated. Our requirements for yardage in this book are based on this type of cutting. When directional or patterned fabrics are used, they often require more yardage than solid colors.

By providing KI with a completely filled-out copy of the form on this page, we will be able to expedite your order. We find it particularly helpful with directional or patterned upholstery material. It is critical that copies of this form accompany test quantities as well as production quantities of C.O.M.

C.O.M. must be supplied in continuous



### C.O.M., C.O.L. and C.O.V. Testing

KI will require for testing actual yardage to upholster one chair. The testing requirements depend on which chair you have selected on your order.

Test samples will be applied to the order and will be held for 6 months if needed. After 6 months, the sample can no longer be applied to your order. For all products to be tested, send test samples for approval to:

## 1330 Bellevue Street Green Bay, WI 54302 Attn: C.O.M. Specialist

To expedite the procedure, attach a copy of the "C.O.M. Information Form" on this page.

All C.O.M., C.O.L. and C.O.V. must be labeled with the purchase order number.

### C.O.M., C.O.L. and C.O.V. Production

Customer's fabrics and leathers must be approved prior to acceptance for production. Upon test approval, a 1' square sample swatch of upholstery material must accompany the order. KI assumes no responsibility for wear, defects or performance of customer's own fabrics, vinyl or leather. C.O.M., C.O.L. and C.O.V. orders are available on a deferred delivery basis.

Orders for production of C.O.M., C.O.L. and C.O.V. upholstered products are not scheduled for processing until upholstery material is received. Upon receipt, KI will provide an acknowledgement and an estimated shipping date.

KI recommends that leather be ordered in yardage. Leather must be usable. The outer edges cannot be calculated as square feet or yardage.

The C.O.M., C.O.L. and C.O.V. yardage requirements accompanying products in the pricing section are for 10 chairs/seats or less, 54" wide nondirectional material. On larger orders, less material is required.

For exact production yardage requirements, call 1-800-424-2432. ext. 2707.

### C.O.M., C.O.L. and C.O.V. Order Processing For products shipped from Green Bay, WI facility, ship upholstery material to:

Attn: C.O.M. Storage 1330 Bellevue Street Green Bay, WI 54302

For products shipped from Manitowoc, WI facility, ship upholstery material to:

> KI Manitowoc Attn: C.O.M. Storage 1400 South 41st Street Manitowoc, WI 54220

For products shipped from Tupelo, MS facility ship material to:

> KI Tupelo Attn: C.O.M. Storage 2112 South Green Street Tupelo, MS 38801

For products shipped from Bonduel, WI facility, ship material to:

### Attn: C.O.M. Storage 204 West South Street Bonduel, WI 54107

For products shipped from LaVerne, CA facility, ship material to:

> Impress/Kismet Attn: C.O.M. Storage 2009 Wright Ave. LaVerne, CA 91750

For products shipped from Los Angeles, CA facility, ship material to:

> KI-ADD Attn: C.O.M. Storage 6500 S. Avalon Boulevard Los Angeles, CA 90003

### **Intricate Patterns**

testing, and

with the order.

In the event of specific requirements for positioning of intricate patterns or pattern repeats on seats and backrests, provide a sketch noting requirements, as in Diagram left to B. along with right & top to bottom materials for

Diagram B

### **Treated Materials**

If C.O.M. requires processing such as Scotchgard® or acrylic backing, it often shrinks. To prevent delays in delivery or back ordering due to shrinkage, please have your processor remeasure after processing and assure adequate yardage shipment.

### Split Orders

If a portion of the shipment which does not require C.O.M., C.O.L. or C.O.M. applications is to be processed and shipped early, KI will enter the order immediately at your request. These split shipments are subject to minimum order changes

Contact the C.O.M. Specialist at 1-800-424-2432, ext. 2707, with questions or to verify a split order.

### **Excess Upholstery Material**

KI will dispose of excess upholstery material at the time of shipment unless expressly requested to return it with the product shipment.

### **Cancelled or Changed Orders**

KI assumes no responsibility for extra C.O.M., C.O.L. or C.O.V. material due to a change of upholstery or cancellation of an order. It is the customer's responsibility to arrange for return of this material.

### C.O.M., C.O.L and C.O.V. Information Form

A copy of this form should accompany test requests and production orders. Please fill it out completely, and, if your order has been acknowledged, provide the acknowledgement

Purchasing Agent (Dealer or buying organization)

Attention

Address

Project Name

City

Type of seating and number of units of each type

Please see information below and check the appropriate box.

☐ Submitted for testing

Purchase Order Number

☐ Test approved. Submitted for production.

KI Acknowledgement Number

In all instances, send this form to the C.O.M. Specialist.

Selvage Top and Bottom



B Selvage Side and Side





General Information







Seat w/Fiberglass Table Elements

	Seating	g	Beam M	ounted Tab	les		Fiberglass E	Elements, Freestanding or for a	ttaching beam	Freestanding C	ylindrical Elements
Features	Seat	Bench	Full Size	Rectangle	Half Round	Corner Table	Square	Half Round		Planter	Trash Receptacle
Steel construction	•	•	•	•		•				•	•
Fiberglass construction							•	•		•	•
Upholstery available	•	•									
Laminates available			•	•	•	•	•				
Suitable for outdoor use	•(ste	el) •(stee	el) •(ste	el) •(steel	)	●(steel)	•	•			
Dimensions											
overall width	21"	21"	21"	14"	201/4"	30"	22½"	111/4"	1	6" & 20" dia.	16" & 20" dia.
overall depth	263/16"	221/2"	22½"	22½"	221/2"	30"	22½"	22½"			
overall height	31%"	16"	16"	16"	16"	16"	19" & 25"	19" & 25"		28" & 36"	28" & 36"
seat height	171/8"	16"									
Bench w/fixed bases		14 1/8"*									
Bench w/embedded bases		14 1/8"*									
Bench w/movable bases		14 7/8" *(	(w/glides f	ully inserte	d)						
Seat w/fixed bases	16"*										
Seat w/embedded bases	16"*										
Seat w/movable bases	16 ³/4"	* (w/glide	s fully inse	rted)							
Overall Dimensions											
Seat height w/fixed bases	30"*										
Seat height w/embedded base	es 30"*										
Seat height w/movable base	es 30 <sup>3</sup> / <sub>4</sub> "	'* (w/glide	s fully ins	erted)							

<sup>\*</sup>For units with upholstery, add additional 7/s" **Note:** Tables are the same height as benches. Glides could add 1/z" when fully extended.

### **SPECIFICATIONS**

### Seat, Benches, Metal Tables, Freestanding Trash Receptacles or Planters with Perforated Steel Exteriors 14-ga. Sheet steel, die formed and welded to a

14-ga. Sheet steel, die formed and welded to 1" x 14 ga. Seam welded tubular steel frame. Perforations are 3/8" diameter.

### Arms

Constructed of 1" x 14-ga. Tubular steel, die formed and welded to mounting yoke.
Textured plastic arm cap is permanently attached.

### Mounting

Seats, benches and tables have steel spiders and yokes welded into an integral unit. The yoke is placed over the steel beam and secured with bolts.

### Beams

Beams 11-ga. 1-1/2" x 2" seamless steel. Plastic end caps.

### Freestanding Base

14-ga., 1.5 x 4 rectangular seam welded tubular steel column. Cast aluminum base is bolted to the column. Either a yoke or yoke cover are welded to the top for securing to the beam with bolts. Adjustable glides.

### Wallsaver Extension

Attaches to base with rear glide. Contacts the wall at the floor to prevent seat back from touching the wall. Black only.

### **Anchored Base**

The base may be drilled for anchoring with 3/8" diameter bolts. Anchoring bolts not provided.

### **Embedded Base**

14-ga., 1.5 x 4 rectangular seam welded tubular steel column. 16" length for embedding in concrete. Either a yoke or yoke cover are welded to the top for securing to the beam with bolts.

### Metal Finsh

Indoor finishes are nonchipping epoxy powder, electrostatically applied, then baked on. Outdoor finishes are nonchipping poiyester powder, electrostatically applied, then baked on over a rust-inhibiting sealer.

### Fiberglass Finishes

Gloss - Integrally colored gel coat buffed to a smooth shiny finish.

Matte - Integrally colored gel coat sanded to remove the gloss and coated with a dull finishing sealer.

Terra Cotta - Integrally colored gel coat is lightly textured to remove the gloss and coated with a dull finishing sealer.

Polycrete - Natural sand is embedded into colored gel coat then sand blasted to a smooth finish. Surface is coated with a dull finishing sealer.

Granex - Synthetic granules are embedded into layers of polyester resin to create a unique speckled appearance with exceptional durability.

### "L" Corner Table Assembly

For mounting modular units at a 90 degree angle. Corners are formed by mounting beam extensions joined by a table top and supported by a leg for each beam. A 2-5/8" o.d. leg with a leveling glide supports the back corner of the table top. Corner table surfaces match in-line tables.

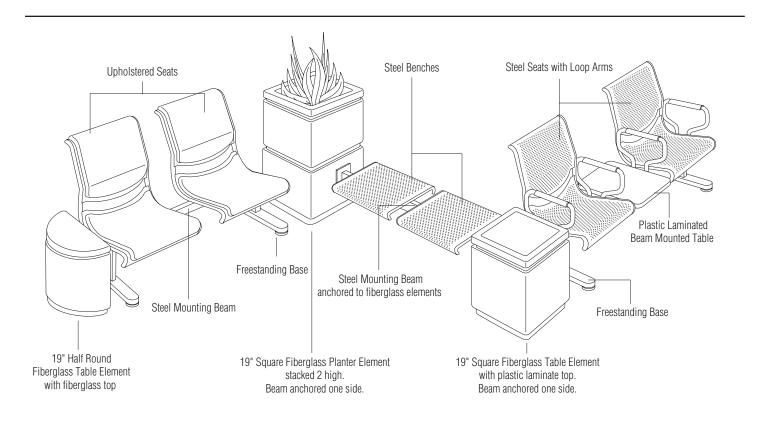
### Plastic Laminate In-line Tables

May be used in place of seats on the beam, or for corner table applications. Solid core top 7/8" thick consisting of high-density particle board with plastic laminate surface and vinyl bullnose edge. Rounded corners. For interior use only.

### Fiberglass Elements

Dimensions shown are nominal. If dimensions are critical contact KI. Nominal 3/16" wall thickness. Sides which may have beams attached have ¾" thick plywood embedded in fiberglass. These are drilled at the factory for beam installation as required by the order. Mounting hardware is supplied.





### **Table Elements**

Half-round shapes have solid fiberglass table tops.

Full size shapes are available with fiberglass or plastic laminate table tops.

Square shapes may be stacked to three high to form pylons.

### **Planter Elements**

Square shapes are available as planters with a fiberglass liner.

### Freestanding Planter/Trash Receptacles

Outer surface is constructed of perforated steel welded to tubular steel rings top and bottom. Material is the same as used on seats and tables.

A fiberglass liner is provided for planter or trash receptacle use. A top lid of fiberglass is provided for trash receptacles.

### Fire Retardants

Fire retardant resins are added to the fiberglass. Fire retardant treatment (FR) meets California's TB133 fire code requirements and the New York Port Authority requirements.

### Sand Weighting

Fiberglass elements have an enclosed bottom. Bagged sand can be placed in the units when extra stability is needed.

### Anchoring

Fiberglass elements may be anchored to floors or permanent hard surface. Factory installed 3/8" diameter holes can be specified and include expansion bolts.

### Order Review/Design Service

It is KI's policy with this product to check all incoming orders for accuracy. When ordering, please provide a plan-view sketch and identify desired components.

KI will provide a design and engineering service, upon request, to tailor this product to your needs. This includes a comprehensive proposal. Contact KI for further information.

### INFORMATION

### Design

Designed by the KI Design Team.

## C.O.M. and C.O.V. Testing and Production Requirements

Not all materials are suitable for upholstering this product. A 12" x 12" sample must be submitted and approved prior to acceptance of an order. If the fabric is directional in pattern or weave, the direction must be indicated on the submitted sample, and additional yardage may be requested. Leather must be free of imperfections.

Test samples must be sent to:

KI Attn: C.O.M. Specialist 1330 Bellevue Street Green Bay, WI 54302

### INFORMATION

### Warranty

See Terms for general information.

Tandem Seating

			MODEL NUMI	BER					
	MODEL	WxDxH	Basic Model	Table Style	Frame Color	Surface Finish	Edge Color	Upholstery Color	Approx. Packaged Weight
	SEAT - Armless Unupholstered with	48 x 26 x 32"	PRM2/S1/1T						107#
	Movable Base  Seats and tables clamp to mounting beam.	48 x 26 x 32"	PRM2/S2/0T						72#
	Tables interchange with seats anywhere on	72 x 26 x 32"	PRM3/S2/1T						135#
	the beam • Laminate tables are full size, 22-1/2" D x	72 x 26 x 32"	PRM3/S3/0T						99#
	21" W	96 x 26 x 32"	PRM4/S3/1T						163#
PRM2		96 x 26 x 32"	PRM4/S4/0T						127#
PRM2 PRM3									
PRM4									
	SEAT - Armless Upholstered with	48 x 26 x 32"	PRM2U/S1/1T						119#
	Movable Base	48 x 26 x 32"	PRM2U/S2/0T						83#
	<ul> <li>Seats and tables clamp to mounting beam.</li> <li>Tables interchange with seats anywhere on</li> </ul>	72 x 26 x 32"	PRM3U/S2/1T						153#
	the beam	72 x 26 x 32"	PRM3U/S3/0T						117#
	<ul> <li>Laminate tables are full size, 22-1/2" D x 21" W</li> </ul>	96 x 26 x 32"	PRM4U/S3/1T						187#
PRM2II	Foam pads on upholstered units for additional comfort in interior actings. May be	96 x 26 x 32"	PRM4U/S4/0T						151#
PRM2U PRM3U PRM4U	tional comfort in interior settings. May be removed for cleaning or reupholstery								
rnivi4u	,								
			•	B	•	•		•	

### **HOW TO ORDER**

Indicate the following information on order form:

- 1. Quantity of each item.
- Model number, including options. See
   "How To Build a Model Number".
- 3. Any special service required.

Note: • The indicates that a choice is required.

• The absence of the choice is required.

### HOW TO BUILD A MODEL NUMBER

- A Select basic model.
- B Select table style.

**SL** = Square laminate

SM = Square metal; add \$100

Select frame color. Refer to color addendum at ki.com or in KI Price List or KI Fabrics & Finishes binder.

Outdoor finishes to be ordered with non-table units.

Select surface finish. Refer to color addendum at ki.com or in KI Price List or KI Fabrics & Finishes binder. Surface finish offerings are based on edge style selections.

Select table edge color.

Refer to color addendum at ki.com or in

KI Price List or KI Fabrics & Finishes binder. Edge color offerings are based on edge style selections.

Select upholstery grade/color.
Refer to Upholstery Fabric cards in the KI
Fabrics & Finishes binder
Refer to Upholstery Fabric cards in the KI
Fabrics & Finishes binder

### FINISH INFORMATION

C.O.M. and C.O.V. Upholstery

For 10 seats or less, supply the following:

Seats require 3/4 yard of 54" wide nondirectional fabric or vinyl.

Benches require 3/4 yards of 54" wide nondirectional fabric or vinyl.

For 11 or more seats or pattern or directional material, see "ordering C.O.M, C.O.V. and C.O.L." section.

California TB133 Fire Safety Code

Fire retardant materials are used in the construction of the product to meet both Class 1 California TB133 and Class 2 New York Port Authority Fire Code.
Add FR to end of model number.
Add upcharge.



# Promenade® Seating System Tandem Seating

Delivered Pricing Unupholstered	Delivered Pricing Fabric Grade 1 & C.O.M.	Delivered Pricing Fabric Grade 2	Delivered Pricing Fabric Grade 3	Delivered Pricing Vinyl Group 2	Delivered Pricing Pallas Fabric Group P1	Delivered Pricing Pallas Fabric Group P2	Delivered Pricing Pallas Fabric Group P3	Delivered Pricing Pallas Fabric Group P4	Fire Retardant add to list price
\$ 1245									N/A
1090									N/A
1604									N/A
1447									N/A
1962									N/A
1804									N/A
N/A	\$ 1555	\$ 1670	\$ 1685	\$ 1555	\$ 1614	\$ 1653	\$ 1690	\$ 1731	\$ 104
N/A	1397	1515	1529	1397	1457	1496	1535	1574	104
N/A	2066	2242	2263	2066	2157	2215	2273	2332	157
N/A	1910	2085	2105	1910	2000	2058	2116	2175	157
N/A	2579	2812	2839	2579	2700	2776	2854	2931	209

2541

2619

2697

2773

2422

### OPTIONS

N/A

2422

2654

2682

Outdoor Coating
For unupholstered units without tables the outdoor coating upcharges are:

2 place = \$108 3 place = \$146 4 place = \$180.

SPECIAL SERVICES

**Special Carton Marking** 

With specially marked information

N/C

209

Shipping Shipped k.d. freight prepaid f.o.b. Bonduel, Wisconsin 54107 factory. Freight class #125.

Tandem Seating

			MODEL NUMI	BER					
	MODEL	WxDxH	Basic Model	Table Style	Frame Color	Surface Finish	Edge Color	Upholstery Color	Approx. Packaged Weight
	BENCH - Armless Unupholstered with	48 x 26 x 32"	PRM2/B1/1T						107#
	Movable Base	48 x 26 x 32"	PRM2/B2/0T						72#
	Benches and tables clamp to mounting beam. Tables interchange with benches anywhere on the beam     Laminate tables are full size, 22-1/2" D x 21" W	72 x 26 x 32"	PRM3/B2/1T						135#
PRM2 PRM3		72 x 26 x 32"	PRM3/B3/0T						99#
		96 x 26 x 32"	PRM4/B3/1T						163#
PRM3 PRM4	96 x 26 x 32"	PRM4/B4/0T						127#	
TIUVIT									
	BENCH - Armless Upholstered with	48 x 26 x 32"	PRM2U/B1/1T						119#
	Movable Base  • Benches and tables clamp to mounting	48 x 26 x 32"	PRM2U/B2/0T						83#
	beam. Tables interchange with benches	72 x 26 x 32"	PRM3U/B2/1T						153#
	anywhere on the beam  • Laminate tables are full size, 22-1/2" D x	72 x 26 x 32"	PRM3U/B3/0T						117#
PRM2U PRM3U	21" W	96 x 26 x 32"	PRM4U/B3/1T						187#
PRM3U PRM4U	<ul> <li>Foam pads on upholstered units for additional comfort in interior settings. May be</li> </ul>	96 x 26 x 32"	PRM4U/B4/0T						151#
TTUVITO	removed for cleaning or reupholstery								
				B	•				

### **HOW TO ORDER**

Indicate the following information on order form:

- 1. Quantity of each item.
- Model number, including options. See
   "How To Build a Model Number".
- 3. Any special service required.

Note: • The indicates that a choice is required.

• The absence of the choice is required.

### HOW TO BUILD A MODEL NUMBER

- A Select basic model.
- B Select table style.

**SL** = Square laminate

SM = Square metal; add \$100

Select frame color.

Refer to color addendum at ki.com or in KI Price List or KI Fabrics & Finishes binder

Outdoor finishes to be ordered with non-table units.

Select surface finish. Refer to color addendum at ki.com or in KI Price List or KI Fabrics & Finishes binder. Surface finish offerings are based on edge style selections.

Select table edge color.

Refer to color addendum at ki.com or in

KI Price List or KI Fabrics & Finishes binder. Edge color offerings are based on edge style selections.

Select upholstery grade/color. Refer to Upholstery Fabric cards in the KI Fabrics & Finishes binder Refer to Upholstery Fabric cards in the KI Fabrics & Finishes binder

### FINISH INFORMATION

C.O.M. and C.O.V. Upholstery

For 10 seats or less, supply the following:

Seats require 3/4 yard of 54" wide nondirectional fabric or vinyl.

Benches require 3/4 yards of 54" wide nondirectional fabric or vinyl.

For 11 or more seats or pattern or directional material, see "ordering C.O.M, C.O.V. and C.O.L." section.

California TB133 Fire Safety Code

Fire retardant materials are used in the construction of the product to meet both Class 1 California TB133 and Class 2 New York Port Authority Fire Code.

Add FR to end of model number.

Add upcharge.



,	,	
	Tande	m Seating

Delivered Pricing Unupholstered	Delivered Pricing Fabric Grade 1 & C.O.M.	Delivered Pricing Fabric Grade 2	Delivered Pricing Fabric Grade 3	Delivered Pricing Vinyl Group 2	Delivered Pricing Pallas Fabric Group P1	Delivered Pricing Pallas Fabric Group P2	Delivered Pricing Pallas Fabric Group P3	Delivered Pricing Pallas Fabric Group P4	Fire Retardant add to list price
\$ 1245									N/A
1090									N/A
1604									N/A
1447									N/A
1962									N/A
1804									N/A
								_	
N/A	\$ 1555	\$ 1670	\$ 1685	\$ 1555	\$ 1614	\$ 1653	\$ 1690	\$ 1731	\$ 104
N/A	1397	1515	1529	1397	1457	1496	1535	1574	104
 N/A	2066	2242	2263	2066	2157	2215	2273	2332	157
N/A	1910	2085	2105	1910	2000	2058	2116	2175	157
N/A	2579	2812	2839	2579	2700	2776	2854	2931	209
N/A	2422	2654	2682	2422	2541	2619	2697	2773	209

### OPTIONS

Outdoor Coating
For unupholstered units without tables the outdoor coating upcharges are:
2 place = \$108
3 place = \$146
4 place = \$180.

### SPECIAL SERVICES

### **Special Carton Marking**

With specially marked information

N/C

Shipping Shipped k.d. freight prepaid f.o.b. Bonduel, Wisconsin 54107 factory. Freight class #125.

				MODEL NUI	MBER		
	MODEL	Features	WxDxH	Basic Model	Frame Color	Upholstery Color	Approx. Packaged Weight
7	Armless Seat	Perforated Steel Seat	21 x 26 x 32"	PRMSEAT			24#
	<ul> <li>Heavy gauge perforated steel backrest and seat welded to tublular steel frame</li> </ul>	Upholstered Seat	21 x 26 x 32"	PRSB			30#
	<ul> <li>Seats clamp to mounting beam and may be</li> </ul>						
	interchanged with full size tables • Foam pads on upholstered units for addi-						
LIDDOT	tional comfort in interior settings. May be removed for cleaning or reupholstery						
HRDPT PROMU	Seat price includes mounting beam						
		Darfaratad Ctaal Danah	01 v 001/ v 16"	DDMDENCH			20.4
	Bench Seat     Heavy gauge perforated steel seat welded	Perforated Steel Bench		PRMBENCH			20#
HRDPT	to tublular steel frame	Upholstered Bench	21 x 22 <sup>1</sup> / <sub>2</sub> x 16"	PRMB			25#
PROMU	<ul> <li>Seats clamp to mounting beam and may be interchanged with full size tables</li> </ul>						
	<ul> <li>Foam pads on upholstered units for addi-</li> </ul>						
	tional comfort in interior settings. May be removed for cleaning or reupholstery						
	Seat price includes mounting beam						
				A	B	•	

### **HOW TO ORDER**

Indicate the following information on order

- 1. Quantity of each item.
- 2. Model number, including options. See "How To Build a Model Number".
- 3. Any special service required.

Note: •The indicates that a choice is required.

 The absence of the indicates that no choice is required.

### **HOW TO BUILD A MODEL NUMBER**

- A Select basic model.
- **B** Select frame color. Refer to color addendum at ki.com or in KI Price List or KI Fabrics & Finishes

Outdoor finishes to be ordered with nontable units.

C Select upholstery grade/color. Refer to Upholstery Fabric cards in the KI Fabrics & Finishes binder Refer to Upholstery Fabric cards in the KI Fabrics & Finishes binder

### FINISH INFORMATION

C.O.M. and C.O.V. Upholstery

For 10 seats or less, supply the following:

Seats require 3/4 yard of 54" wide nondirectional fabric or vinyl.

Benches require 3/4 yards of 54" wide nondirectional fabric or vinyl.

For 11 or more seats or pattern or directional material, see "ordering C.O.M, C.O.V. and C.O.L." section.

California TB133 Fire Safety Code

Fire retardant materials are used in the construction of the product to meet both Class 1 California TB133 and Class 2 New York Port Authority Fire Code.
Add FR to end of model number. Add upcharge.

### OPTIONS

Outdoor Coating
For a perforated steel seat the outdoor coating upcharge is \$34, for a perforated steel bench the outdoor coating upcharge is \$31.



# Promenade® Seating System Seating Components

Delivered Pricing Unupholstered	Delivered Pricing Fabric Grade 1 & C.O.M.	Delivered Pricing Fabric Grade 2	Delivered Pricing Fabric Grade 3	Delivered Pricing Vinyl Group 2	Delivered Pricing Pallas Fabric Group P1	Delivered Pricing Pallas Fabric Group P2	Delivered Pricing Pallas Fabric Group P3	Delivered Pricing Pallas Fabric Group P4	Fire Retardant add to list price
\$ 358									N/A
N/A	513	571	577	513	543	563	581	601	51
\$ 358									N/A
N/A	513	571	577	513	543	563	581	601	51

### SPECIAL SERVICES

### **Special Carton Marking**

With specially marked information

N/C

Shipping Shipped k.d. freight prepaid f.o.b. Bonduel, Wisconsin 54107 factory. Freight class #125.

## Promenade® Seating System Arm and Base Components

			MODEL NUM	BER		
	MODEL	Features	Basic Model	Frame Color	Approx. Packaged Weight	
HRDPT	Universal Loop Arm  May be used individually or in pairs between each pair of seats  Clamps to beam and is secured with bolts. Removable  Arm has black high-impact rigid PVC armrest permanently attached	Tubular Steel Armrest	PRMLA		7#	
RMFOBASE PRMFBASE PRMMOBASE PRMMBASE RMMOBASE PRMMBASE	Freestanding Base     Heavy gauge tubular steel column. Cast aluminum leg with adjustable glides     Clamps to beam directly or may be used for clamping to seats or tables and the beam. Secured with bolts. Removable     Base is drilled for anchoring bolts when fixed base option is specified     Inboard base sits directly under center of seat     Outboard base can be attached at any location on the beam	Fixed Inboard Base Fixed Outboard Base Movable Inboard Base Movable Outboard Base	PRMFBASE PRMFOBASE PRMMBASE PRMMOBASE		10# 10# 10# 10#	
PRMEOBASE PRMEBASE	Heavy gauge tubular steel column has extra length.     Clamps to beam directly or may be used for clamping to seats or tables and the beam. Secured with bolts. Removable	Embedded in Concrete Inboard Embedded in Concrete Outboard	PRMEBASE PRMEOBASE		8# 8#	
IRDPT	Back-to-Back Ganging Bar  • Connects two units back to back		87.6232		5#	
	Wallsaver Extension  Heavy gauge steel, held in place by rear glide Available in black only.		PWSE.BL		1#	

### **HOW TO ORDER**

Indicate the following information on order

- Quantity of each item.
   Model number, including options. See
   "How To Build a Model Number".
- 3. Any special service required.

Note: • The indicates that a choice is

 The absence of the indicates that no choice is required.

### **HOW TO BUILD A MODEL NUMBER**

A Select basic model.

**B** Select frame color.

Refer to color addendum at ki.com or in KI Price List or KI Fabrics & Finishes

Outdoor finishes to be ordered with nontable units.

### OPTIONS

Outdoor Coating
For the following arm and base components, the upcharges for outdoor coating applies:
Universal Arm Rest = \$6
Movable Freestanding Base = \$19
Fixed Freestanding Base = \$21
Embedded Base = \$14
Back-to-Back Canging Bar = \$6 Back-to-Back Ganging Bar = \$6



# Promenade® Seating System Arm and Base Components

	vered Pricing
\$	89
\$	206
	206
	187
	187
\$	
	120
\$	73
Φ.	40
\$	40

### SPECIAL SERVICES

### **Special Carton Marking**

With specially marked information

N/C

Shipping Shipped k.d. freight prepaid f.o.b. Bonduel, Wisconsin 54107 factory. Freight class #125.

				MODEL NUMBER	}			
				Basic	Beam		Element	Тор
	MODEL	Features	W x D	Model	Туре	Finish	Color	Insert
	Cube Fiberglass Element-Planter	Standard 19" H, 1 Segment	22 <sup>1</sup> / <sub>2</sub> x 22 <sup>1</sup> / <sub>2</sub> "	PRMSBE191PL				
	<ul> <li>Available as planter or tabletop with fiber- glass or laminate inserts</li> </ul>	Premium 19" H, 1 Segment	22 <sup>1</sup> / <sub>2</sub> x 22 <sup>1</sup> / <sub>2</sub> "	PRMSBE191PL/P				
	<ul> <li>Mounting beam for seating may be</li> </ul>	Standard 34" H, 2 Segments	22 <sup>1</sup> / <sub>2</sub> x 22 <sup>1</sup> / <sub>2</sub> "	PRMSBE192PL				
	attached to 1, 2, 3 or 4 sides  • Seamless one-piece molded fiberglass	Premium 34" H, 2 Segments	22 <sup>1</sup> / <sub>2</sub> x 22 <sup>1</sup> / <sub>2</sub> "	PRMSBE192PL/P				
	construction for strength. Sides have 3/4"	Standard 49" H, 3 Segments	22 <sup>1</sup> / <sub>2</sub> x 22 <sup>1</sup> / <sub>2</sub> "	PRMSBE193PL				
NUIVI	<ul><li>plywood embedded in fiberglass</li><li>Cement weighting or anchoring to the floor</li></ul>	Premium 49" H, 3 Segments	22 <sup>1</sup> / <sub>2</sub> x 22 <sup>1</sup> / <sub>2</sub> "	PRMSBE193PL/P				
	is optional.							
	Cube Fiberglass Element-Fiberglass	Standard 19" H, 1 Segment	$22^{1}/_{2} \times 22^{1}/_{2}$ "	PRMSBE191FG				
	Table Top	Premium 19" H, 1 Segment	22 <sup>1</sup> / <sub>2</sub> x 22 <sup>1</sup> / <sub>2</sub> "	PRMSBE191FG/P				
		Standard 34" H, 2 Segments	$22^{1}/_{2} \times 22^{1}/_{2}$ "	PRMSBE192FG				
		Premium 34" H, 2 Segments	22 <sup>1</sup> / <sub>2</sub> x 22 <sup>1</sup> / <sub>2</sub> "	PRMSBE192FG/P				
		Standard 49" H, 3 Segments	$22^{1}/_{2} \times 22^{1}/_{2}$ "	PRMSBE193FG				
		Premium 49" H, 3 Segments	22 <sup>1</sup> / <sub>2</sub> x 22 <sup>1</sup> / <sub>2</sub> "	PRMSBE193FG/P				
	Cube Fiberglass Element-Laminate	Standard 19" H, 1 Segment	22 <sup>1</sup> / <sub>2</sub> x 22 <sup>1</sup> / <sub>2</sub> "	PRMSBE191LA				
	Table Top	Premium 19" H, 1 Segment	22 <sup>1</sup> / <sub>2</sub> x 22 <sup>1</sup> / <sub>2</sub> "	PRMSBE191LA/P				
		Standard 34" H, 2 Segments	$22^{1}/_{2} \times 22^{1}/_{2}$ "	PRMSBE192LA				
		Premium 34" H, 2 Segments	22 <sup>1</sup> / <sub>2</sub> x 22 <sup>1</sup> / <sub>2</sub> "	PRMSBE192LA/P				
		Standard 49" H, 3 Segments	22 <sup>1</sup> / <sub>2</sub> x 22 <sup>1</sup> / <sub>2</sub> "	PRMSBE193LA				
		Premium 49" H, 3 Segments	22 <sup>1</sup> / <sub>2</sub> x 22 <sup>1</sup> / <sub>2</sub> "	PRMSBE193LA/P				
				A	lacksquare	•		

### **HOW TO ORDER**

Indicate the following information on order

- 1. Quantity of each item.
- 2. Model number, including options. See "How To Build a Model Number".
- 3. Any special service required.

Note: •The indicates that a choice is required.

 The absence of the indicates that no choice is required.

### **HOW TO BUILD A MODEL NUMBER**

A Select basic model.

B Select number of sides w/beams. = Square base, freestanding 01 = Square base, 1 side

02 = Square base, 2 opposite sides

03 = Square base, 3 sides = Square base, 4 sides 04 = Square base, 2 adjacent sides A2

Select finish.

= Gloss Finish AF GX = Granex Finish MT = Matte Finish = Polycrete Finish (Premium) TC = Terra Cotta Finish (Premium)

Select element color.

Refer to color addendum at ki.com or in KI Price List or KI Fabrics & Finishes

See addendum for finishes and colors.

Select element top surface. Refer to color addendum at ki.com or in KI Price List or KI Fabrics & Finishes binder.

### FINISH INFORMATION

California TB133 Fire Safety Code Fire retardant materials are used in the con-struction of the product to meet both Class 1 California TB133 and Class 2 New York Port Authority Fire Code.
Add FR to end of model number. Add upcharge.

**Anchoring** Factory applied 3/8" diameter holes on bottom of element. Add /AN to end of model number . Upcharge \$32/element

### **Concrete Weighting**

Factory applied concrete.
Add /CW to end of model number. Upcharge \$130/element

Custom Fiberglass Color
Custom colors are available on a special
order basis. Submit a 3 x 3" swatch for
matching. Custom color upcharge of \$232
per order. Request a quotation from KI for custom color.

# Promenade® Seating System Fiberglass Elements

Approx. Packaged Weight	Delivered Pricing	Fire Retardant add to list price
69#	\$ 1416	\$ 122
69#	1534	122
117#	2359	227
117#	2477	227
165#	3303	329
165#	3421	329
60#	\$ 1179	\$ 116
60#	1298	116
108#	2359	207
108#	2477	207
156#	3303	318
156#	3421	318
63#	\$ 1179	\$ 116
63#	1298	116
111#	2359	207
111#	2477	207
159#	3303	318
159#	3421	318

### SPECIAL SERVICES

### **Special Carton Marking**

With specially marked information

N/C

Shipping Shipped k.d. freight prepaid f.o.b. Bonduel, Wisconsin 54107 factory. Freight class #125.

				MODEL NUMBER					
	MODEL	Features	W x D	Basic Model	Beam Type	Finish	Element Color	Top Insert	
	Square Fiberglass Element-Planter	Standard 25" H, 1 Segment	22 <sup>1</sup> / <sub>2</sub> x 22 <sup>1</sup> / <sub>2</sub> "	PRMSBE251PL					
	<ul> <li>Available as planter or tabletop with fiber- glass or laminate inserts</li> </ul>	Premium 25" H, 1 Segment	22 <sup>1</sup> / <sub>2</sub> x 22 <sup>1</sup> / <sub>2</sub> "	PRMSBE251PL/P					
	Mounting beam for seating may be	Standard 46" H, 2 Segments	22 <sup>1</sup> / <sub>2</sub> x 22 <sup>1</sup> / <sub>2</sub> "	PRMSBE252PL					
	attached to 1, 2, 3 or 4 sides  • Seamless one-piece molded fiberglass	Premium 46" H, 2 Segments	22 <sup>1</sup> / <sub>2</sub> x 22 <sup>1</sup> / <sub>2</sub> "	PRMSBE252PL/P					
	construction for strength. Sides have 3/4"	Standard 67" H, 3 Segments	22 <sup>1</sup> / <sub>2</sub> x 22 <sup>1</sup> / <sub>2</sub> "	PRMSBE253PL					
ROM	<ul><li>plywood embedded in fiberglass</li><li>Cement weighting or anchoring to the floor is optional.</li></ul>	Premium 67" H, 3 Segments	22 <sup>1</sup> / <sub>2</sub> x 22 <sup>1</sup> / <sub>2</sub> "	PRMSBE253PL/P					
	Square Fiberglass Element-Fiberglass	Standard 25" H, 1 Segment	22 <sup>1</sup> / <sub>2</sub> x 22 <sup>1</sup> / <sub>2</sub> "	PRMSBE251FG					
	Table Top	Premium 25" H, 1 Segment	22 <sup>1</sup> / <sub>2</sub> x 22 <sup>1</sup> / <sub>2</sub> "	PRMSBE251FG/P					
		Standard 46" H, 2 Segments	22 <sup>1</sup> / <sub>2</sub> x 22 <sup>1</sup> / <sub>2</sub> "	PRMSBE252FG					
		Premium 46" H, 2 Segments	22 <sup>1</sup> / <sub>2</sub> x 22 <sup>1</sup> / <sub>2</sub> "	PRMSBE252FG/P					
		Standard 67" H, 3 Segments	22 <sup>1</sup> / <sub>2</sub> x 22 <sup>1</sup> / <sub>2</sub> "	PRMSBE253FG					
		Premium 67" H, 3 Segments	22 <sup>1</sup> / <sub>2</sub> x 22 <sup>1</sup> / <sub>2</sub> "	PRMSBE253FG/P					
	Square Fiberglass Element-Laminate	Standard 25" H, 1 Segment	22 <sup>1</sup> / <sub>2</sub> x 22 <sup>1</sup> / <sub>2</sub> "	PRMSBE251LA					
	Table Top	Premium 25" H, 1 Segment	22 <sup>1</sup> / <sub>2</sub> x 22 <sup>1</sup> / <sub>2</sub> "	PRMSBE251LA/P					
		Standard 46" H, 2 Segments	22 <sup>1</sup> / <sub>2</sub> x 22 <sup>1</sup> / <sub>2</sub> "	PRMSBE252LA					
		Premium 46" H, 2 Segments	22 <sup>1</sup> / <sub>2</sub> x 22 <sup>1</sup> / <sub>2</sub> "	PRMSBE252LA/P					
		Standard 67" H, 3 Segments	22 <sup>1</sup> / <sub>2</sub> x 22 <sup>1</sup> / <sub>2</sub> "	PRMSBE253LA					
		Premium 67" H, 3 Segments	22 <sup>1</sup> / <sub>2</sub> x 22 <sup>1</sup> / <sub>2</sub> "	PRMSBE253LA/P					
				•	lacksquare	•			

### **HOW TO ORDER**

Indicate the following information on order

- 1. Quantity of each item.
- 2. Model number, including options. See "How To Build a Model Number".
- 3. Any special service required.

Note: •The indicates that a choice is required.

 The absence of the indicates that no choice is required.

### **HOW TO BUILD A MODEL NUMBER**

A Select basic model.

B Select number of sides w/beams. = Square base, freestanding 01 = Square base, 1 side 02 = Square base, 2 opposite

sides 03 = Square base, 3 sides

= Square base, 4 sides 04 = Square base, 2 adjacent sides A2

Select finish.

= Gloss Finish AF GX = Granex Finish MT = Matte Finish = Polycrete Finish (Premium) TC = Terra Cotta Finish (Premium)

Select element color.

Refer to color addendum at ki.com or in KI Price List or KI Fabrics & Finishes

See addendum for finishes and colors.

Select element top surface. Refer to color addendum at ki.com or in KI Price List or KI Fabrics & Finishes binder.

### FINISH INFORMATION

California TB133 Fire Safety Code Fire retardant materials are used in the con-struction of the product to meet both Class 1 California TB133 and Class 2 New York Port Authority Fire Code.
Add FR to end of model number. Add upcharge.

**Anchoring** Factory applied 3/8" diameter holes on bottom of element. Add /AN to end of model number . Upcharge \$32/element

### **Concrete Weighting**

Factory applied concrete.
Add /CW to end of model number. Upcharge \$130/element

Custom Fiberglass Color
Custom colors are available on a special
order basis. Submit a 3 x 3" swatch for
matching. Custom color upcharge of \$232
per order. Request a quotation from KI for custom color.



# Promenade® Seating System Fiberglass Elements

Approx. Packaged Weight	Delivered Pricing	Fire Retardant add to list price
84#	\$ 1534	\$ 147
84#	1652	147
141#	2832	273
141#	2949	273
199#	3538	400
199#	3657	400
75#	\$ 1652	\$ 120
75#	1769	120
132#	2949	242
132#	3067	242
190#	3657	362
190#	3775	362
78#	\$ 1534	\$ 120
78#	1652	120
135#	2595	242
135#	2713	242
193#	3775	362
193#	3893	362

### SPECIAL SERVICES

### **Special Carton Marking**

With specially marked information

N/C

Shipping Shipped k.d. freight prepaid f.o.b. Bonduel, Wisconsin 54107 factory. Freight class #125.

## Promenade® Seating System Fiberglass Elements

				MODEL NUMB	ER		
	MODEL	Features	WxD	Basic Model	Finish	Element Color	Approx. Packaged Weight
	Half Round Fiberglass Element	Standard 19" H Fiberglass Top	11¹/ <sub>4</sub> x 22¹/₂"	PRMHBE191			22#
	<ul> <li>Available with one-piece fiberglass top only</li> <li>Mounting beam for seating attaches to</li> </ul>	Premium 19" H Fiberglass Top	11 <sup>1</sup> / <sub>4</sub> x 22 <sup>1</sup> / <sub>2</sub> "	PRMHBE191/P			22#
	straight side. Drilled at factory to fasten	Standard 25" H Fiberglass Top	11 <sup>1</sup> / <sub>4</sub> x 22 <sup>1</sup> / <sub>2</sub> "	PRMHBE251			28#
	<ul><li>beam</li><li>Seamless one-piece molded fiberglass</li></ul>	Premium 25" H Fiberglass Top	11 <sup>1</sup> / <sub>4</sub> x 22 <sup>1</sup> / <sub>2</sub> "	PRMHBE251/P			28#
	construction for strength. Straight sides						
	have 3/4" plywood embedded in fiberglass • Cement weighting or anchoring to the floor						
	are optional						
	<ul> <li>For stability element is always connected to beam</li> </ul>						
	beam						
PROM							
				A	B	•	

### **HOW TO ORDER**

Indicate the following information on order

- 1. Quantity of each item.
- 2. Model number, including options. See "How To Build a Model Number".
- 3. Any special service required.

Note: • The indicates that a choice is required.

 The absence of the indicates that no choice is required.

### **HOW TO BUILD A MODEL NUMBER**

A Select basic model

B Select finish

AF	= GIOSS FINISH
GX	= Granex Finish
MT	= Matte Finish
PT	= Polycrete Finish (Premium)
TC	= Terra Cotta Finish (Premium)

• Select element color.

Refer to color addendum at ki.com or in KI Price List or KI Fabrics & Finishes

### FINISH INFORMATION

California TB133 Fire Safety Code Fire retardant materials are used in the con-struction of the product to meet both Class 1 California TB133 and Class 2 New York Port Authority Fire Code.
Add FR to end of model number. Add upcharge.

**Anchoring** Factory applied 3/8" diameter holes on bottom of element. Add /AN to end of model number . Upcharge \$32/element

**Concrete Weighting**Factory applied concrete.
Add /CW to end of model number. Upcharge \$130/element

Custom Fiberglass Color
Custom colors are available on a special
order basis. Submit a 3 x 3" swatch for
matching. Custom color upcharge of \$232
per order. Request a quotation from KI for custom color.



# Promenade® Seating System Fiberglass Elements

Delivered Pricing	Fire Retardant add to list price
\$ 826	\$ 63
944	63
944	75
1062	75

### SPECIAL SERVICES

### **Special Carton Marking**

With specially marked information

N/C

Shipping Shipped k.d. freight prepaid f.o.b. Bonduel, Wisconsin 54107 factory. Freight class #125.

# Promenade® Seating System Beam Mounted Tables

			MODEL NUMB	ER			
	Features	WxDxH	Basic Model	Table Finish	Table Surface	Edge Color	Approx. Packaged Weight
	Full Size Perforated Steel	21 x 22 <sup>1</sup> / <sub>2</sub> x 16"	PRMSMT.BL				34#
	Full Size Plastic Laminate	21 x 22 <sup>1</sup> / <sub>2</sub> x 16"	PRMSLT				15#
HRDPT							
PMSL							
Beam Mounted Inline Full Size Tables							
<ul> <li>Tables clamp to mounting beam and</li> </ul>							
<ul><li>are secured with bolts.</li><li>Full size table may be interchanged</li></ul>							
with seat or bench							
<ul><li> Table price includes mounting beam.</li><li> Plastic laminate tables are suitable for</li></ul>							
indoor applications only.							
	Connects 2 Freestanding Units, Perforated Steel	30 x 30 x 16"	PRMSMTL.BL				90#
	Connects to 1 Freestanding Unit, Perforated Steel		PRMSMTLO.BL				90#
Ü	Connects to 1 Freestanding Unit, Laminate	30 x 30 x 16"	PRMSLTL0				66#
	Connects 2 Freestanding Units, Laminate	30 x 30 x 16"	PRMSLTL				66#
HRDPT PMSC							
Beam Mounted Corner Table							
<ul> <li>Heavy gauge steel surface welded to a</li> </ul>							
tubular steel frame.  Tables clamp to mounting beam and							
are secured with bolts.  • Joins two units at right angles.							
<ul> <li>May be attached to one unit at end.</li> </ul>							
<ul> <li>When specifying, units to be attached must be identified.</li> </ul>							
<ul> <li>Includes corner table leg and mount-</li> </ul>							
ing beam extensions.							
					•		

### **HOW TO ORDER**

Indicate the following information on order

- 1. Quantity of each item.
- 2. Model number, including options. See "How To Build a Model Number".
- 3. Any special service required.

Note: • The indicates that a choice is required.

 The absence of the indicates that no choice is required.

### **HOW TO BUILD A MODEL NUMBER**

- A Select table model.
- **B** Select metal component color. Refer to color addendum at ki.com or in KI Price List or KI Fabrics & Finishes
- Select table surface. Refer to color addendum at ki.com or in KI Price List or KI Fabrics & Finishes binder.
- Select edge color. Refer to color addendum at ki.com or in KI Price List or KI Fabrics & Finishes binder. Edge color offerings are based on edge style selections.

### OPTIONS

Outdoor Coating
For the following beam mounted table, the upcharges for outdoor coating applies: Full Size Perforated Steel Table = \$34 Perforated Steel Corner Table(connects two units) = \$82 Perforated Steel Corner Table(connects to

one unit) = \$79



# Promenade® Seating System Beam Mounted Tables

Delivered Pricing

\$ 357

236

\$ 831

795

446

817

### SPECIAL SERVICES

### **Special Carton Marking**

With specially marked information

N/C

Shipping Shipped k.d. freight prepaid f.o.b. Bonduel, Wisconsin 54107 factory. Freight class #125.

			MODEL NUMI	BER			
	MODEL	Features	Basic Model	Metal Finish	Finish	Element Color	Approx. Packaged Weight
	Freestanding Planters	16" diameter, 28" H, 0.6 cu. ft. Capacity	PRM1628APR				42#
	<ul> <li>Sturdy perforated steel exterior</li> <li>Tubular steel frame</li> </ul>	16" diameter, 36" H, 1.2 cu. ft. Capacity	PRM1636APR				55#
	<ul> <li>Liner and top are seamless one piece con-</li> </ul>	20" diameter, 28" H, 0.9 cu. ft. Capacity	PRM2028APR				52#
	struction for strength and to resist damage • Fiberglass lid available in all fiberglass fin-	20" diameter, 36" H, 1.4 cu. ft. Capacity	PRM2036APR				67#
	ishes						
DDMI							
PRML							
	Freestanding Trash Receptacle	16" diameter, 28" H, 16 gal. Capacity	PRM1628TR				47#
	<ul> <li>Sturdy perforated steel exterior</li> <li>Tubular steel frame</li> </ul>	16" diameter, 36" H, 20 gal. Capacity	PRM1636TR				60#
	<ul> <li>Liner and top are seamless one piece fiber-</li> </ul>	20" diameter, 28" H, 25 gal. Capacity	PRM2028TR				57#
	glass construction for strength and to resist damage	20" diameter, 36" H, 30 gal. Capacity	PRM2036TR				72#
	<ul> <li>Fiberglass lid available in all fiberglass fin-</li> </ul>						
DDMI	ishes						
PRML							
			•	lacksquare	•		

### **HOW TO ORDER**

Indicate the following information on order

- 1. Quantity of each item.
- 2. Model number, including options. See "How To Build a Model Number".
- 3. Any special service required.

Note: • The indicates that a choice is

 The absence of the indicates that no choice is required.

### **HOW TO BUILD A MODEL NUMBER**

- A Select basic model.
- **B** Select steel outer cylinder color. Refer to color addendum at ki.com or in KI Price List or KI Fabrics & Finishes

See addendum for indoor and outdoor powder-coated finishes.

Select finish.

_	OUIUUL	IIIIIOII.
	AF	= Gloss Finish
	GX	= Granex Finish
	MT	= Matte Finish
	PT	= Polycrete Finish (Premium)
	TC	= Terra Cotta Finish (Premium)

 Select element color. Refer to color addendum at ki.com or in KI Price List or KI Fabrics & Finishes binder.

### FINISH INFORMATION

### California TB133 Fire Safety Code

Fire retardant materials are used in the construction of the product to meet both Class 1 California TB133 and Class 2 New York Port Authority Fire Code.
Add FR to end of model number.

Add upcharge.

### OPTIONS

Outdoor Coating
For the following freestanding planters, the upcharges for outdoor coating applies:
Model PRM1628APR = \$65
Model PRM1636APR = \$70
Model PRM2028APR = \$69
Model PRM2036APR = \$73
Model PRM1628TR = \$73
Model PRM1638TR = \$77
Model PRM2028TR = \$77

Model PRM2028TR = \$75

Model PRM2036TR = \$79



# Promenade® Seating System Freestanding Planters

Delivered Pricing	Fire Retardant add to list price
\$ 1062	\$ 79
1179	89
1121	92
1298	97
\$ 1179	\$ 94
1298	103
1416	113
1475	122

### SPECIAL SERVICES

### **Special Carton Marking**

With specially marked information

N/C

Shipping Shipped k.d. freight prepaid f.o.b. Bonduel, Wisconsin 54107 factory. Freight class #125.

## Logix® System

General Information







Corner Seat, Square Seat, Square Seat Level Table, Quarter Circle Seat Level Table

### General

- Two-piece molded fiberglass construction. Available in all fiberglass finishes.
- May be weighted for added stability.

### Seating

- Upholstered seating modules available in KI fabrics, vinyls or C.O.M.
- Seat backs and arms are supported by fiberglass liners secured to the base and covered by polyurethane foam and fabric.
- Cushions are supported by plywood base covered with polyurethane foam and fabric.
- Cushions fasten with velcro.

### Seating

<b>,</b>				Quarter	Inside	Outside	45°	60°	
	Square	Narrow	Corner	Circle	Curved	Curved	Wedge	Wedge	
Overall Dimensions									
width	30"	12"	30"	30"	231/2", 293/4"	29¾", 23½"	23"	30"	
depth	30"	30"	30"	30"	30"	30"	30"	30"	
height	30"	30"	30"	30"	30"	30"	30"	30"	
seat height	17"	17"	17"	17"	17"	17"	17"	17"	



**PVC Standpipe** 



Ganging Straps included with all units to maintain spacing and alignment.



Sand Weighting

### **SPECIFICATIONS**

### Base Unit

Bases are constructed of fiberglass reinforced plastic with a nominal wall thickness of 3/16". All side walls have a 1.5° draft.

### **Recessed Bases**

All recessed bases are same color as the body and are 2-1/2" deep and 3" high.

### Dimensions

Nominal dimensions are given. If dimensions are critical, please write for exact measurements.

### Outdoor Use

Not recommended for upholstered units.

### Table Surfaces

1" thick veneer or plastic laminate covered plywood.

### Fiberglass Finishes

Gloss - Integrally colored gel coat buffed to a smooth shiny finish.

Matte - Integrally colored gel coat sanded to remove the gloss and coated with a dull finishing sealer.

Terra Cotta - Integrally colored gel coat is lightly textured to remove the gloss and coated with a dull finishing sealer.

Polycrete - Natural sand is embedded into colored gel coat then sand blasted to a smooth finish. Surface is coated with a dull finishing sealer.

Granex - Synthetic granules are embedded into layers of polyester resin to create a unique speckled appearance with exceptional durability.

### **Custom Work**

We welcome the opportunity to discuss variations of standard product design, including special sizes and details. We also welcome the challenge or quoting on your special project requirements.

### Fire Retardants

Special resins are added to the fiberglass. Fire retardant treatment meets California's

TB133 fire code requirements and the New York Port Authority requirements.

### Sand Weighting

The following products offer options for sand weighting. Sand is not provided.

Seating Capacity 200# max. Opening Under cushion





60° Wedge Inside Back, 60° Wedge Planter

- Tables
  Tables available 12" or 17" high.
  12" table has top in plastic laminate.
  17" seat level table has solid color fiberglass top.

- Heights in one through four modules 12, 22, 32 or 42" high.
  Includes fiberglass liner
  PVC standpipe available for water maintenance.

- Receptacles

   Heights in one through four modules 12, 22, 32 or 42" high.

   Covers fit securely and are easily removable to change trash

### Tables, Planters, Receptacles

		Quarter		45°	60°	
Square	Narrow	Circle	Curved	Wedge	Wedge	
30"	12"	30"	30"	23"	30"	
30"	30"	30"	30"	30"	30"	
12"	12"	12"	12"	12"	12"	
22"	22"	22"	22"	22"	22"	
32"	32"	32"	32"	32"	32"	
42"	42"	42"	42"	42"	42"	
	30" 30" 12" 22" 32"	30" 12" 30" 30" 12" 12" 22" 22" 32" 32"	Square         Narrow         Circle           30"         12"         30"           30"         30"         30"           12"         12"         12"           22"         22"         22"           32"         32"         32"	Square         Narrow         Circle         Curved           30"         12"         30"         30"           30"         30"         30"         30"           12"         12"         12"         12"           22"         22"         22"         22"           32"         32"         32"         32"	Square         Narrow         Circle         Curved         Wedge           30"         12"         30"         30"         23"           30"         30"         30"         30"         30"           12"         12"         12"         12"         12"           22"         22"         22"         22"         22"           32"         32"         32"         32"         32"	Square         Narrow         Circle         Curved         Wedge         Wedge           30"         12"         30"         30"         23"         30"           30"         30"         30"         30"         30"           12"         12"         12"         12"         12"           22"         22"         22"         22"         22"           32"         32"         32"         32"         32"

### INFORMATION

**Warranty**See Terms for general information.

**MODEL NUMBER** Approx. Basic Element Upholstery Packaged MODEL Features WxDxH Model Finish Color Color Weight SSQSSB1 Square Seat with Back

C.O.M. 2-1/2 yards

17"H Seat Standard 30 x 30 x 30" 34# Premium 30 x 30 x 30" SSQSSB1/P 34# Standard 30 x 30 x 17" SSQSS01 30# Square Backless Seat C.O.M. 2 yards 30 x 30 x 17" SSQSS01/P 30# Premium • 17"H Seat 12 x 30 x 30" 18# Standard SRTSSB1 Narrow Seat with Back • C.O.M. 2-1/2 yards Premium 12 x 30 x 30" SRTSSB1/P 18# • 17"H Seat SRTSS01 Standard 12 x 30 x 17" 16# **Narrow Backless Seat**  C.O.M. 1-1/2 yards Premium 12 x 30 x 17" SRTSS01/P 16# • 17"H Seat **LXST** 

### **HOW TO ORDER**

Indicate the following information on order form:

- 1. Quantity of each item.
- 2. Model number, including options. See "How To Build a Model Number".
- 3. Any special service required.

Note: •The indicates that a choice is required.

•The absence of the indicates that no choice is required.

### **HOW TO BUILD A MODEL NUMBER**

- A Select basic model
- B Select finish.

"	001001	TITTIOTT.
	AF	= Gloss Finish
	GX	= Granex Finish (Premium)
	MT	= Matte Finish
	PT	= Polycrete Finish
	TC	= Terra Cotta Finish

Model numbers with '/P' use GX=Granex Finish only

- Select element color. Refer to color addendum at ki.com or in KI Price List or KI Fabrics & Finishes binder.
- Select upholstery grade/color Refer to Upholstery Fabric cards in the KI Fabrics & Finishes binder Refer to Upholstery Fabric cards in the KI Fabrics & Finishes binder

### FINISH INFORMATION

### California TB133 Fire Safety Code

Fire retardant materials are used in the construction of the product to meet both Class 1 California TB133 and Class 2 New York Port Authority Fire Code. Add FR to end of model number.

Add upcharge.

Sand Weighting

A body closure and plug are factory applied in base of product to contain sand. Prebagged sand is recommended. Sand is not Add /SW to end of model number. Upcharge \$88 list/unit

C.O.M. Upholstery

The yardage shown above is based on 54" wide nondirectional fabric for orders of 10 seats or less. For testing and larger orders, see "ordering C.O.M., C.O.V. and C.O.L. section"

Custom Fiberglass Color

Custom colors are available on a special

order basis. Submit a 3 x 3" swatch for matching. Custom color upcharge of \$232 per order. Request a quotation from KI for custom color.



Delivered Pricing Fabric Grade 1 & C.O.M.	Delivered Pricing Fabric Grade 2	Delivered Pricing Fabric Grade 3	Delivered Pricing Vinyl Group 2	Delivered Pricing Pallas Fabric Group P1	Delivered Pricing Pallas Fabric Group P2	Delivered Pricing Pallas Fabric Group P3	Delivered Pricing Pallas Fabric Group P4	Fire Retardant add to list price
\$ 1413	\$ 1493	\$ 1517	\$ 1413	\$ 1509	\$ 1572	\$ 1637	\$ 1701	\$ 132
1694	1775	1798	1694	1789	1854	1919	1983	132
\$ 1142	\$ 1207	\$ 1225	\$ 1142	\$ 1220	\$ 1271	\$ 1322	\$ 1375	\$ 106
1369	1433	1451	1369	1446	1497	1549	1600	106
\$ 1152	\$ 1215	\$ 1233	\$ 1152	\$ 1228	\$ 1279	\$ 1330	\$ 1381	\$ 108
1381	1445	1463	1381	1458	1510	1560	1612	108
\$ 898	\$ 945	\$ 959	\$ 898	\$ 955	\$ 993	\$ 1030	\$ 1071	\$ 84
1077	1126	1139	1077	1135	1172	1212	1251	84

### SPECIAL SERVICES

### **Special Carton Marking**

With specially marked information

Shipping Shipped assembled freight prepaid f.o.b. Bonduel, Wisconsin 54107 factory. Freight class #150.

				MODEL NUM	BER			
	MODEL	Features	WxDxH	Basic Model	Finish	Element Color	Upholstery Color	Approx. Packaged Weight
	12° Curved Seat with Outside Back	Standard	30 x 30 x 30"	SCRSSB01				34#
	<ul> <li>C.O.M. 2-1/2 yards</li> <li>23-1/2" (front) x 30" (back)</li> </ul>	Premium	30 x 30 x 30"	SCRSSB01/P				34#
	<ul><li>23-1/2" (front) x 30" (back)</li><li>17"H Seat</li></ul>							
LVOT								
LXST	40° Curred Cost with Incide Book	Standard	30 x 30 x 30"	SCRSSBI1				34#
	12° Curved Seat with Inside Back • C.O.M. 2-1/2 yards		30 x 30 x 30"	SCRSSBI1/P				34#
	<ul><li>30" (front) x 23-1/2" (back)</li><li>17"H Seat</li></ul>	1 1011110111	00 N 00 N 00	00110051171				<b>3</b>
LXST								
	12° Curved Backless Seat	Standard	30 x 30 x 17"	SCRSS01				30#
	<ul><li>C.O.M. 1-1/2 yards</li><li>23-1/2" (front) x 30"W (back)</li></ul>	Premium	30 x 30 x 17"	SCRSS01/P				30#
LXST								
	Corner Seat with Back	Standard	30 x 30 x 30"	SSQSSA1				40#
	<ul> <li>C.O.M. 3-1/2 yards</li> </ul>		30 x 30 x 30"	SSQSSA1/P				40#
	• 17"H Seat							
LVOT								
LXST								
	Quarter Circle Seat with Inside Back • C.O.M. 2-1/2 yards	Standard	30 x 30 x 30"	SQRSSB1				32#
	• 17"H Seat	Premium	30 x 30 x 30"	SQRSSB1/P				32#
LXST								
								•
				A	B	•	•	

### **HOW TO ORDER**

Indicate the following information on order

- 1. Quantity of each item.
- 2. Model number, including options. See "How To Build a Model Number".
- 3. Any special service required.

Note: •The indicates that a choice is required.

 The absence of the indicates that no choice is required.

### **HOW TO BUILD A MODEL NUMBER**

A Select basic model.

B Select finish.

= Gloss Finish GX = Granex Finish (Premium) = Matte Finish MT = Polycrete Finish TC = Terra Cotta Finish

Model numbers with '/P' use GX=Granex Finish only

• Select element color. Refer to color addendum at ki.com or in KI Price List or KI Fabrics & Finishes binder.

Select upholstery grade/color. Refer to Upholstery Fabric cards in the KI Fabrics & Finishes binder Refer to Upholstery Fabric cards in the KI Fabrics & Finishes binder

### FINISH INFORMATION

California TB133 Fire Safety Code Fire retardant materials are used in the con-struction of the product to meet both Class 1 California TB133 and Class 2 New York Port Authority Fire Code.
Add FR to end of model number.

Add upcharge.

**Sand Weighting**A body closure and plug are factory applied in base of product to contain sand. Prebagged sand is recommended. Sand is not Add /SW to end of model number.

Upcharge \$88 list/unit

C.O.M. Upholstery

The yardage shown above is based on 54" wide nondirectional fabric for orders of 10 seats or less. For testing and larger orders, see "ordering C.O.M., C.O.V. and C.O.L. section".

**Custom Fiberglass Color** 

Custom colors are available on a special

order basis. Submit a 3 x 3" swatch for matching. Custom color upcharge of \$232 per order. Request a quotation from KI for custom color.



Delivered Pricing Fabric Grade 1 & C.O.M.	Delivered Pricing Fabric Grade 2	Delivered Pricing Fabric Grade 3	Delivered Pricing Vinyl Group 2	Delivered Pricing Pallas Fabric Group P1	Delivered Pricing Pallas Fabric Group P2	Delivered Pricing Pallas Fabric Group P3	Delivered Pricing Pallas Fabric Group P4	Fire Retardant add to list price
\$ 1413	\$ 1493	\$ 1517	\$ 1413	\$ 1509	\$ 1572	\$ 1637	\$ 1701	\$ 132
1694	1775	1798	1694	1789	1854	1919	1983	132
\$ 1413	\$ 1493	\$ 1517	\$ 1413	\$ 1509	\$ 1572	\$ 1637	\$ 1701	\$ 132
1694	1775	1798	1694	1789	1854	1919	1983	132
\$ 1142	\$ 1207	\$ 1225	\$ 1142	\$ 1220	\$ 1271	\$ 1322	\$ 1375	\$ 106
1369	1433	1451	1369	1446	1497	1549	1600	106
<b>4.1000</b>	A 4700	A 4770	Φ 4000	A 4750	A 4040	A 4040	Φ.0000	A 450
\$ 1623 1950	\$ 1736 2063	\$ 1770 2095	\$ 1623 1950	\$ 1759 2085	\$ 1848 2175	\$ 1940 2262	\$ 2028 2353	\$ 152 152
1950	2003	2095	1950	2000	2175	2202	2303	102
\$ 1123	\$ 1204	\$ 1227	\$ 1123	\$ 1238	\$ 1302	\$ 1367	\$ 1430	\$ 104
1348	1428	1451	1348	1463	1526	1591	1656	104

### SPECIAL SERVICES

### **Special Carton Marking**

With specially marked information

N/C

Shipping Shipped assembled freight prepaid f.o.b. Bonduel, Wisconsin 54107 factory. Freight class #150.

				MODEL NUM	BER			
	MODEL	Features	WxDxH	Basic Model	Finish	Element Color	Upholstery Color	Approx. Packaged Weight
	Quarter Circle Backless Seat	Standard	30 x 30 x 17"	SQRSS01				30#
	• C.O.M. 2-1/2 yards	Premium	30 x 30 x 17"	SQRSS01/P				30#
ST								
	45° Curved Wedge Seat with Outside		23 x 30 x 30"	SWGSSB01				18#
	<b>Back</b> • C.O.M. 2-1/2 vards	Premium	23 x 30 x 30"	SWGSSB01/P				18#
	<ul><li>C.O.M. 2-1/2 yards</li><li>17"H Seat</li></ul>							
10.7								
ST		0	00 00 00"	01110000011				10.5
	45° Curved Wedge Seat with Inside Back		23 x 30 x 30"	SWGSSBI1				16#
	<ul> <li>C.O.M. 2 yards</li> </ul>	Premium	23 x 30 x 30"	SWGSSBI1/P				16#
	• 17"H Seat							
ST								
01	45° Curved Wedge Packless Sast	Standard	23 x 30 x 17"	SWGSS01				15#
	45° Curved Wedge Backless Seat  • C.O.M. 2 yards		23 x 30 x 17"	SWGSS01/P				15#
				2.70000.//				
ST								
				A	B	•	•	

### **HOW TO ORDER**

Indicate the following information on order

- 1. Quantity of each item.
- 2. Model number, including options. See "How To Build a Model Number".
- 3. Any special service required.

Note: •The indicates that a choice is required.

 The absence of the indicates that no choice is required.

### **HOW TO BUILD A MODEL NUMBER**

- A Select basic model.
- B Select finish.

= Gloss Finish
= Granex Finish (Premium)
= Matte Finish
= Polycrete Finish
= Terra Cotta Finish

Model numbers with '/P' use GX=Granex Finish only

- Select element color. Refer to color addendum at ki.com or in KI Price List or KI Fabrics & Finishes binder.
- Select upholstery grade/color. Refer to Upholstery Fabric cards in the KI Fabrics & Finishes binder Refer to Upholstery Fabric cards in the KI Fabrics & Finishes binder

### FINISH INFORMATION

California TB133 Fire Safety Code Fire retardant materials are used in the con-struction of the product to meet both Class 1 California TB133 and Class 2 New York Port Authority Fire Code.
Add FR to end of model number. Add upcharge.

**Sand Weighting**A body closure and plug are factory applied in base of product to contain sand. Prebagged sand is recommended. Sand is not Add /SW to end of model number. Upcharge \$88 list/unit

C.O.M. Upholstery

The yardage shown above is based on 54" wide nondirectional fabric for orders of 10 seats or less. For testing and larger orders, see "ordering C.O.M., C.O.V. and C.O.L. section".

**Custom Fiberglass Color** 

Custom colors are available on a special

order basis. Submit a 3 x 3" swatch for matching. Custom color upcharge of \$232 per order. Request a quotation from KI for custom color.



Delivered Pricing Fabric Grade 1 & C.O.M.	Delivered Pricing Fabric Grade 2	Delivered Pricing Fabric Grade 3	Delivered Pricing Vinyl Group 2	Delivered Pricing Pallas Fabric Group P1	Delivered Pricing Pallas Fabric Group P2	Delivered Pricing Pallas Fabric Group P3	Delivered Pricing Pallas Fabric Group P4	Fire Retardant add to list	price
\$ 1142	\$ 1207	\$ 1225	\$ 1142	\$ 1220	\$ 1271	\$ 1322	\$ 1375	\$ 106	
1369	1433	1451	1369	1446	1497	1549	1600	106	
\$ 959	\$ 1023	\$ 1042	\$ 959	\$ 1038	\$ 1088	\$ 1138	\$ 1190	\$ 91	
1150	1214	1232	1150	1227	1278	1329	1380	91	
	± 1000	+ 1010	+ 0.50	+ 1000	± 1000	± 4400			
\$ 959	\$ 1023	\$ 1042	\$ 959	\$ 1038	\$ 1088	\$ 1138	\$ 1190	\$ 91	
1150	1214	1232	1150	1227	1278	1329	1380	91	
ф 770	ф 000	Ф 026	ф 770	Ф 040	Ф 000	Φ 050	Ф 1001	\$ 72	
\$ 770 924	\$ 823 974	\$ 836 988	\$ 770 924	\$ 848 999	\$ 900	\$ 950 1101	\$ 1001 1154	\$ 72 72	
324	9/4	900	924	ਬਬਬ	1051	1101	1104	12	

### SPECIAL SERVICES

### **Special Carton Marking**

With specially marked information

Shipping Shipped assembled freight prepaid f.o.b. Bonduel, Wisconsin 54107 factory. Freight class #150.

## Logix® System Table Units

				MODEL NU	MBER			
	MODEL	Features	WxDxH	Basic Model	Finish	Element Color	Top Finish Color	Approx. Packaged Weight
	Square Table	Laminate Top - Standard	30 x 30 x 12"	SSQTLT1				33#
		Laminate Top - Premium	30 x 30 x 12"	SSQTLT1/P				33#
(ТВ								
		Laminate Top - Standard	10 v 20 v 10"	SRTTLT1				30#
The state of the s	Narrow Table	Laminate Top - Premium		SRTTLT1/P				30#
		Lammate top - Fremum	12 X 30 X 12	Shiilii/r				30#
(ТВ								
\ID								
S STELLEY	Quarter Circle Table	Laminiate Top - Standard	30 x 30 x 12"	SQRTLT1				31#
	2	Laminate Top - Premium	30 x 30 x 12"	SQRTLT1/P				31#
(TB								
	12° Curved Table • 23-1/2"W (fr) x 30"W (bk)	Laminate Top - Standard		SCRTLT1				33#
	- 23 1/2 W (II) X 30 W (DK)	Laminate Top - Premium	30 X 30 X 12	SCRTLT1/P				33#
(TB								
	45° Curved Wedge Table	Laminate Top - Standard	23 x 30 x 12"	SWGTLT1				16#
		Laminate Top - Premium		SWGTLT1/P				16#
(TB								
				A	B	•	•	

### **HOW TO ORDER**

Indicate the following information on order

- 1. Quantity of each item.
- Model number, including options. See
   "How To Build a Model Number".
- 3. Any special service required.

Note: • The indicates that a choice is required.

 The absence of the indicates that no choice is required.

### **HOW TO BUILD A MODEL NUMBER**

- A Select basic model.
- **B** Select finish

AF	= Gloss Finish					
<b>GX</b> = Granex Finish (Premium)						
MT	= Matte Finish					
PT	= Polycrete Finish					
TC	= Terra Cotta Finish					

Model numbers with '/P' use GX=Granex Finish only

- Select base finish and color. Refer to color addendum at ki.com or in KI Price List or KI Fabrics & Finishes binder.
- Select top surface color. Refer to color addendum at ki.com or in KI Price List or KI Fabrics & Finishes binder.

### FINISH INFORMATION

California TB133 Fire Safety Code Fire retardant materials are used in the con-struction of the product to meet both Class 1 California TB133 and Class 2 New York Port Authority Fire Code.
Add FR to end of model number. Add upcharge.

### **Custom Fiberglass Color**

Custom colors are available on a special order basis. Submit a 3 x 3" swatch for matching. Custom color upcharge of \$232 per order. Request a quotation from KI for custom color.



# Logix® System Table Units

Delivered Pricing	Fire Retardant add to list price
\$ 1225	\$ 116
1470	116
\$ 1027	\$ 96
1231	96
A 4074	A 400
\$ 1071 1285	\$ 100 100
1200	100
\$ 1225	\$ 116
1470	116
\$ 835	\$ 78
1000	78

### SPECIAL SERVICES

### **Special Carton Marking**

With specially marked information

N/C

Shipping Shipped assembled freight prepaid f.o.b. Bonduel, Wisconsin 54107 factory. Freight class #150.

## Logix® System Seat Level Table Units

					DED		
				MODEL NUM	BER		
	MODEL	Features	WxDxH	Basic Model	Finish	Element Color	Approx. Packaged Weight
	Square Table	Fiberglass Top - Standard	30 x 30 x 17"	SSQTSLT1			34#
	•	Fiberglass Top - Premium	30 x 30 x 17"	SSQTSLT1/P			34#
LVTD							
LXTB							
	Narrow Table	Fiberglass Top - Standard		SRTTSLT1			31#
		Fiberglass Top - Premium	12 x 30 x 17"	SRTTSLT1/P			31#
LXTB							
	Quarter Circle Table	Fiberglass Top - Standard	30 x 30 x 17"	SQRTSLT1			32#
		Fiberglass Top - Premium	30 x 30 x 17"	SQRTSLT1/P			32#
LXTB							
	12° Curved Table	Fiberglass Top - Standard	30 v 30 v 17"	SCRTSLT1			34#
	12 Gurveu labie	Fiberglass Top - Premium		SCRTSLT1/P			34#
		r iborgiaco rop	00 X 00 X 11	OUTTOLITY			0.11
LXTB							
	45° Curved Wedge Table	Fiberglass Top - Standard	23 x 30 x 17"	SWGTSLT1			25#
	· ·	Fiberglass Top - Premium	23 x 30 x 17"	SWGTSLT1/P			25#
LVTD							
LXTB							
				A	B	•	
				•	•	•	

### **HOW TO ORDER**

Indicate the following information on order

- Quantity of each item.
   Model number, including options. See
   "How To Build a Model Number".
- 3. Any special service required.

Note: • The indicates that a choice is required.

 The absence of the indicates that no choice is required.

### **HOW TO BUILD A MODEL NUMBER**

A Select basic model.

B Select finish.

F =	Gloss Finish
X =	Granex Finish (Premium)
IT =	: Matte Finish
	Polycrete Finish
C =	: Terra Cotta Finish
	X = IT = T =

Model numbers with '/P' use GX=Granex Finish only

• Select element color. Refer to color addendum at ki.com or in KI Price List or KI Fabrics & Finishes binder.

### FINISH INFORMATION

California TB133 Fire Safety Code
Fire retardant materials are used in the construction of the product to meet both Class 1
California TB133 and Class 2 New York Port
Authority Fire Code.
Add FR to end of model number. Add upcharge.

### **Custom Fiberglass Color**

Custom colors are available on a special order basis. Submit a 3 x 3" swatch for matching. Custom color upcharge of \$232 per order. Request a quotation from KI for custom color.



	Fire
	Retardant
Delivered Pricing	add to list price
\$ 1369	\$ 128
1652	128
\$ 1108	\$ 102
1336	102
\$ 1192	\$ 112
1431	112
\$ 1369	\$ 128
1652	128
\$ 921	\$ 88
1112	88

## SPECIAL SERVICES

## **Special Carton Marking**

With specially marked information

Shipping Shipped assembled freight prepaid f.o.b. Bonduel, Wisconsin 54107 factory. Freight class #150.

# Logix® System

						R	
	MODEL	Features	W x D x H	Basic Model	Finish	Element Color	
	Square Planter	One unit high, Standard, 2.0 cu. ft. Capacity	30 x 30 x 12"	SSQP1			
	<ul> <li>Net opening is 18-1/2 x 18-1/2"</li> </ul>	One unit high, Premium, 2.0 cu. ft. Capacity	30 x 30 x 12"	SSQP1/P			
		Two unit high, Standard, 4.3 cu. ft. Capacity	30 x 30 x 22"	SSQP2			
		Two unit high, Premium, 4.3 cu. ft. Capacity	30 x 30 x 22"	SSQP2/P			
PL		Three unit high, Standard, 6.8 cu. ft. Capacity	30 x 30 x 32"	SSQP3			
		Three unit high, Premium, 6.8 cu. ft. Capacity	30 x 30 x 32"	SSQP3/P			
		Four unit high, Standard, 9.2 cu. ft. Capacity	30 x 30 x 42"	SSQP4			
		Four unit high, Premium, 9.2 cu. ft. Capacity	30 x 30 x 42"	SSQP4/P			
	Narrow Planter	One unit high, Standard, 2.0 cu. ft. Capacity	12 x 30 x 12"	SRTP1			
	• Net opening is 22-1/2 x 4-1/2"	One unit high, Premium, 2.0 cu. ft. Capacity	12 x 30 x 12"	SRTP1/P			
		Two unit high, Standard, 2.3 cu. ft. Capacity	12 x 30 x 22"	SRTP2			
		Two unit high, Premium, 2.3 cu. ft. Capacity	12 x 30 x 22"	SRTP2/P			
L		Three unit high, Standard, 3.4 cu. ft. Capacity	12 x 30 x 32"	SRTP3			
		Three unit high, Premium, 3.4 cu. ft. Capacity	12 x 30 x 32"	SRTP3/P			
		Four unit high, Standard, 4.5 cu. ft. Capacity	12 x 30 x 42"	SRTP4			
		Four unit high, Premium, 4.5 cu. ft. Capacity	12 x 30 x 42"	SRTP4/P			
	Quarter Circle Planter	One unit high, Standard, 1.0 cu. ft. Capacity	30 x 30 x 12"	SQRP1			
	<ul> <li>Net opening is 25-1/2 x 17"</li> </ul>	One unit high, Premium, 1.0 cu. ft. Capacity	30 x 30 x 12"	SQRP1/P			
		Two unit high, Standard, 2.2 cu. ft. Capacity	30 x 30 x 22"	SQRP2			
		Two unit high, Premium, 2.2 cu. ft. Capacity	30 x 30 x 22"	SQRP2/P			
L		Three unit high, Standard, 3.4 cu. ft. Capacity	30 x 30 x 32"	SQRP3			
		Three unit high, Premium, 3.4 cu. ft. Capacity	30 x 30 x 32"	SQRP3/P			
		Four unit high, Standard, 4.6 cu. ft. Capacity	30 x 30 x 42"	SQRP4			
		Four unit high, Premium, 4.6 cu. ft. Capacity	30 x 30 x 42"	SQRP4/P			

#### **HOW TO ORDER**

Indicate the following information on order form:

- 1. Quantity of each item.
- Model number, including options. See
   "How To Build a Model Number".
- 3. Any special service required.

Note: • The indicates that a choice is required.

 The absence of the indicates that no choice is required.

#### **HOW TO BUILD A MODEL NUMBER**

A Select basic model.

**B** Select finish

= Gloss Finish GX = Granex Finish (Premium) = Matte Finish MT = Polycrete Finish = Terra Cotta Finish TC Model numbers with '/P' use GX=Granex

• Select element color.

Finish only

Refer to color addendum at ki.com or in KI Price List or KI Fabrics & Finishes binder.

#### FINISH INFORMATION

California TB133 Fire Safety Code
Fire retardant materials are used in the construction of the product to meet both Class 1
California TB133 and Class 2 New York Port
Authority Fire Code Authority Fire Code.
Add FR to end of model number. Add upcharge.

#### Stand Pipe

Two-inch diameter PVC pipe permanently attached to the inside of the container for extracting excess water. Add /ST to end of model number Upcharge \$45 list/unit

#### **Custom Fiberglass Color**

Custom colors are available on a special order basis. Submit a 3 x 3" swatch for matching. Custom color upcharge of \$232 per order. Request a quotation from KI for custom color.



# Logix® System Planters

Approx. Packaged Weight	Delivered Pricing	Fire Retardant add to list price
28#	\$ 1142	\$ 106
28#	1369	106
48#	1796	167
48#	2154	167
71#	2437	227
71#	2922	227
96#	3076	286
96#	3691	286
18#	\$ 975	\$ 92
18#	1170	92
31#	1462	136
31#	1754	136
44#	1924	179
44#	2307	179
57#	2398	223
57#	2877	223
26#	\$ 1142	\$ 106
26#	1369	106
46#	1796	167
46#	2154	167
69#	2437	227
69#	2922	227
94#	3076	286
94#	3691	286

## SPECIAL SERVICES

## **Special Carton Marking**

With specially marked information

N/C

Shipping Shipped assembled freight prepaid f.o.b. Bonduel, Wisconsin 54107 factory. Freight class #150.

# Logix® System

				MODEL N			
	MODEL	Features	WxDxH	Basic Model	Finish	Element Color	
	12° Curved Planter	One unit high, Standard, 1.7 cu. ft. Capacity	30 x 30 x 12"	SCRP1			
	<ul> <li>Net opening is 18 x 15"</li> </ul>	One unit high, Premium, 1.7 cu. ft. Capacity	30 x 30 x 12"	SCRP1/P			
		Two unit high, Standard, 3.4 cu. ft. Capacity	30 x 30 x 22"	SCRP2			
		Two unit high, Premium, 3.4 cu. ft. Capacity	30 x 30 x 22"	SCRP2/P			
LXPL		Three unit high, Standard, 5.3 cu. ft. Capacity	30 x 30 x 32"	SCRP3			
		Three unit high, Premium, 5.3 cu. ft. Capacity	30 x 30 x 32"	SCRP3/P			
		Four unit high, Standard, 7.3 cu. ft. Capacity	30 x 30 x 42"	SCRP4			
		Four unit high, Premium, 7.3 cu. ft. Capacity	30 x 30 x 42"	SCRP4/P			
	45° Curved Wedge Planter	One unit high, Standard, 0.4 cu. ft. Capacity	23 x 30 x 12"	SWGP1			
	<ul> <li>Net opening is 15 x 12"</li> </ul>	One unit high, Premium, 0.4 cu. ft. Capacity	23 x 30 x 12"	SWGP1/P			
		Two unit high, Standard, 0.8 cu. ft. Capacity	23 x 30 x 22"	SWGP2			
		Two unit high, Premium, 0.8 cu. ft. Capacity	23 x 30 x 22"	SWGP2/P			
LXPL		Three unit high, Standard, 1.3 cu. ft. Capacity	23 x 30 x 32"	SWGP3			
		Three unit high, Premium, 1.3 cu. ft. Capacity	23 x 30 x 32"	SWGP3/P			
		Four unit high, Standard, 1.8 cu. ft. Capacity	23 x 30 x 42"	SWGP4			
		Four unit high, Premium, 1.8 cu. ft. Capacity	23 x 30 x 42"	SWGP4/P			
				A	lacksquare	•	

#### **HOW TO ORDER**

Indicate the following information on order form:

- 1. Quantity of each item.
- Model number, including options. See
   "How To Build a Model Number".
- 3. Any special service required.

Note: • The indicates that a choice is required.

 The absence of the indicates that no choice is required.

#### **HOW TO BUILD A MODEL NUMBER**

A Select basic model.

**B** Select finish

= Gloss Finish GX = Granex Finish (Premium) = Matte Finish MT PT = Polycrete Finish TC = Terra Cotta Finish

• Select element color.

Refer to color addendum at ki.com or in KI Price List or KI Fabrics & Finishes binder.

#### FINISH INFORMATION

California TB133 Fire Safety Code Fire retardant materials are used in the con-struction of the product to meet both Class 1 California TB133 and Class 2 New York Port Authority Fire Code.
Add FR to end of model number. Add upcharge.

**Stand Pipe** Two-inch diameter PVC pipe permanently attached to the inside of the container for extracting excess water.
Add /ST to end of model number Upcharge \$45 list/unit

**Custom Fiberglass Color** 

Custom colors are available on a special order basis. Submit a 3 x 3" swatch for matching. Custom color upcharge of \$232 per order. Request a quotation from KI for custom color.



# Logix® System Planters

Appro Packa Weigh	ged	Fire Retardant add to list price
28#	\$ 1142	\$ 106
28#	1369	106
48#	1796	167
48#	2154	167
71#	2437	227
71#	2922	227
96#	3076	286
96#	3691	286
13#	\$ 975	\$ 92
13#	1170	92
24#	1462	136
24#	1754	136
35#	1924	179
35#	2307	179
47#	2398	223
47#	2877	223

## SPECIAL SERVICES

## **Special Carton Marking**

With specially marked information

N/C

Shipping Shipped assembled freight prepaid f.o.b. Bonduel, Wisconsin 54107 factory. Freight class #150.

## Logix® System Trash Receptacles

			MODEL NUMBER				
	MODEL	Features	WxDxH	Basic Model	Finish	Element Color	Approx. Packaged Weight
	Square Trash Receptacle	One unit high, Standard	30 x 30 x 12"	SSQR1			28#
		One unit high, Premium	30 x 30 x 12"	SSQR1/P			28#
		Two unit high, Standard	30 x 30 x 22"	SSQR2			48#
		Two unit high, Premium	30 x 30 x 22"	SSQR2/P			48#
RT		Three unit high, Standard	30 x 30 x 32"	SSQR3			71#
		Three unit high, Premium	30 x 30 x 32"	SSQR3/P			71#
		Four unit high, Standard	30 x 30 x 42"	SSQR4			96#
		Four unit high, Premium	30 x 30 x 42"	SSQR4/P			96#
	Narrow Trash Receptacle	One unit high, Standard	12 x 30 x 12"	SRTR1			18#
	·	One unit high, Premium	12 x 30 x 12"	SRTR1/P			18#
		Two unit high, Standard	12 x 30 x 22"	SRTR2			31#
		Two unit high, Premium	12 x 30 x 22"	SRTR2/P			31#
RT		Three unit high, Standard	12 x 30 x 32"	SRTR3			44#
		Three unit high, Premium	12 x 30 x 32"	SRTR3/P			44#
		Four unit high, Standard	12 x 30 x 42"	SRTR4			57#
		Four unit high, Premium	12 x 30 x 42"	SRTR4/P			57#
	Quarter Circle Trash Receptacle	One unit high, Standard	30 x 30 x 12"	SQRR1			26#
	·	One unit high, Premium	30 x 30 x 12"	SQRR1/P			26#
		Two unit high, Standard	30 x 30 x 22"	SQRR2			46#
		Two unit high, Premium	30 x 30 x 22"	SQRR2/P			46#
RT		Three unit high, Standard	30 x 30 x 32"	SQRR3			69#
		Three unit high, Premium	30 x 30 x 32"	SQRR3/P			69#
		Four unit high, Standard	30 x 30 x 42"	SQRR4			94#
		Four unit high, Premium	30 x 30 x 42"	SQRR4/P			94#

#### **HOW TO ORDER**

Indicate the following information on order

- 1. Quantity of each item.
- Model number, including options. See
   "How To Build a Model Number".
- 3. Any special service required.

Note: • The indicates that a choice is required.

 The absence of the indicates that no choice is required.

#### **HOW TO BUILD A MODEL NUMBER**

A Select basic model.

B Select finish.

Finish only

= Gloss Finish = Granex Finish (Premium) = Matte Finish GX MT = Polycrete Finish = Terra Cotta Finish TC Model numbers with '/P' use GX=Granex

Select element color. Refer to color addendum at ki.com or in KI Price List or KI Fabrics & Finishes binder.

#### FINISH INFORMATION

California TB133 Fire Safety Code
Fire retardant materials are used in the construction of the product to meet both Class 1
California TB133 and Class 2 New York Port
Authority Fire Code.
Add FR to end of model number. Add upcharge.

## **Custom Fiberglass Color**

Custom colors are available on a special order basis. Submit a 3 x 3" swatch for matching. Custom color upcharge of \$232 per order. Request a quotation from KI for custom color.



	Fire
	Retardant
Delivered Pricing	add to list price
\$ 1142	\$ 106
1369	106
1796	167
2154	167
2437	227
2922	227
3076	286
3691	286
\$ 975	\$ 92
1170	92
1462	136
1754	136
1924	179
2307	179
2398	223
2877	223
\$ 1142	\$ 106
1369	106
1796	167
2154	167
2437	227
2922	227
3076	286
3691	286

## SPECIAL SERVICES

## **Special Carton Marking**

With specially marked information

Shipping Shipped assembled freight prepaid f.o.b. Bonduel, Wisconsin 54107 factory. Freight class #150.

## Logix® System Trash Receptacles

				MODEL N	UMBER		
	MODEL	Features	WxDxH	Basic Model	Finish	Element Color	Approx. Packaged Weight
	12° Curved Trash Receptacle	One unit high, Standard	30 x 30 x 12"	SCRR1			28#
	•	One unit high, Premium	30 x 30 x 12"	SCRR1/P			28#
		Two unit high, Standard	30 x 30 x 22"	SCRR2			48#
		Two unit high, Premium	30 x 30 x 22"	SCRR2/P			48#
RT		Three unit high, Standard	30 x 30 x 32"	SCRR3			71#
		Three unit high, Premium	30 x 30 x 32"	SCRR3/P			71#
		Four unit high, Standard	30 x 30 x 42"	SCRR4			96#
		Four unit high, Premium	30 x 30 x 42"	SCRR4/P			96#
	45° Curved Wedge Trash Receptacle	One unit high, Standard	23 x 30 x 12"	SWGR1			13#
		One unit high, Premium	23 x 30 x 12"	SWGR1/P			13#
		Two unit high, Standard	23 x 30 x 22"	SWGR2			24#
		Two unit high, Premium	23 x 30 x 22"	SWGR2/P			24#
(RT		Three unit high, Standard	23 x 30 x 32"	SWGR3			35#
		Three unit high, Premium	23 x 30 x 32"	SWGR3/P			35#
		Four unit high, Standard	23 x 30 x 42"	SWGR4			47#
		Four unit high, Premium	23 x 30 x 42"	SWGR4/P			47#

#### **HOW TO ORDER**

Indicate the following information on order

- Quantity of each item.
   Model number, including options. See
   "How To Build a Model Number".
- 3. Any special service required.

Note: • The indicates that a choice is required.

 The absence of the indicates that no choice is required.

## **HOW TO BUILD A MODEL NUMBER**

A Select basic model.

B Select finish.

Finish only

_	00.000	
	AF	= Gloss Finish
	GX	= Granex Finish (Premium)
	MT	= Matte Finish
	PT	= Polycrete Finish
	TC	= Terra Cotta Finish
	Model n	umbers with '/P' use GX=Granex

Select element color. Refer to color addendum at ki.com or in KI Price List or KI Fabrics & Finishes binder.

#### FINISH INFORMATION

California TB133 Fire Safety Code
Fire retardant materials are used in the construction of the product to meet both Class 1
California TB133 and Class 2 New York Port
Authority Fire Code.
Add FR to end of model number. Add upcharge.

#### **Custom Fiberglass Color**

Custom colors are available on a special order basis. Submit a 3 x 3" swatch for matching. Custom color upcharge of \$232 per order. Request a quotation from KI for custom color.



Delivered Pricing	Fire Retardant add to list price
\$ 1142	\$ 103
1369	103
1796	167
2154	167
2437	227
2922	227
3076	286
3691	286
\$ 975	\$ 92
1170	92
1462	136
1754	136
1924	179
2307	179
2398	223
2877	223

## SPECIAL SERVICES

## **Special Carton Marking**

With specially marked information

Shipping Shipped assembled freight prepaid f.o.b. Bonduel, Wisconsin 54107 factory. Freight class #150.

## Fiberglass Elements

General Information



Rectangular Seating and Tables



Drum Table - (DT1818)

#### Features

Features		
Available in all finishes below	•	•
Custom colors are optional.	•	•
Unupholstered elements function as tables	•	
Ideal for indoor or outdoor use.	•	•

#### **SPECIFICATIONS**

#### **Recessed Bases**

All recessed bases are black fiberglass. Inset is 3" high, 3" deep.

#### Construction

Lightweight one-piece molded constructon utilizing fiberglass and thermo setting resin.

#### Dimensions

Nominal dimensions are given. If dimensions are critical, please write for exact measurements

#### Upholsterv

Not recommended for outdoor use.

#### Fiberglass Finishes

Gloss - Integrally colored gel coat buffed to a smooth shiny finish.

Matte - Integrally colored gel coat sanded to remove the gloss and coated with a dull finishing sealer.

Terra Cotta - Integrally colored gel coat is lightly textured to remove the gloss and coat-

ed with a dull finishing sealer.

Polycrete - Natural sand is embedded into colored gel coat then sand blasted to a smooth finish. Surface is coated with a dull finishing sealer.

Granex - Synthetic granules are embedded into layers of polyester resin to create a unique speckled appearance with exceptional durability.

#### INFORMATION

#### C.O.M. Fabric Testing Requirements

Not all materials are suitable for upholstering this product. A 12" x 12" sample must be submitted and approved prior to acceptance of an order. If the fabric is directional in pattern or weave, the direction must be indicated on the submitted sample, and additional yardage may be requested.

Test samples must be sent to:

ΚI

Attn: C.O.M. Specialist 1330 Bellevue Street Green Bay, WI 54302

## Custom Work

We welcome the opportunity to discuss variations of standard product design, including special sizes and details. We also welcome the challenge or quoting on your special project requirements.

#### Maintenance

Fiberglass should be cleaned as required with a soft damp cloth, using any mild detergent cleaner or spray cleaner.

#### **Fire Retardants**

Fire retardant resins are added to the fiberglass. Fire retardant treatment (FR) meets California's TB133 fire code requirements and the New York Port Authority requirements.

#### Sand Weighting

A sand weighting option may be specified for additional stability. Most designs are available with a body closure panel and plug, making it possible to weight the hollow cavity with sand. Sand is not provided.



# Fiberglass Elements General Information

INFORMATION

**Warranty**See Terms for general information.

## Fiberglass Elements Rectangular/Drum Shapes

				MODEL NUMBE	R			
	MODEL	Features	WxDxH	Basic Model	Finish	Element Color	Upholstery Color	
	Rectangular Seats and Tables	Standard, Element only	48 x 24 x 16"	BBR2448				
	• C.O.M. 1-1/2 yards	Premium, Element only	48 x 24 x 16"	BBR2448/P				
		Standard, Upholstered seat	48 x 24 x 16"	BBR2448UPH				
BBEL BBELU		Premium, Upholstered seat	48 x 24 x 16"	BBR2448UPH/P				
BBELU								
	Rectangular Seats and Tables	Standard, Element Only	72 x 24 x 16"	BBR2472				
	• C.O.M. 2 yards	Premium, Element Only	72 x 24 x 16"	BBR2472/P				
		Standard, Upholstered seat	72 x 24 x 16"	BBR2472UPH				
BBEL BBELU		Premium, Upholstered seat	72 x 24 x 16"	BBR2472UPH/P				
DDLLU								
	Drum Table	Standard	18 dia x 18" H	DT1818				
	<ul> <li>Can also be used as a seat</li> </ul>	Premium	18 dia x 18" H	DT1818/P				
BBEL		Standard	18 dia x 20" H	DT1820				
		Premium	18 dia x 20" H	DT1820/P				
		Standard	18 dia x 22" H	DT1822				
		Premium	18 dia x 22" H	DT1822/P				
		Standard	18 dia x 24" H	DT1824				
		Premium	18 dia x 24" H	DT1824/P				
				A	lacksquare	•		

#### **HOW TO ORDER**

Indicate the following information on order

- 1. Quantity of each item.
- 2. Model number, including options. See "How To Build a Model Number".
- 3. Any special service required.

Note: •The indicates that a choice is required.

 The absence of the indicates that no choice is required.

## **HOW TO BUILD A MODEL NUMBER**

- A Select basic model.
- B Select finish.

AF	= Gloss Finish
GX	= Granex Finish (Premium)
MT	= Matte Finish
PT	= Polycrete Finish
TC	= Terra Cotta Finish

Model numbers with '/P' use GX=Granex Finish only

- Select element color. Refer to color addendum at ki.com or in KI Price List or KI Fabrics & Finishes binder.
- Select upholstery grade/color. Refer to Upholstery Fabric cards in the KI Fabrics & Finishes binder Refer to Upholstery Fabric cards in the KI Fabrics & Finishes binder

#### FINISH INFORMATION

California TB133 Fire Safety Code Fire retardant materials are used in the con-struction of the product to meet both Class 1 California TB133 and Class 2 New York Port Authority Fire Code.
Add FR to end of model number. Add upcharge.

**C.O.M. Upholstery** The yardage shown above is based on 54" wide nondirectional fabric for orders of 10 seats or less. For testing and larger orders, see "ordering C.O.M., C.O.V. and C.O.L. section".

**Custom Fiberglass Color** 

Custom colors are available on a special order basis. Submit a 3 x 3" swatch for matching. Custom color upcharge of \$232 per order. Request a quotation from KI for custom color.

Sand Weighting
A body closure and plug are factory applied in base of product to contain sand. Sand is

not included. Add /SW to end of model number. Upcharge \$88 list/unit



# Fiberglass Elements Rectangular/Drum Shapes

Approx. Packaged Weight	Delivered Pricing Unupholstered	Delivered Pricing Fabric Grade 1 & C.O.M.	Delivered Pricing Fabric Grade 2	Delivered Pricing Fabric Grade 3	Delivered Pricing Vinyl Group 2	Delivered Pricing Pallas Fabric Group P1	Delivered Pricing Pallas Fabric Group P2	Delivered Pricing Pallas Fabric Group P3	Delivered Pricing Pallas Fabric Group P4	Fire Retardant add to list price
70#	\$ 1087									\$ 101
70#	1304									101
76#	N/A	1569	1624	1641	1569	1623	1665	1710	1755	138
76#	N/A	1785	1840	1857	1785	1839	1884	1926	1972	138
91#	\$ 1409									\$ 132
91#	1692									132
99#	N/A	2002	2074	2094	2002	2074	2132	2190	2248	138
99#	N/A	2284	2357	2377	2284	2357	2414	2473	2531	177
24#	\$ 569									\$ 53
24#	683									53
25#	596									56
25#	712									56
25#	630									60
25#	753									60
26#	657									62

## SPECIAL SERVICES

## **Special Carton Marking**

With specially marked information

Shipping
Shipped assembled freight prepaid f.o.b.
Bonduel, Wisconsin 54107 factory. Freight class #150.

## Benches

#### General Information



FGB Bench - FGB616

#### Features

r catures	
Available in all fiberglass finishes.	•
Custom colors are optional.	•
Ideal for indoor or outdoor use	•

#### **SPECIFICATIONS**

#### Dimensions

Nominal dimensions are given. If dimensions are critical, please write for exact measurements.

#### Construction

Legs and seats are separate molded fiberglass sections, bonded together with fiberglass.

#### Fiberglass Finishes

Gloss - Integrally colored gel coat buffed to a smooth shiny finish.

Matte - Integrally colored gel coat sanded to remove the gloss and coated with a dull finishing sealer.

Terra Cotta - Integrally colored gel coat is lightly textured to remove the gloss and coated with a dull finishing sealer.

Polycrete - Natural sand is embedded into colored gel coat then sand blasted to a smooth finish. Surface is coated with a dull finishing sealer.

Granex - Synthetic granules are embedded

into layers of polyester resin to create a unique speckled appearance with exceptional durability.

## INFORMATION

#### **Custom Work**

We welcome the opportunity to discuss variations of standard product design, including special sizes and details. We also welcome the challenge or quoting on your special project requirements.

## Maintenance

Fiberglass should be cleaned as required with a soft damp cloth, using any mild detergent cleaner or spray cleaner.

#### Fire Retardants

Fire retardant resins are added to the fiberglass. Fire retardant treatment (FR) meets California's TB133 fire code requirements and the New York Port Authority requirements.

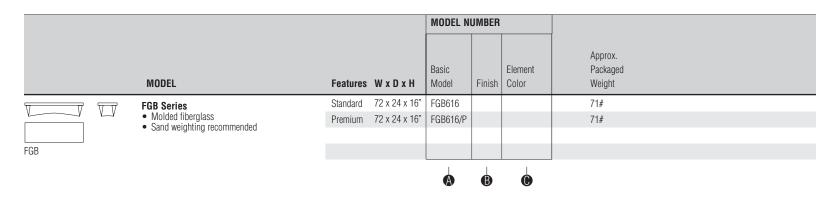


Benches General Information

INFORMATION

**Warranty**See Terms for general information.

## Benches



#### **HOW TO ORDER**

Indicate the following information on order

- 1. Quantity of each item.
- Model number, including options. See
   "How To Build a Model Number".
- 3. Any special service required.

Note: • The indicates that a choice is required.

 The absence of the indicates that no choice is required.

#### **HOW TO BUILD A MODEL NUMBER**

A Select basic model.

B Select finish.

Finish only

AF	= Gloss Finish
GX	= Granex Finish (Premium)
MT	= Matte Finish
PT	= Polycrete Finish
TC	= Terra Cotta Finish
Model	numbers with '/P' use GX=Granex

• Select element color. Refer to color addendum at ki.com or in

KI Price List or KI Fabrics & Finishes binder.

#### FINISH INFORMATION

California TB133 Fire Safety Code
Fire retardant materials are used in the construction of the product to meet both Class 1
California TB133 and Class 2 New York Port
Authority Fire Code.
Add FR to end of model number. Add upcharge.

**Sand Weighting**A body closure and plug are factory applied in base of product to contain sand. Sand is Add /SW to end of model number. Upcharge \$88 list/unit



## Benches

	Fire
	Retardant add to list price
Delivered Pricing	add to list price
\$ 1323	\$ 121
1588	121

## SPECIAL SERVICES

## **Special Carton Marking**

With specially marked information

Shipping Shipped assembled freight prepaid f.o.b. Bonduel, Wisconsin 54107 factory. Freight class #150.

## **Planters**

#### General Information





Avenue® Planters - TAS, TASU, TASL Series

Galleria® Planters - GP Series

## Features

. 04.11.00		
One-piece molded fiberglass		•
Drainage holes option	•	•
Indoor/outdoor use	•	•
Finishes		
Gloss	•	•
Matte	•	•
Terra-Cotta	•	•
Polycrete	•	•
Granex	•	•



**PVC** Standpipe



Siphon Pump

#### **SPECIFICATIONS**

#### Dimensions

Nominal dimensions are given. If dimensions are critical, please write for exact measurements

#### Freeze Protection

If planters are used outdoors and are subject to freezing temperatures, drainage holes should be specified.

#### **Custom Work**

We welcome the opportunity to discuss variations of standard product design, including special sizes and details. We also welcome the challenge or quoting on your special project requirements

## Fiberglass Finishes

Gloss - Integrally colored gel coat buffed to a smooth shiny finish.

Matte - Integrally colored gel coat sanded to remove the gloss and coated with a dull finishing sealer.

Terra Cotta - Integrally colored gel coat is lightly textured to remove the gloss and coated with a dull finishing sealer.

Polycrete - Natural sand is embedded into colored gel coat then sand blasted to a smooth finish. Surface is coated with a dull finishing sealer.

Granex - Synthetic granules are embedded into layers of polyester resin to create a unique speckled appearance with exceptional durability.

#### Maintenance

Fiberglass should be cleaned as required with a soft damp cloth, using any mild detergent cleaner or spray cleaner.

#### Fire Retardants

Fire retardant treatment (FR) meets California's TB133 fire code requirements and the New York Port Authority requirements.

#### Drainage Holes

Factory applied 3/8" diameter holes in bottom of product.

#### **Growing Container**

As supplied from the factory, planters may be used as growing containers or pots. Without modifications, planters are watertight, providing a well for excess water.

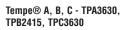
#### Drainage for Indoor Planter Use

For withdrawing excess water after waterings, a 2" o.d. (a 1-1/2" i.d.) PVC standpipe will be fiberglassed into the inside of the planter when specified. It rests on top of the base and extends 1-1/2" above the inside lip. To withdraw excess water after waterings a siphon hand pump is available. It is supplied with 2' of ½" hose and 3'6 of ¼" hose. Weight is one pound. Water is withdrawn from the planter by placing a hose in the standpipe.



## Planters General Information







Tucson® - TTS

•	•
•	•
•	•
•	•
•	•
•	•
•	•
•	•
	•

#### INFORMATION

**Warranty**See Terms for general information.

## **Planters**

				MODEL NUM			
	MODEL	Features	WxDxH	Basic Model	Finish	Element Color	
	Round Planters with Base	Standard, 2.0 cu. ft. Cap., 15" Dia. Net Opening	24 dia x 18" H	TAS2418B			
	<ul> <li>Seamless molded fiberglass</li> <li>Pedestal base is permanently bonded to</li> </ul>	Premium, 2.0 cu. ft. Cap., 15" Dia. Net Opening	24 dia x 18" H	TAS2418B/P			
	container	Standard, 6.0 cu. ft. Cap., 20-3/4" Dia. Net Open	34 dia x 29" H	TAS3429B			
	Coordinating receptacles and sand urns available	Premium, 6.0 cu. ft. Cap., 20-3/4" Dia. Net Open	34 dia x 29" H	TAS3429B/P			
AFPL	available	Standard, 16.0 cu. ft. Cap., 35" Dia. Net Opening	48 dia x 30" H	TAS4830B			
		Premium, 16.0 cu. ft. Cap., 35" Dia. Net Opening	48 dia x 30" H	TAS4830B/P			
	Rectangular Planters without Base	Standard, 20.0 cu. ft. Cap, 30-1/4" x 12" Net Open	42 x 24 x 36"	TAS422436			
	Seamless one-piece molded fiberglass     search until property and light unintil	Premium, 20.0 cu. ft. Cap, 30-1/4" x 12" Net Open	42 x 24 x 36"	TAS422436/P			
	construction for strength and light weight.  Coordinating receptacles and sand urns						
	available						
AFPL							
				A	B	•	

#### **HOW TO ORDER**

Indicate the following information on order

- 1. Quantity of each item.
- Model number, including options. See
   "How To Build a Model Number".
- 3. Any special service required.

Note: • The indicates that a choice is required.

 The absence of the indicates that no choice is required.

## **HOW TO BUILD A MODEL NUMBER**

A Select basic model.

B Select finish.

= Gloss Finish GX = Granex Finish (Premium) = Matte Finish MT = Polycrete Finish = Terra Cotta Finish TC

Model numbers with '/P' use GX=Granex Finish only

• Select element color. Refer to color addendum at ki.com or in KI Price List or KI Fabrics & Finishes binder.

#### FINISH INFORMATION

California TB133 Fire Safety Code
Fire retardant materials are used in the construction of the product to meet both Class 1
California TB133 and Class 2 New York Port
Authority Fire Code Authority Fire Code.
Add FR to end of model number. Add upcharge.

**Drainage Holes**Factory applied 3/8" diameter holes in the bottom of product available at no extra charge.
Add /DR to end of model number. No upcharge

#### Stand Pipe

Two-inch diameter PVC pipe permanently attached to the inside of the container for extracting excess water.

Add /ST to end of model number Upcharge \$45 list/unit

## **Custom Fiberglass Color**

Custom colors are available on a special order basis. Submit a 3 x 3" swatch for

matching. Custom color upcharge of \$232 per order. Request a quotation from KI for custom color.



# Planters Avenue®

Approx. Packaged Weight	Delivered Pricing	Fire Retardant add to list price
28#	\$ 1306	\$ 122
28#	1567	122
49#	1763	164
49#	2115	164
69#	2398	223
69#	2876	223
65#	\$ 1551	\$ 145
65#	1862	145

## SPECIAL SERVICES

## **Special Carton Marking**

With specially marked information

Shipping Shipped assembled freight prepaid f.o.b. Bonduel, Wisconsin 54107 factory. Freight class #150.

## **Planters**

				MODEL N	UMBER		
	MODEL	Features	DIA x H	Basic Model	Finish	Element Color	
	Galleria® Series Planters	Standard, 2.0 cu. ft. Cap., 12" dia. Net Opening	18 x 18"	GP1818			
	<ul> <li>Seamless one-piece molded fiberglass</li> </ul>	Premium, 2.0 cu. ft. Cap., 12" dia. Net Opening	18 x 18"	GP1818/P			
AFPL	construction for strength and light weight  Saucers are intended to retain water when	Standard, 2.5 cu. ft. Cap., 12" dia. Net Opening	18 x 24"	GP1824			
	drainage holes are specified	Premium, 2.5 cu. ft. Cap., 12" dia. Net Opening	18 x 24"	GP1824/P			
	<ul> <li>Coordinating receptacles and sand urns available</li> </ul>	Standard, 3.5 cu. ft. Cap., 14" dia. Net Opening	24 x 18"	GP2418			
		Premium, 3.5 cu. ft. Cap., 14" dia. Net Opening	24 x 18"	GP2418/P			
		Standard, 5.0 cu. ft. Cap., 20" dia. Net Opening	30 x 18"	GP3018			
		Premium, 5.0 cu. ft. Cap., 20" dia. Net Opening	30 x 18"	GP3018/P			
		Standard, 6.5 cu. ft. Cap., 20" dia. Net Opening	30 x 24"	GP3024			
		Premium, 6.5 cu. ft. Cap., 20" dia. Net Opening	30 x 24"	GP3024/P			
		Standard, 7.0 cu. ft. Cap., 27" dia. Net Opening	36 x 18"	GP3618			
		Premium, 7.0 cu. ft. Cap., 27" dia. Net Opening	36 x 18"	GP3618/P			
		Standard, 10.0 cu. ft. Cap., 27" dia. Net Opening	36 x 30"	GP3630			
		Premium, 10.0 cu. ft. Cap., 27" dia. Net Opening	36 x 30"	GP3630/P			
		Standard, 14.0 cu. ft. Cap., 38" dia. Net Opening	48 x 30"	GP4830			
		Premium, 14.0 cu. ft. Cap., 38" dia. Net Opening	48 x 30"	GP4830/P			
	Galleria® Series Saucers	Standard, Fits up to 30" dia. planters	15 x 1 <sup>1</sup> / <sub>2</sub> "	GS1515			
		Premium, Fits up to 30" dia. planters	15 x 1 <sup>1</sup> / <sub>2</sub> "	GS1515/P			
		Standard, Fits up to 48" dia. planters	27 x 1 <sup>1</sup> / <sub>2</sub> "	GS2715			
		Premium, Fits up to 48" dia. planters	27 x 1 <sup>1</sup> / <sub>2</sub> "	GS2715/P			
		Standard, Fits up to 60" dia. planters	33 x 2"	GS3320			
		Premium, Fits up to 60" dia. planters	33 x 2"	GS3320/P			

#### **HOW TO ORDER**

Indicate the following information on order

- 1. Quantity of each item.
- Model number, including options. See
   "How To Build a Model Number".
- 3. Any special service required.

Note: • The indicates that a choice is required.

 The absence of the indicates that no choice is required.

## **HOW TO BUILD A MODEL NUMBER**

A Select basic model.

B Select finish.

= Gloss Finish GX = Granex Finish (Premium) = Matte Finish MT = Polycrete Finish = Terra Cotta Finish TC Model numbers with '/P' use GX=Granex

Finish only

• Select element color. Refer to color addendum at ki.com or in KI Price List or KI Fabrics & Finishes binder.

#### FINISH INFORMATION

California TB133 Fire Safety Code
Fire retardant materials are used in the construction of the product to meet both Class 1
California TB133 and Class 2 New York Port
Authority Fire Code.
Add FR to end of model number.

Add upcharge.

**Drainage Holes**Factory applied 3/8" diameter holes in the bottom of product available at no extra charge.
Add /DR to end of model number. No upcharge

**Siphon Pump** Model number #13.0501. Add upcharge \$81 list

Stand Pipe
Two-inch diameter PVC pipe permanently
attached to the inside of the container for
extracting excess water.
Add /ST to end of model number
Upcharge \$45 list/unit

**Custom Fiberglass Color** Custom colors are available on a special order basis. Submit a 3 x 3" swatch for matching. Custom color upcharge of \$232 per order. Request a quotation from KI for custom color.



# Planters Galleria®

Approx. Packaged Weight	Delivered Pricing	Fire Retardant add to list price
26#	\$ 417	\$ 41
26#	499	41
27#	439	42
27#	525	42
29#	480	45
29#	576	45
32#	706	66
32#	846	66
32#	805	76
32#	966	76
34#	888	83
34#	1066	83
37#	1270	119
37#	1523	119
75#	1523	141
75#	1828	141
6#	\$ 190	\$ 18
6#	229	18
10#	210	20
10#	251	20
13#	250	24
13#	300	24

## SPECIAL SERVICES

## **Special Carton Marking**

With specially marked information

Shipping Shipped assembled freight prepaid f.o.b. Bonduel, Wisconsin 54107 factory. Freight class #150.

## **Planters**

				MODEL NU	MBER		
	MODEL	Features	DIA x H	Basic Model	Finish	Element Color	
	Tempe® "A" Planters	Standard, 1.5 cu. ft. Cap., 12" dia. Net Opening	18 x 13"	TPA1813			
AFPL	<ul> <li>Seamless one-piece molded fiberglass construction for strength and light weight</li> </ul>	Premium, 1.5 cu. ft. Cap., 12" dia. Net Opening	18 x 13"	TPA1813/P			
	<ul> <li>Coordinating receptacles and sand urns</li> </ul>	Standard, 5.5 cu. ft. Cap., 14" dia. Net Opening	24 x 24"	TPA2424			
	available	Premium, 5.5 cu. ft. Cap., 14" dia. Net Opening	24 x 24"	TPA2424/P			
		Standard, 4.5 cu. ft. Cap., 24" dia. Net Opening	30 x 18"	TPA3018			
		Premium, 4.5 cu. ft. Cap., 24" dia. Net Opening	30 x 18"	TPA3018/P			
		Standard, 7.3 cu. ft. Cap., 24" dia. Net Opening	30 x 24"	TPA3024			
		Premium, 7.3 cu. ft. Cap., 24" dia. Net Opening	30 x 24"	TPA3024/P			
		Standard, 6.5 cu. ft. Cap., 28" dia. Net Opening	36 x 18"	TPA3618			
		Premium, 6.5 cu. ft. Cap., 28" dia. Net Opening	36 x 18"	TPA3618/P			
		Standard, 11.5 cu. ft. Cap., 28" dia. Net Opening	36 x 30"	TPA3630			
		Premium, 11.5 cu. ft. Cap., 28" dia. Net Opening	36 x 30"	TPA3630/P			
		Standard, 12.0 cu. ft. Cap., 37" dia. Net Opening	48 x 18"	TPA4818			
		Premium, 12.0 cu. ft. Cap., 37" dia. Net Opening	48 x 18"	TPA4818/P			
	Tempe® "B" Planters	Standard, 1.5 cu. ft. Cap., 15-1/4" dia. Net Open	20 x 16 <sup>1</sup> / <sub>2</sub> "	TPB2016			
	<ul> <li>Seamless one-piece molded fiberglass construction for strength and light weight</li> </ul>	Premium, 1.5 cu. ft. Cap., 15-1/4" dia. Net Open	20 x 16 <sup>1</sup> / <sub>2</sub> "	TPB2016/P			
	Coordinating receptacles and sand urns	Standard, 2.0 cu. ft. Cap., 20" dia. Net Opening	24 x 15"	TPB2415			
AFPL	available	Premium, 2.0 cu. ft. Cap., 20" dia. Net Opening	24 x 15"	TPB2415/P			
		Standard, 3.5 cu. ft. Cap., 25" dia. Net Opening	30 x 18"	TPB3018			
		Premium, 3.5 cu. ft. Cap., 25" dia. Net Opening	30 x 18"	TPB3018/P			
		Standard, 4.5 cu. ft. Cap., 30" dia. Net Opening	36 x 14"	TPB3614			
		Premium, 4.5 cu. ft. Cap., 30" dia. Net Opening	36 x 14"	TPB3614/P			
		Standard, 8.0 cu. ft. Cap., 30" dia. Net Opening	36 x 24"	TPB3624			
		Premium, 8.0 cu. ft. Cap., 30" dia. Net Opening	36 x 24"	TPB3624/P			
		Standard, 10.0 cu. ft. Cap., 30" dia. Net Opening	36 x 30"	TPB3630			
		Premium, 10.0 cu. ft. Cap., 30" dia. Net Opening	36 x 30"	TPB3630/P			
				A	B	•	

#### **HOW TO ORDER**

Indicate the following information on order

- 1. Quantity of each item.
- Model number, including options. See
   "How To Build a Model Number".
- 3. Any special service required.

Note: • The indicates that a choice is required.

 The absence of the indicates that no choice is required.

## **HOW TO BUILD A MODEL NUMBER**

A Select basic model.

B Select finish.

= Gloss Finish = Granex Finish (Premium) = Matte Finish GX MT = Polycrete Finish = Terra Cotta Finish TC Model numbers with '/P' use GX=Granex

• Select element color.

Finish only

Refer to color addendum at ki.com or in KI Price List or KI Fabrics & Finishes binder.

#### FINISH INFORMATION

California TB133 Fire Safety Code
Fire retardant materials are used in the construction of the product to meet both Class 1
California TB133 and Class 2 New York Port
Authority Fire Code.
Add FR to end of model number. Add upcharge.

**Drainage Holes**Factory applied 3/8" diameter holes in the bottom of product available at no extra charge.
Add /DR to end of model number. No upcharge

**Stand Pipe**Two-inch diameter PVC pipe permanently attached to the inside of the container for extracting excess water.

Add /ST to end of model number Upcharge \$45 list/unit

**Custom Fiberglass Color** 

Custom colors are available on a special order basis. Submit a 3 x 3" swatch for

matching. Custom color upcharge of \$232 per order. Request a quotation from KI for custom color.



14#       \$ 593       \$ 56         14#       711       56         22#       734       69         22#       881       69         22#       881       69         22#       818       77         27#       983       77         34#       932       88         34#       1117       88         40#       1340       126         40#       1508       126         36#       1312       122         36#       1574       122         12#       869       \$ 65         12#       829       \$ 65         14#       795       62         22#       734       69         22#       861       69         32#       736       62         22#       861       69         32#       76       82         32#       1052       82         36#       1129       104         36#       1355       104         36#       1340       126         36#       1340       126	Approx. Packaged Weight	Delivered Pricing	Fire Retardant add to list price
22#       734       69         22#       734       69         22#       734       69         22#       881       69         27#       818       77         27#       983       77         34#       932       88         34#       1117       88         40#       1340       126         40#       1608       126         36#       1574       122         36#       1574       122         12#       809       65         12#       829       65         14#       665       62         14#       795       62         22#       734       69         22#       881       69         32#       876       82         32#       1052       82         36#       1129       104         36#       1355       104         35#       1340       126	14#	\$ 593	\$ 56
22#         881         69           22#         734         69           22#         881         69           27#         818         77           27#         983         77           34#         932         88           40#         1340         126           40#         1608         126           40#         1608         126           36#         1312         122           36#         1574         122           12#         \$ 692         \$ 65           12#         \$ 692         \$ 65           14#         795         62           22#         734         69           22#         881         69           22#         881         69           32#         676         82           32#         1052         82           36#         1129         104           36#         1355         104           35#         1340         126	14#	711	56
22#       734       69         22#       881       69         27#       818       77         27#       983       77         34#       932       88         40#       1140       126         40#       1608       126         40#       1608       122         36#       1312       122         12#       809       \$65         12#       829       65         14#       665       62         14#       795       62         22#       734       69         32#       876       82         32#       876       82         32#       1052       82         32#       1052       82         36#       1129       104         36#       1129       104         36#       1355       104         35#       1340       126	22#	734	69
22#       881       69         27#       818       77         27#       983       77         34#       932       88         34#       1117       88         40#       1340       126         40#       1608       126         36#       1312       122         12#       \$ 692       \$ 65         12#       \$ 829       65         14#       665       62         14#       795       62         22#       734       69         22#       881       69         32#       1052       82         32#       1052       82         36#       1129       104         36#       1355       104         35#       1340       126	22#	881	69
27#       818       77         27#       983       77         34#       932       88         34#       1117       88         40#       1340       126         40#       1608       126         36#       1312       122         36#       1574       122         12#       869       65         14#       665       62         14#       795       62         22#       734       69         22#       881       69         32#       876       82         32#       1052       82         36#       1129       104         36#       1355       104         35#       1340       126	22#	734	69
27#         983         77           34#         932         88           40#         1117         88           40#         1340         126           40#         1608         126           36#         1312         122           12#         \$69         \$65           12#         \$29         65           14#         665         62           22#         734         69           22#         881         69           32#         876         69           32#         876         82           32#         1052         82           36#         1129         104           36#         1355         104           35#         1340         126	22#	881	69
34#       932       88         34#       1117       88         40#       1340       126         40#       1608       126         36#       1312       122         36#       1574       122         12#       \$62       \$65         12#       829       65         14#       665       62         24#       795       62         22#       734       69         22#       881       69         32#       86       92         32#       1052       82         36#       1129       104         36#       1355       104         35#       1340       126	27#	818	77
34#       1117       88         40#       1340       126         40#       1608       126         36#       1312       122         12#       \$69       \$65         12#       829       65         14#       665       62         14#       795       62         22#       734       69         22#       881       69         32#       876       82         32#       1052       82         36#       1129       104         36#       1355       104         35#       1340       126	27#	983	77
40#       1340       126         40#       1608       126         36#       1312       122         12#       662       \$65         12#       829       65         14#       665       62         22#       734       69         22#       881       69         32#       866       82         32#       1052       82         36#       1129       104         36#       1355       104         35#       1340       126	34#	932	88
40#       1608       126         36#       1312       122         36#       1574       122         12#       \$ 692       \$ 65         12#       \$ 829       65         14#       665       62         14#       795       62         22#       734       69         22#       881       69         32#       876       82         32#       1052       82         36#       1129       104         35#       1355       104         35#       1340       126	34#	1117	88
36#       1312         36#       1574         12#       \$ 692         12#       829         65       65         14#       665         14#       795         62       62         22#       734         69       69         32#       881         32#       876         32#       1052         36#       1129         36#       1355         104         35#       1340	40#	1340	126
36#       1574         12#       \$ 692         12#       829         14#       665         14#       795         22#       734         69         22#       881         32#       876         32#       1052         36#       1129         36#       1355         136#       1340	40#	1608	126
12#       \$ 692         12#       \$ 829         14#       665         14#       795         22#       734         69         22#       881         32#       876         32#       1052         36#       1129         104         35#       1355         136       126	36#	1312	122
12#       829       65         14#       665       62         14#       795       62         22#       734       69         22#       881       69         32#       876       82         32#       1052       82         36#       1129       104         36#       1355       104         35#       1340       126	36#	1574	122
14#       665       62         14#       795       62         22#       734       69         22#       881       69         32#       876       82         32#       1052       82         36#       1129       104         36#       1355       104         35#       1340       126	12#	\$ 692	\$ 65
14#       795       62         22#       734       69         22#       881       69         32#       876       82         32#       1052       82         36#       1129       104         36#       1355       104         35#       1340       126	12#	829	65
22#       734       69         22#       881       69         32#       876       82         32#       1052       82         36#       1129       104         36#       1355       104         35#       1340       126	14#	665	62
22#       881       69         32#       876       82         32#       1052       82         36#       1129       104         36#       1355       104         35#       1340       126	14#	795	62
32#       876       82         32#       1052       82         36#       1129       104         36#       1355       104         35#       1340       126	22#	734	69
32#       1052       82         36#       1129       104         36#       1355       104         35#       1340       126	22#	881	69
36#       1129       104         36#       1355       104         35#       1340       126	32#	876	82
36#     1355       35#     1340       126	32#	1052	82
35# 1340 126	36#	1129	104
	36#	1355	104
35# 1608 126	35#	1340	126
	35#	1608	126

## SPECIAL SERVICES

## **Special Carton Marking**

With specially marked information

Shipping Shipped assembled freight prepaid f.o.b. Bonduel, Wisconsin 54107 factory. Freight class #150.

## **Planters**

				MODEL NUMBER			
				Basic		Element	
	MODEL	Features	DIA x H	Model	Finish	Color	
	Tempe® "C" Planters	Standard, 2.5 cu. ft. Cap., 17" dia. Net Opening	24 x 18"	TPC2418			
	<ul> <li>Seamless one-piece molded fiberglass construction for strength and light weight</li> </ul>	Premium, 2.5 cu. ft. Cap., 17" dia. Net Opening	24 x 18"	TPC2418/P			
	Coordinating receptacles and sand urns	Standard, 3.5 cu. ft. Cap., 25" dia. Net Opening	30 x 18"	TPC3018			
PL	available	Premium, 3.5 cu. ft. Cap., 25" dia. Net Opening	30 x 18"	TPC3018/P			
		Standard, 9.0 cu. ft. Cap., 30" dia. Net Opening	36 x 24"	TPC3624			
		Premium, 9.0 cu. ft. Cap., 30" dia. Net Opening	36 x 24"	TPC3624/P			
		Standard, 12.0 cu. ft. Cap., 30" dia. Net Opening	36 x 30"	TPC3630			
		Premium, 12.0 cu. ft. Cap., 30" dia. Net Opening	36 x 30"	TPC3630/P			
		Standard, 18.0 cu. ft. Cap., 40" dia. Net Opening	48 x 30"	TPC4830			
		Premium, 18.0 cu. ft. Cap., 40" dia. Net Opening	48 x 30"	TPC4830/P			
					·		
				A	₿	<b>O</b>	

#### **HOW TO ORDER**

Indicate the following information on order

- 1. Quantity of each item.
- Model number, including options. See
   "How To Build a Model Number".
- 3. Any special service required.

Note: • The indicates that a choice is required.

 The absence of the indicates that no choice is required.

## **HOW TO BUILD A MODEL NUMBER**

A Select basic model.

B Select finish.

= Gloss Finish GX = Granex Finish (Premium) = Matte Finish MT = Polycrete Finish = Terra Cotta Finish TC Model numbers with '/P' use GX=Granex

Finish only

• Select element color. Refer to color addendum at ki.com or in KI Price List or KI Fabrics & Finishes binder.

#### FINISH INFORMATION

California TB133 Fire Safety Code
Fire retardant materials are used in the construction of the product to meet both Class 1
California TB133 and Class 2 New York Port
Authority Fire Code Authority Fire Code.
Add FR to end of model number. Add upcharge.

**Drainage Holes**Factory applied 3/8" diameter holes in the bottom of product available at no extra charge.
Add /DR to end of model number. No upcharge

**Stand Pipe**Two-inch diameter PVC pipe permanently attached to the inside of the container for extracting excess water.

Add /ST to end of model number Upcharge \$45 list/unit

**Custom Fiberglass Color** 

Custom colors are available on a special order basis. Submit a 3 x 3" swatch for

matching. Custom color upcharge of \$232 per order. Request a quotation from KI for custom color.



Approx. Packaged Weight	Delivered Pricing	rdant to list price
22#	\$ 790	\$ 75
22#	950	75
22#	918	85
22#	1100	85
34#	1355	127
34#	1625	127
35#	1608	151
35#	1930	151
67#	1551	145
67#	1862	145

## SPECIAL SERVICES

## **Special Carton Marking**

With specially marked information

Shipping Shipped assembled freight prepaid f.o.b. Bonduel, Wisconsin 54107 factory. Freight class #150.

## **Planters**

				MODEL NU	JMBER		
	MODEL	Features	DIA x H	Basic Model	Finish	Element Color	
	Tucson®	Standard, 3.0 cu. ft. Cap., 16" dia. Net Opening	24 x 18"	TTS2418			
	<ul> <li>Seamless one-piece molded fiberglass construction for strength and light weight</li> </ul>	Premium, 3.0 cu. ft. Cap., 16" dia. Net Opening	24 x 18"	TTS2418/P			
AFPL	<ul> <li>Coordinating receptacles and sand urns</li> </ul>	Standard, 4.0 cu. ft. Cap., 22" dia. Net Opening	30 x 18"	TTS3018			
7412	available .	Premium, 4.0 cu. ft. Cap., 22" dia. Net Opening	30 x 18"	TTS3018/P			
		Standard, 5.0 cu. ft. Cap., 22" dia. Net Opening	30 x 24"	TTS3024			
		Premium, 5.0 cu. ft. Cap., 22" dia. Net Opening	30 x 24"	TTS3024/P			
		Standard, 6.5 cu. ft. Cap., 28" dia. Net Opening	36 x 18"	TTS3618			
		Premium, 6.5 cu. ft. Cap., 28" dia. Net Opening	36 x 18"	TTS3618/P			
		Standard, 9.0 cu. ft. Cap., 28" dia. Net Opening	36 x 24"	TTS3624			
		Premium, 9.0 cu. ft. Cap., 28" dia. Net Opening	36 x 24"	TTS3624/P			
	Premium, 5.0 cu. ft. Cap., 22" dia. Net Opening       30 x 24"       TTS3024/         Standard, 6.5 cu. ft. Cap., 28" dia. Net Opening       36 x 18"       TTS3618         Premium, 6.5 cu. ft. Cap., 28" dia. Net Opening       36 x 18"       TTS3618/         Standard, 9.0 cu. ft. Cap., 28" dia. Net Opening       36 x 24"       TTS3624/         Premium, 9.0 cu. ft. Cap., 28" dia. Net Opening       36 x 24"       TTS3624/         Standard, 10.0 cu. ft. Cap., 40" dia. Net Opening       48 x 18"       TTS4818/         Premium, 10.0 cu. ft. Cap., 40" dia. Net Opening       48 x 18"       TTS4818/         Standard, 19.0 cu. ft. Cap., 40" dia. Net Opening       48 x 30"       TTS4830	TTS4818					
		Premium, 10.0 cu. ft. Cap., 40" dia. Net Opening	48 x 18"	TTS4818/P			
		Standard, 19.0 cu. ft. Cap., 40" dia. Net Opening	48 x 30"	TTS4830			
		Premium, 19.0 cu. ft. Cap., 40" dia. Net Opening	48 x 30"	TTS4830/P			
		Standard, 40.0 cu. ft. Cap., 52" dia. Net Opening	60 x 40"	TTS6040			
		Premium, 40.0 cu. ft. Cap., 52" dia. Net Opening	60 x 40"	TTS6040/P			
				A	B	•	

#### **HOW TO ORDER**

Indicate the following information on order

- 1. Quantity of each item.
- Model number, including options. See
   "How To Build a Model Number".
- 3. Any special service required.

Note: • The indicates that a choice is required.

 The absence of the indicates that no choice is required.

#### **HOW TO BUILD A MODEL NUMBER**

A Select basic model.

B Select finish.

= Gloss Finish = Granex Finish (Premium) = Matte Finish GX MT = Polycrete Finish = Terra Cotta Finish TC Model numbers with '/P' use GX=Granex

• Select element color.

Finish only

Refer to color addendum at ki.com or in KI Price List or KI Fabrics & Finishes binder.

#### FINISH INFORMATION

California TB133 Fire Safety Code
Fire retardant materials are used in the construction of the product to meet both Class 1
California TB133 and Class 2 New York Port
Authority Fire Code.
Add FR to end of model number. Add upcharge.

**Drainage Holes**Factory applied 3/8" diameter holes in the bottom of product available at no extra charge.
Add /DR to end of model number. No upcharge

**Stand Pipe**Two-inch diameter PVC pipe permanently attached to the inside of the container for extracting excess water.

Add /ST to end of model number Upcharge \$45 list/unit

**Custom Fiberglass Color** 

Custom colors are available on a special order basis. Submit a 3 x 3" swatch for

matching. Custom color upcharge of \$232 per order. Request a quotation from KI for custom color.



Approx. Packaged Weight	Delivered Pricing	Fire Retardant add to list price
20#	\$ 790	\$ 75
20#	950	75
22#	918	85
22#	1100	85
30#	1001	94
30#	1203	94
31#	1114	103
31#	1338	103
34#	1355	127
34#	1625	127
38#	1409	132
38#	1692	132
67#	1551	145
67#	1862	145
70#	2610	243
70#	3131	243

## SPECIAL SERVICES

## **Special Carton Marking**

With specially marked information

Shipping Shipped assembled freight prepaid f.o.b. Bonduel, Wisconsin 54107 factory. Freight class #150.

## Waste Receptacles and Sand Urns



**Combination Sand/Litter** Receptacles - FTCL, STCL Series



Litter Receptacle -FTDC2430



Sand/Litter Receptacle -FTRC2130



Litter Receptacle with Hinged Lid - FRCC2442

Features				
Seamless molded fiberglass	•	•	•	•
Two-part container	•	•	•	•
Concrete weighting optional	•	•	•	
Indoor/outdoor use	•	•	•	•
Finishes				
Gloss	•	•	•	•
Matte	•	•	•	•
Terra-Cotta	•	•	•	•
Polycrete	•	•	•	•
Granex	•	•	•	•



Hinged Lid Receptacle

#### **SPECIFICATIONS**

#### **Recessed Bases**

All recessed bases are black fiberglass unless noted

#### Dimensions

Nominal dimensions are given. If dimensions are critical, please write for exact measurements.

#### **Custom Work**

We welcome the opportunity to discuss variations of standard product design, including special sizes and details. We also welcome the challenge or quoting on your special project requirements.

#### Fiberglass Finishes

Gloss - Integrally colored gel coat buffed to a smooth shiny finish.

Matte - Integrally colored gel coat sanded to remove the gloss and coated with a dull finishing sealer.

Terra Cotta - Integrally colored gel coat is

lightly textured to remove the gloss and coated with a dull finishing sealer. Polycrete - Natural sand is embedded into

colored gel coat then sand blasted to a smooth finish. Surface is coated with a dull finishing sealer.

Granex - Synthetic granules are embedded into layers of polyester resin to create a unique speckled appearance with exceptional durability.

Fiberglass should be cleaned as required with a soft damp cloth, using any mild detergent cleaner or spray cleaner.

#### Fire Retardant

Fire retardant treatment (FR) meets California's TB133 fire code requirements and the New York Port Authority requirements.

#### Sand Rings

Depressed ring surrounds center opening to accommodate sand to extinguish smoking materials. Sand is not included.

#### Litter Receptacle Liners

All receptacles accommodate a disposable poly bag. Optional liners may be ordered at

#### Ash and Waste Receptacle Inserts

Sand rings, sand dish and all receptacles with top openings have aluminum inserts in black powder coat finish.



# Waste Receptacles and Sand Urns General Information











Tucson® Sand Urn, Avenue® Sand Urn, Galleria® Sand Urn - Receptacle - TTSU, TTSL Receptacle - TASU, TASL GU-1824

Tempe® Sand Urn, Receptacle - TPAL, TPBU, TPCL

Tray/Trash Recptacle -TSR2142WD

Features					
Seamless molded fiberglass	•	•	•	•	•
Two-part container					•
Concrete weighting optional	•	•	•	•	•
Indoor/outdoor use	•	•	•	•	•
Finishes					
Gloss	•	•	•	•	•
Matte	•	•	•	•	•
Terra-Cotta	•	•	•	•	•
Polycrete	•	•	•	•	•
Granex	•	•	•	•	•

#### INFORMATION

**Warranty**See Terms for general information.

## Waste Receptacles and Sand Urns Side Access Receptacles

	MODEL	Features	DIA x H	Basic Model	Finish	Element Color
	Cylindrical Side Access Receptacles	Standard, 10 gal. Cap., 6-1/2" x 4" Net Opening	14 x 25"	FTCL1425		
	<ul> <li>Two-part container consists of inner liner and outer shell with open bottom</li> </ul>	Premium, 10 gal. Cap., 6-1/2" x 4" Net Opening	14 x 25"	FTCL1425/P		
	Outer shells lift off for emptying litter stor-	Standard, 19 gal. Cap., 6-1/2" x 4" Net Opening	14 x 32"	FTCL1432		
	age  Two side openings on cylinders	Premium, 19 gal. Cap., 6-1/2" x 4" Net Opening	14 x 32"	FTCL1432/P		
	Optional sand dish in black powder coat	Standard, 23 gal. Cap., 8" x 5-1/2" Net Opening	16 x 36"	FHCL1636		
	finish (sand not supplied)  • Liner is standard	Premium, 23 gal. Cap., 8" x 5-1/2" Net Opening	16 x 36"	FHCL1636/P		
— ⊤R	Elliel is standard	Standard, 41 gal. Cap., 10-1/2" x 6-1/2" Net Open	21 x 36"	FHCL2136		
III.		Premium, 41 gal. Cap., 10-1/2" x 6-1/2" Net Open	21 x 36"	FHCL2136/P		
	Cylindrical Side Access Receptacles	Standard, 10 gal. Cap., 6-1/2" x 4" Net Opening	14 x 25"	FTCL1425S		
	with Sand Dish	Premium, 10 gal. Cap., 6-1/2" x 4" Net Opening	14 x 25"	FTCL1425S/P		
		Standard, 19 gal. Cap., 6-1/2" x 4" Net Opening	14 x 32"	FTCL1432S		
		Premium, 19 gal. Cap., 6-1/2" x 4" Net Opening	14 x 32"	FTCL1432S/P		
		Standard, 23 gal. Cap., 8" x 5-1/2" Net Opening	16 x 36"	FHCL1636S		
		Premium, 23 gal. Cap., 8" x 5-1/2" Net Opening	16 x 36"	FHCL1636S/P		
	Cylindrical Litter Receptacle with	Standard, 55 gal. Cap., 11" x 10" Net Opening	24 x 42"	FRCC2442		
	<ul><li>Hinged Lid</li><li>Two-part container consists of closed bot-</li></ul>	Premium, 55 gal. Cap., 11" x 10" Net Opening	24 x 42"	FRCC2442/P		
	tom and hinged top section					
TTR	<ul><li>Two side openings</li><li>Base has standard concrete-weighting for</li></ul>					
	added stability					
	<ul> <li>Optional sand dish in black powder coat finish (sand not supplied)</li> </ul>					
	• Liner is standard					
	Cylindrical Litter Receptacle with	Standard, 55 gal. Cap., 11" x 10" Net Opening	24 x 42"	FRCC2442S		
	Hinged Lid and Sand Dish	Premium, 55 gal. Cap., 11" x 10" Net Opening	24 x 42"	FRCC2442S/P		

#### **HOW TO ORDER**

Indicate the following information on order

- 1. Quantity of each item.
- 2. Model number, including options. See "How To Build a Model Number".
- 3. Any special service required.

Note: • The indicates that a choice is required.

 The absence of the indicates that no choice is required.

#### **HOW TO BUILD A MODEL NUMBER**

A Select basic model.

B Select finish.

= Gloss Finish GX = Granex Finish (Premium) = Matte Finish MT = Polycrete Finish TC = Terra Cotta Finish

Model numbers with '/P' use GX=Granex Finish only

Select element color. Refer to color addendum at ki.com or in KI Price List or KI Fabrics & Finishes

#### FINISH INFORMATION

## California TB133 Fire Safety Code

Fire retardant materials are used in the construction of the product to meet both Class 1 California TB133 and Class 2 New York Port Authority Fire Code.
Add FR to end of model number. Add upcharge.

#### **Custom Fiberglass Color**

Custom colors are available on a special order basis. Submit a 3 x 3" swatch for matching. Custom color upcharge of \$232 per order. Request a quotation from KI for custom color.



57#

57#

\$ 1129

1354

# Waste Receptacles and Sand Urns Side Access Receptacles

Appro Packa Weigh	ged	ırdant to list price
16#	\$ 648	\$ 61
16#	778	61
18#	742	70
18#	888	70
31#	845	79
31#	1013	79
42#	971	92
42#	1166	92
16#	\$ 705	\$ 66
16#	845	66
18#	799	76
18#	956	76
31#	921	85
31#	1106	85
57#	\$ 1048	\$ 97
57#	1258	97

## SPECIAL SERVICES

## **Special Carton Marking**

With specially marked information

\$ 104

104

**Shipping**Shipped **assembled freight prepaid f.o.b.** Bonduel, Wisconsin 54107 factory. Freight class #150.

## Waste Receptacles and Sand Urns Top Access Receptacles

				MODEL NUMI	BER		
				D '.		Florest	
	MODEL	Features	DIA x H	Basic Model	Finish	Element Color	
	Cylindrical Top Access Receptacles with	Standard, 11 gal. Cap., 6" dia. Net Opening	14 x 20"	STCL1420			
	Open Bottom	Premium, 11 gal. Cap., 6" dia. Net Opening	14 x 20"	STCL1420/P			
	Two-part container consists of inner liner and outer shell with open bottom	Standard, 11 gal. Cap., 6" dia. Net Opening	14 x 25"	STCL1425			
	<ul> <li>Each part is seamless, one-piece construc-</li> </ul>	Premium, 11 gal. Cap., 6" dia. Net Opening	14 x 25"	STCL1425/P			
LTTR	<ul><li>tion</li><li>Aluminum insert with black powder coat</li></ul>	Standard, 19 gal. Cap., 6" dia. Net Opening	14 x 32"	STCL1432			
21111	finish	Premium, 19 gal. Cap., 6" dia. Net Opening	14 x 32"	STCL1432/P			
	<ul> <li>Outer shells lift off for emptying litter storage</li> </ul>	Standard, 21 gal. Cap., 7" dia. Net Opening	18 x 21"	FTCC1821			
	<ul> <li>Optional sand ring formed into aluminum inset (Sand is not supplied)</li> </ul>	Premium, 21 gal. Cap., 7" dia. Net Opening	18 x 21"	FTCC1821/P			
	inset (Sand is not supplied)	Standard, 32 gal. Cap., 7" dia. Net Opening	18 x 30"	FTCC1830			
		Premium, 32 gal. Cap., 7" dia. Net Opening	18 x 30"	FTCC1830/P			
		Standard, 40 gal. Cap., 7" dia. Net Opening	24 x 30"	FTCC2430			
		Premium, 40 gal. Cap., 7" dia. Net Opening	24 x 30"	FTCC2430/P			
		Standard, 58 gal. Cap., 11" dia. Net Opening	25 x 32"	FTCC2532			
		Premium, 58 gal. Cap., 11" dia. Net Opening	25 x 32"	FTCC2532/P			
		Standard, 60 gal. Cap., 11" dia. Net Opening	25 x 36"	FTCC2536			
		Premium, 60 gal. Cap., 11" dia. Net Opening	25 x 36"	FTCC2536/P			
	Cylindrical Top Access Receptacles with	Standard, 11 gal. Cap., 6" dia. Net Opening	14 x 20"	STCL1420S			
	Open Bottom and Sand Ring	Premium, 11 gal. Cap., 6" dia. Net Opening	14 x 20"	STCL1420S/P			
		Standard, 11 gal. Cap., 6" dia. Net Opening	14 x 25"	STCL1425S			
		Premium, 11 gal. Cap., 6" dia. Net Opening	14 x 25"	STCL1425S/P			
		Standard, 19 gal. Cap., 6" dia. Net Opening	14 x 32"	STCL1432S			
		Premium, 19 gal. Cap., 6" dia. Net Opening	14 x 32"	STCL1432S/P			
		Standard, 40 gal. Cap., 7" dia. Net Opening	24 x 30"	FTCC2430S			
		Premium, 40 gal. Cap., 7" dia. Net Opening	24 x 30"	FTCC2430S/P			
		Standard, 58 gal. Cap., 7" dia. Net Opening	25 x 32"	FTCC2532S			
		Premium, 58 gal. Cap., 7" dia. Net Opening	25 x 32"	FTCC2532S/P			
		Standard, 60 gal. Cap., 7" dia. Net Opening	25 x 36"	FTCC2536S			
		Premium, 60 gal. Cap., 7" dia. Net Opening	25 x 36"	FTCC2536S/P			
				A	B	•	

#### **HOW TO ORDER**

Indicate the following information on order

- 1. Quantity of each item.
- 2. Model number, including options. See "How To Build a Model Number".
- 3. Any special service required.

Note: • The indicates that a choice is required.

 The absence of the indicates that no choice is required.

## **HOW TO BUILD A MODEL NUMBER**

A Select basic model.

B Select finish.

= Gloss Finish GX = Granex Finish (Premium) = Matte Finish MT = Polycrete Finish TC = Terra Cotta Finish

Model numbers with '/P' use GX=Granex Finish only

• Select element color. Refer to color addendum at ki.com or in KI Price List or KI Fabrics & Finishes

#### FINISH INFORMATION

## California TB133 Fire Safety Code

Fire retardant materials are used in the construction of the product to meet both Class 1 California TB133 and Class 2 New York Port Authority Fire Code.
Add FR to end of model number. Add upcharge.

#### **Concrete Weighting**

Factory applied concrete. Add /CW to end of model number. Upcharge \$130/element

## **Custom Fiberglass Color**

Custom colors are available on a special order basis. Submit a 3 x 3" swatch for matching. Custom color upcharge of \$232 per order. Request a quotation from KI for custom color.



# Waste Receptacles and Sand Urns Top Access Receptacles

Approx. Packaged Weight	Delivered Pricing	Fire Retardant add to list price
15#	\$ 664	\$ 62
15#	795	62
16#	692	65
16#	829	65
18#	734	69
18#	879	69
27#	649	61
27#	778	61
33#	723	68
33#	867	68
40#	846	78
40#	1017	78
43#	946	89
43#	1135	89
50#	1017	95
50#	1220	95
15#	\$ 664	\$ 62
15#	795	62
16#	692	65
16#	829	65
18#	734	69
18#	879	69
40#	902	84
40#	1082	91
43#	1017	95
43#	1220	95
50#	1017	99
50#	1220	99

## SPECIAL SERVICES

## **Special Carton Marking**

With specially marked information

Shipping
Shipped assembled freight prepaid f.o.b.
Bonduel, Wisconsin 54107 factory. Freight class #150.

## Waste Receptacles and Sand Urns Top Access Receptacles

				MODEL NUMBE	R		
				Basic		Element	
	MODEL	Features	DIA x H	Model	Finish	Color	
<b>-</b>	Cylindrical Top Access Receptacles with	Standard, 10 gal. Cap., 7" dia. Net Opening	14 x 20"	FTCE1420			
	Closed Bottom  Two-part container consists of closed bot-	Premium, 10 gal. Cap., 7" dia. Net Opening	14 x 20"	FTCE1420/P			
	tom and removable top section	Standard, 25 gal. Cap., 7" dia. Net Opening	17 x 30"	FTCE1730			
	<ul> <li>Each part is seamless, one-piece construc- tion</li> </ul>	Premium, 25 gal. Cap., 7" dia. Net Opening	17 x 30"	FTCE1730/P			
TTR	Top section lifts off for emptying litter stor-	Standard, 50 gal. Cap., 7" dia. Net Opening	23 x 36"	FTCE2336			
III	age • Includes bag ring	Premium, 50 gal. Cap., 7" dia. Net Opening	23 x 36"	FTCE2336/P			
	Optional liner available	Standard, 18 gal. Cap., 9" dia. Net Opening	18 x 24"	RSC1824N			
		Premium, 18 gal. Cap., 9" dia. Net Opening	18 x 24"	RSC1824N/P			
		Standard, 44 gal. Cap., 9" dia. Net Opening	21 x 36"	RSC2136N			
		Premium, 44 gal. Cap., 9" dia. Net Opening	21 x 36"	RSC2136N/P			
	Cylindrical Top Access Receptacles with	Standard, 10 gal. Cap., 7" dia. Net Opening	14 x 20"	FTCE1420/LN			
	Closed Bottom and Liner	Premium, 10 gal. Cap., 7" dia. Net Opening	14 x 20"	FTCE1420/P/LN			
	Cylindrical Top Access Receptacles with Closed Bottom and Liner	Standard, 25 gal. Cap., 7" dia. Net Opening	17 x 30"	FTCE1730/LN			
		Premium, 25 gal. Cap., 7" dia. Net Opening	17 x 30"	FTCE1730/P/LN			
		Standard, 50 gal. Cap., 7" dia. Net Opening	23 x 36"	FTCE2336/LN			
		Premium, 50 gal. Cap., 7" dia. Net Opening	23 x 36"	FTCE2336/P/LN			
		Standard, 18 gal. Cap., 9" dia. Net Opening	18 x 24"	RSC1824N/LN			
		Premium, 18 gal. Cap., 9" dia. Net Opening	18 x 24"	RSC1824N/P/LN			
		Standard, 44 gal. Cap., 9" dia. Net Opening	21 x 36"	RSC2136N/LN			
		Premium, 44 gal. Cap., 9" dia. Net Opening	21 x 36"	RSC2136N/P/LN			

#### **HOW TO ORDER**

Indicate the following information on order

- 1. Quantity of each item.
- 2. Model number, including options. See "How To Build a Model Number".
- 3. Any special service required.

Note: • The indicates that a choice is required.

 The absence of the indicates that no choice is required.

## **HOW TO BUILD A MODEL NUMBER**

A Select basic model.

B Select finish.

= Gloss Finish GX = Granex Finish (Premium) = Matte Finish MT = Polycrete Finish TC = Terra Cotta Finish

Model numbers with '/P' use GX=Granex Finish only

• Select element color. Refer to color addendum at ki.com or in KI Price List or KI Fabrics & Finishes

#### FINISH INFORMATION

## California TB133 Fire Safety Code

Fire retardant materials are used in the construction of the product to meet both Class 1 California TB133 and Class 2 New York Port Authority Fire Code.
Add FR to end of model number. Add upcharge.

#### **Concrete Weighting**

Factory applied concrete. Add /CW to end of model number. Upcharge \$130/element

## **Custom Fiberglass Color**

Custom colors are available on a special order basis. Submit a 3 x 3" swatch for matching. Custom color upcharge of \$232 per order. Request a quotation from KI for custom color.



Approx. Packaged Weight	Delivered Pricing	Fire Retardant add to list	price
12#	\$ 540	\$ 51	
12#	647	51	
26#	564	53	
26#	676	53	
29#	896	84	
29#	1076	84	
18#	665	59	
18#	795	59	
29#	720	68	
29#	863	68	
12#	\$ 671	\$ 51	
12#	778	51	
26#	696	53	
26#	808	53	
29#	1066	84	
29#	1246	84	
18#	808	59	
18#	938	59	
29#	877	68	
29#	1020	68	

### SPECIAL SERVICES

### **Special Carton Marking**

With specially marked information

Shipping
Shipped assembled freight prepaid f.o.b.
Bonduel, Wisconsin 54107 factory. Freight class #150.

				MODEL NUMBE	R		
	MODEL	Features	WxDxH	Basic Model	Finish	Element Color	
	Radius Square Top Access Receptacles	Standard, 24 gal. Cap., 9" dia. Net Opening	18 x 18 x 24"	RSR1824N			
	with Closed Bottom	Premium, 24 gal. Cap., 9" dia. Net Opening		RSR1824N/P			
	<ul> <li>Two-part container consists of closed bot- tom and removable top section</li> </ul>	Standard, 42 gal. Cap., 9" dia. Net Opening	18 x 18 x 36"	RSR1836N			
	<ul> <li>Each part is seamless, one-piece construc-</li> </ul>	Premium, 42 gal. Cap., 9" dia. Net Opening	18 x 18 x 36"	RSR1836N/P			
	tion • Top section lifts off for emptying litter stor-	Standard, 57 gal. Cap., 9" dia. Net Opening	21 x 21 x 36"	RSR2136N			
LTTR	age Includes bag ring	Premium, 57 gal. Cap., 9" dia. Net Opening	21 x 21 x 36"	RSR2136N/P			
	<ul><li>• Optional liner available</li></ul>	Standard, 74 gal. Cap., 9" dia. Net Opening	24 x 24 x 36"	RSR2436N			
	•	Premium, 74 gal. Cap., 9" dia. Net Opening	24 x 24 x 36"	RSR2436N/P			
	Radius Square Top Access Receptacles	Standard, 24 gal. Cap., 9" dia. Net Opening	18 x 18 x 24"	RSR1824N/LN			
	with Closed Bottom and Liner	Premium, 24 gal. Cap., 9" dia. Net Opening	18 x 18 x 24"	RSR1824N/P/LN			
		Standard, 42 gal. Cap., 9" dia. Net Opening	18 x 18 x 36"	RSR1836N/LN			
		Premium, 42 gal. Cap., 9" dia. Net Opening	18 x 18 x 36"	RSR1836N/P/LN			
		Standard, 57 gal. Cap., 9" dia. Net Opening	21 x 21 x 36"	RSR2136N/LN			
		Premium, 57 gal. Cap., 9" dia. Net Opening	21 x 21 x 36"	RSR2136N/P/LN			
		Standard, 74 gal. Cap., 9" dia. Net Opening	24 x 24 x 36"	RSR2436N/LN			
		Premium, 74 gal. Cap., 9" dia. Net Opening	24 x 24 x 36"	RSR2436N/P/LN			
				A	lacksquare	•	

#### **HOW TO ORDER**

Indicate the following information on order

- 1. Quantity of each item.
- 2. Model number, including options. See "How To Build a Model Number".
- 3. Any special service required.

Note: • The indicates that a choice is required.

 The absence of the indicates that no choice is required.

## **HOW TO BUILD A MODEL NUMBER**

A Select basic model.

B Select finish.

AF	= Gloss Finish
GX	= Granex Finish (Premium)
MT	= Matte Finish
PT	= Polycrete Finish
TC	= Terra Cotta Finish

Model numbers with '/P' use GX=Granex Finish only

Select element color. Refer to color addendum at ki.com or in KI Price List or KI Fabrics & Finishes

#### FINISH INFORMATION

### California TB133 Fire Safety Code

Fire retardant materials are used in the construction of the product to meet both Class 1 California TB133 and Class 2 New York Port Authority Fire Code.
Add FR to end of model number. Add upcharge.

## **Concrete Weighting**Factory applied concrete.

Add /CW to end of model number. Upcharge \$130/element

### **Custom Fiberglass Color**

Custom colors are available on a special order basis. Submit a 3 x 3" swatch for matching. Custom color upcharge of \$232 per order. Request a quotation from KI for custom color.



Approx. Packaged Weight	Delivered Pricing	Fire Retardant add to list price
27#	\$ 621	\$ 59
27#	745	59
28#	776	74
28#	932	74
30#	846	68
30#	1017	79
32#	932	85
32#	1117	85
27#	\$ 752	\$ 59
27#	876	59
28#	919	74
28#	1075	74
30#	1003	68
30#	1174	79
32#	1102	88
32#	1287	88

### SPECIAL SERVICES

### **Special Carton Marking**

With specially marked information

Shipping
Shipped assembled freight prepaid f.o.b.
Bonduel, Wisconsin 54107 factory. Freight class #150.

			MODEL NUMBE				
	MODEL	Features DIA	DIA x H	Basic Model	Finish	Element Color	
	Radius Cylinder Top Access Receptacles	Standard, 29 gal. Cap., 6-1/2" dia. Net Opening	18 x 29"	FTCD1829			
	<ul> <li>with Closed Bottom</li> <li>Two-part container consists of closed bot-</li> </ul>	Standard, 29 gal. Cap., 6-1/2" dia. Net Opening	18 x 29"	FTCD1829/LN			
	tom and removable top section	Premium, 29 gal. Cap., 6-1/2" dia. Net Opening	18 x 29"	FTCD1829/P			
R	<ul> <li>Formed aluminum top with black powder coat finish</li> </ul>	Premium, 29 gal. Cap., 6-1/2" dia. Net Opening	18 x 29"	FTCD1829/P/LN			
	Top section lifts off for emptying						
	<ul> <li>Sand weighting recommended for added stability (Sand is not supplied)</li> </ul>						
	<ul> <li>Includes bag ring</li> </ul>						
	<ul> <li>Model numbers with '/LN' indicate liner</li> </ul>						
	Radius Cylinder Top Access Receptacles	Standard, 29 gal. Cap., 6-1/2" dia. Net Opening	18 x 29"	FTCD1829S			
	w/Closed Bottom and Sand Ring	Premium, 29 gal. Cap., 6-1/2" dia. Net Opening	18 x 29"	FTCD1829S/P			
	Divided Cylinder Top Access	Standard, 30 gal. Cap., 7" dia. Net Opening	24 x 30"	FTDC2430			
	Receptacles with Closed Bottom  • Model numbers with '/LN' indicate liner	Standard, 30 gal. Cap., 7" dia. Net Opening	24 x 30"	FTDC2430/LN			
		Premium, 30 gal. Cap., 7" dia. Net Opening	24 x 30"	FTDC2430/P			
		Premium, 30 gal. Cap., 7" dia. Net Opening	24 x 30"	FTDC2430/P/LN			

#### **HOW TO ORDER**

Indicate the following information on order

- 1. Quantity of each item.
- 2. Model number, including options. See "How To Build a Model Number".
- 3. Any special service required.

Note: • The indicates that a choice is required.

 The absence of the indicates that no choice is required.

## **HOW TO BUILD A MODEL NUMBER**

A Select basic model.

B Select finish.

= Gloss Finish = Granex Finish (Premium) GX = Matte Finish MT = Polycrete Finish TC = Terra Cotta Finish

Model numbers with '/P' use GX=Granex Finish only

Select element color. Refer to color addendum at ki.com or in KI Price List or KI Fabrics & Finishes

#### FINISH INFORMATION

### California TB133 Fire Safety Code

Fire retardant materials are used in the construction of the product to meet both Class 1 California TB133 and Class 2 New York Port Authority Fire Code.
Add FR to end of model number. Add upcharge.

#### **Concrete Weighting**

Factory applied concrete. Add /CW to end of model number. Upcharge \$130/element

### Tethered Lid

Cable is attached from container to lid or insert to deter theft. Add /EX to end of model number Upcharge \$41 list/unit

Custom Fiberglass Color
Custom colors are available on a special
order basis. Submit a 3 x 3" swatch for
matching. Custom color upcharge of \$232
per order. Request a quotation from KI for custom color.



Approx. Packaged Weight	Delivered Pricing	Fire Retardant add to list price
20#	\$ 706	\$ 66
20#	838	66
20#	846	66
20#	978	66
20#	\$ 742	\$ 70
20#	886	70
40#	\$ 918	\$ 78
40#	1075	85
40#	1100	78
40#	1257	85

### SPECIAL SERVICES

### **Special Carton Marking**

With specially marked information

**Shipping**Shipped **assembled freight prepaid f.o.b.** Bonduel, Wisconsin 54107 factory. Freight class #150.

		l P		MODEL NUMBER			
	MODEL	Features	DIA x H	Basic Model	Finish	Element Color	
	Avenue® Receptacles	Standard, 20 gal. Cap., 5-1/2" dia. Net Opening	18 x 24"	TASL1824			
	<ul> <li>Container consists of outer shell of seam- less one-piece construction</li> </ul>	Standard, 20 gal. Cap., 5-1/2" dia. Net Opening	18 x 24"	TASL1824/LN			
	<ul> <li>Insert is formed aluminum with black pow-</li> </ul>	Premium, 20 gal. Cap., 5-1/2" dia. Net Opening	18 x 24"	TASL1824/P			
	der coat finish  Insert comes off to expose bag	Premium, 20 gal. Cap., 5-1/2" dia. Net Opening	18 x 24"	TASL1824/P/LN			
ECT	<ul> <li>Sand weighting recommended for added</li> </ul>	Standard, 40 gal. Cap., 7" dia. Net Opening	28 x 36"	TASL2836			
	stability (Sand is not supplied)  Includes bag ring	Standard, 40 gal. Cap., 7" dia. Net Opening	28 x 36"	TASL2836/LN			
	<ul> <li>Optional sand ring formed into aluminum</li> </ul>	Premium, 40 gal. Cap., 7" dia. Net Opening	28 x 36"	TASL2836/P			
	<ul> <li>inset (Sand is not supplied)</li> <li>Optional liner available, model numbers with '/LN' indicate liner</li> </ul>	Premium, 40 gal. Cap., 7" dia. Net Opening	28 x 36"	TASL2836/P/LN			
	<ul> <li>Matching sand urn available</li> </ul>						
	Avenue® Receptacles with Sand Ring	Standard, 20 gal. Cap, 6" dia. Net Opening	18 x 24"	TASL1824S			
	•	Standard, 20 gal. Cap., 6" dia. Net Opening	18 x 24"	TASL1824S/LN			
		Premium, 20 gal. Cap., 6" dia. Net Opening	18 x 24"	TASL1824S/P			
		Premium, 20 gal. Cap., 6" dia. Net Opening	18 x 24"	TASL1824S/P/LN			
		Standard, 40 gal. Cap., 7" dia. Net Opening	28 x 36"	TASL2836S			
		Standard, 40 gal. Cap., 7" dia. Net Opening	28 x 36"	TASL2836S/LN			
		Premium, 40 gal. Cap., 7" dia. Net Opening	28 x 36"	TASL2836S/P			
		Premium, 40 gal. Cap., 7" dia. Net Opening	28 x 36"	TASL2836S/P/LN			
				•	B	•	-

#### **HOW TO ORDER**

Indicate the following information on order

- 1. Quantity of each item.
- 2. Model number, including options. See "How To Build a Model Number".
- 3. Any special service required.

Note: • The indicates that a choice is required.

 The absence of the indicates that no choice is required.

## **HOW TO BUILD A MODEL NUMBER**

A Select basic model.

B Select finish.

Finish only

AF	= Gloss Finish
GX	= Granex Finish (Premium)
MT	= Matte Finish
PT	= Polycrete Finish
TC	= Terra Cotta Finish
Model	numbers with '/P' use GX=Granex

Select element color. Refer to color addendum at ki.com or in KI Price List or KI Fabrics & Finishes

#### FINISH INFORMATION

### California TB133 Fire Safety Code

Fire retardant materials are used in the construction of the product to meet both Class 1 California TB133 and Class 2 New York Port Authority Fire Code.
Add FR to end of model number. Add upcharge.

#### **Concrete Weighting**

Factory applied concrete. Add /CW to end of model number. Upcharge \$130/element

#### Tethered Lid

Cable is attached from container to lid or insert to deter theft. Add /EX to end of model number Upcharge \$41 list/unit

Custom Fiberglass Color
Custom colors are available on a special
order basis. Submit a 3 x 3" swatch for
matching. Custom color upcharge of \$232
per order. Request a quotation from KI for custom color.

App Pacl Wei	kaged	d Pricing	Fire Retarda	ant list price
28#	\$ 706		\$	66
28#	837			66
28#	846			66
28#	977			66
49#	1129		1	04
49#	1298		1	04
49#	1355		1	04
49#	1524		1	04
28#	\$ 761		\$	71
28#	893			71
28#	914			71
28#	1046			71
49#	1200		1	12
49#	1369		1	12
49#	1439		1	12
49#	1608		1	12

### SPECIAL SERVICES

### **Special Carton Marking**

With specially marked information

Shipping
Shipped assembled freight prepaid f.o.b.
Bonduel, Wisconsin 54107 factory. Freight class #150.

				MODEL NUMBER		
	MODEL	Features	DIA x H	Basic Model	Finish	Element Color
$\Rightarrow \otimes$	Galleria® Receptacles	Standard, 20 gal. Cap., 5-1/2" dia. Net Opening	18 x 24"	GL1824		
	<ul> <li>Container consists of outer shell of seam-</li> </ul>	Standard, 20 gal. Cap., 5-1/2" dia. Net Opening	18 x 24"	GL1824/LN		
	less one-piece construction  Insert is formed aluminum with black pow-	Premium, 20 gal. Cap., 5-1/2" dia. Net Opening	18 x 24"	GL1824/P		
ECT	der coat finish	Premium, 20 gal. Cap., 5-1/2" dia. Net Opening	18 x 24"	GL1824/P/LN		
	<ul><li>Insert comes off to expose bag</li><li>Sand weighting recommended for added</li></ul>	Standard, 30 gal. Cap., 7" dia. Net Opening	24 x 30"	GL2430		
	stability (Sand is not supplied)	Standard, 30 gal. Cap., 7" dia. Net Opening	24 x 30"	GL2430/LN		
	<ul><li>Includes bag ring</li><li>Optional sand ring formed into aluminum</li></ul>	Premium, 30 gal. Cap., 7" dia. Net Opening	24 x 30"	GL2430/P		
	inset (Sand is not supplied)  Optional liner available, model numbers	Premium, 30 gal. Cap., 7" dia. Net Opening	24 x 30"	GL2430/P/LN		
	with '/LN' indicate liner	Standard, 40 gal. Cap., 11-1/2" dia. Net Opening	27 x 36"	GL2736		
	<ul> <li>Matching sand urn available</li> </ul>	Standard, 40 gal. Cap., 11-1/2" dia. Net Opening	27 x 36"	GL2736/LN		
		Premium, 40 gal. Cap., 11-1/2" dia. Net Opening	27 x 36"	GL2736/P		
		Premium, 40 gal. Cap., 11-1/2" dia. Net Opening	27 x 36"	GL2736/P/LN		
	Galleria® Receptacles with Sand Ring	Standard, 20 gal. Cap., 6" dia. Net Opening	18 x 24"	GL1824S		
		Standard, 20 gal. Cap., 6" dia. Net Opening	18 x 24"	GL1824S/LN		
		Premium, 20 gal. Cap., 6" dia. Net Opening	18 x 24"	GL1824S/P		
		Premium, 20 gal. Cap., 6" dia. Net Opening	18 x 24"	GL1824S/P/LN		
		Standard, 30 gal. Cap., 7" dia. Net Opening	24 x 30"	GL2430S		
		Standard, 30 gal. Cap., 7" dia. Net Opening	24 x 30"	GL2430S/LN		
		Premium, 30 gal. Cap., 7" dia. Net Opening	24 x 30"	GL2430S/P		
		Premium, 30 gal. Cap., 7" dia. Net Opening	24 x 30"	GL2430S/P/LN		
		Standard, 40 gal. Cap., 7" dia. Net Opening	27 x 36"	GL2736S		
		Standard, 40 gal. Cap., 7" dia. Net Opening	27 x 36"	GL2736S/LN		
		Premium, 40 gal. Cap., 7" dia. Net Opening	27 x 36"	GL2736S/P		
		Premium, 40 gal. Cap., 7" dia. Net Opening	27 x 36"	GL2736S/P/LN		

#### **HOW TO ORDER**

Indicate the following information on order

- 1. Quantity of each item.
- 2. Model number, including options. See "How To Build a Model Number".
- 3. Any special service required.

Note: • The indicates that a choice is required.

 The absence of the indicates that no choice is required.

## **HOW TO BUILD A MODEL NUMBER**

A Select basic model.

B Select finish.

Finish only

= Gloss Finish GX = Granex Finish (Premium) = Matte Finish MT = Polycrete Finish TC = Terra Cotta Finish Model numbers with '/P' use GX=Granex

Select element color.

Refer to color addendum at ki.com or in KI Price List or KI Fabrics & Finishes

#### FINISH INFORMATION

### California TB133 Fire Safety Code

Fire retardant materials are used in the construction of the product to meet both Class 1 California TB133 and Class 2 New York Port Authority Fire Code.
Add FR to end of model number. Add upcharge.

#### **Concrete Weighting**

Factory applied concrete. Add /CW to end of model number. Upcharge \$130/element

### Tethered Lid

Cable is attached from container to lid or insert to deter theft. Add /EX to end of model number Upcharge \$41 list/unit

Custom Fiberglass Color
Custom colors are available on a special
order basis. Submit a 3 x 3" swatch for
matching. Custom color upcharge of \$232
per order. Request a quotation from KI for custom color.



Approx.		Fire
Packaged		Retardant
Weight	Delivered Pricing	add to list price
27#	\$ 614	\$ 59
27#	746	59
27#	735	59
27#	867	59
28#	883	83
28#	1039	83
28#	1057	83
28#	1213	83
34#	1023	96
34#	1192	96
34#	1228	96
34#	1397	96
27#	\$ 671	\$ 63
27#	803	63
27#	803	63
27#	935	63
28#	953	91
28#	1109	91
28#	1144	91
28#	1300	91
34#	1094	102
34#	1263	102
34#	1310	102
34#	1479	102

### SPECIAL SERVICES

### **Special Carton Marking**

With specially marked information

Shipping
Shipped assembled freight prepaid f.o.b.
Bonduel, Wisconsin 54107 factory. Freight class #150.

				MODEL NUMBER	}		
						F	
MODEL		Features	DIA x H	Basic Model	Finish	Element	
					Tillion	00101	
Tempe® "A" R  • Container cons	leceptacles sists of outer shell of seam-	Standard, 20 gal. Cap., 5-1/2" dia. Net Opening	18 x 24"	TPAL1824			
less one-piece	construction	Standard, 20 gal. Cap., 5-1/2" dia. Net Opening	18 x 24"	TPAL1824/LN			
Insert is formed der coat finish	d aluminum with black pow-	Premium, 20 gal. Cap., 5-1/2" dia. Net Opening	18 x 24"	TPAL1824/P			
<ul> <li>Insert comes of</li> </ul>		Premium, 20 gal. Cap., 5-1/2" dia. Net Opening	18 x 24"	TPAL1824/P/LN			
	g recommended for added is not supplied)	Standard, 30 gal. Cap., 7" dia. Net Opening	24 x 30"	TPAL2430			
• Includes bag rii		Standard, 30 gal. Cap., 7" dia. Net Opening	24 x 30"	TPAL2430/LN			
<ul> <li>Optional sand r inset (Sand is r</li> </ul>	ring formed into aluminum	Premium, 30 gal. Cap., 7" dia. Net Opening	24 x 30"	TPAL2430/P			
	available, model numbers	Premium, 30 gal. Cap., 7" dia. Net Opening	24 x 30"	TPAL2430/P/LN			
with '/LN' indication		Standard, 40 gal. Cap., 11-1/2" dia. Net Opening		TPAL2736			
<ul> <li>Matching sand</li> </ul>	urn avallable	Standard, 40 gal. Cap., 11-1/2" dia. Net Opening		TPAL2736/LN			
		Premium, 40 gal. Cap., 11-1/2" dia. Net Opening	27 x 36"	TPAL2736/P			
		Premium, 40 gal. Cap., 11-1/2" dia. Net Opening	27 x 36"	TPAL2736/P/LN			
	eceptacles with Sand	Standard, 20 gal. Cap., 6" dia. Net Opening	18 x 24"	TPAL1824S			
Ring		Standard, 20 gal. Cap., 6" dia. Net Opening	18 x 24"	TPAL1824S/LN			
		Premium, 20 gal. Cap., 6" dia. Net Opening	18 x 24"	TPAL1824S/P			
		Premium, 20 gal. Cap., 6" dia. Net Opening	18 x 24"	TPAL1824S/P/LN			
	•	Standard, 30 gal. Cap., 7" dia. Net Opening	24 x 30"	TPAL2430S			
		Standard, 30 gal. Cap., 7" dia. Net Opening	24 x 30"	TPAL2430S/LN			
		Premium, 30 gal. Cap., 7" dia. Net Opening	24 x 30"	TPAL2430S/P			
		Premium, 30 gal. Cap., 7" dia. Net Opening	24 x 30"	TPAL2430S/P/LN			
	•	Standard, 40 gal. Cap., 7" dia. Net Opening	27 x 36"	TPAL2736S			
		Standard, 40 gal. Cap., 7" dia. Net Opening	27 x 36"	TPAL2736S/LN			
		Premium, 40 gal. Cap., 7" dia. Net Opening	27 x 36"	TPAL2736S/P			
		Premium, 40 gal. Cap., 7" dia. Net Opening	27 x 36"	TPAL2736S/P/LN			
		· · · · · · · · · · · · · · · ·			1	1	
				A	B	•	

#### **HOW TO ORDER**

Indicate the following information on order

- 1. Quantity of each item.
- 2. Model number, including options. See "How To Build a Model Number".
- 3. Any special service required.

Note: • The indicates that a choice is required.

 The absence of the indicates that no choice is required.

#### **HOW TO BUILD A MODEL NUMBER**

A Select basic model.

B Select finish.

= Gloss Finish GX = Granex Finish (Premium) = Matte Finish MT = Polycrete Finish TC = Terra Cotta Finish

Model numbers with '/P' use GX=Granex Finish only

Select element color. Refer to color addendum at ki.com or in KI Price List or KI Fabrics & Finishes

#### FINISH INFORMATION

### California TB133 Fire Safety Code

Fire retardant materials are used in the construction of the product to meet both Class 1 California TB133 and Class 2 New York Port Authority Fire Code.
Add FR to end of model number. Add upcharge.

#### **Concrete Weighting**

Factory applied concrete. Add /CW to end of model number. Upcharge \$130/element

### Tethered Lid

Cable is attached from container to lid or insert to deter theft. Add /EX to end of model number Upcharge \$41 list/unit

Custom Fiberglass Color
Custom colors are available on a special
order basis. Submit a 3 x 3" swatch for
matching. Custom color upcharge of \$232
per order. Request a quotation from KI for custom color.



Approx.		Fire
Package		Retardant
Weight	Delivered Pricing	add to list price
26#	\$ 614	\$ 59
26#	746	59
26#	735	59
26#	867	59
28#	883	83
28#	1040	83
28#	1057	83
28#	1214	83
33#	1023	96
33#	1193	96
33#	1228	96
33#	1398	96
27#	\$ 671	\$ 63
27#	803	63
27#	803	63
27#	935	63
30#	953	91
30#	1109	91
30#	1144	91
30#	1300	91
35#	1094	102
35#	1263	102
35#	1310	102
35#	1479	102

### SPECIAL SERVICES

### **Special Carton Marking**

With specially marked information

Shipping
Shipped assembled freight prepaid f.o.b.
Bonduel, Wisconsin 54107 factory. Freight class #150.

			MODEL NUMBER	?	
MODEL	Features	DIA x H	Basic Model	Finish	Element Color
Tempe® "B" Receptacles	Standard, 20 gal. Cap., 5-1/2" dia. Net Opening	18 x 24"	TPBL1824		
Container consists of outer shell of seam- less one-piece construction	Standard, 20 gal. Cap., 5-1/2" dia. Net Opening	18 x 24"	TPBL1824/LN		
Insert is formed aluminum with black pow-	Premium, 20 gal. Cap., 5-1/2" dia. Net Opening	18 x 24"	TPBL1824/P		
RECT der coat finish  Insert comes off to expose bag	Premium, 20 gal. Cap., 5-1/2" dia. Net Opening	18 x 24"	TPBL1824/P/LN		
<ul> <li>Sand weighting recommended for added</li> </ul>	Standard, 40 gal. Cap., 11-1/2" dia. Net Opening	27 x 36"	TPBL2736		
stability (Sand is not supplied) • Includes bag ring	Standard, 40 gal. Cap., 11-1/2" dia. Net Opening	27 x 36"	TPBL2736/LN		
<ul> <li>Optional sand ring formed into aluminum</li> </ul>	Premium, 40 gal. Cap., 11-1/2" dia. Net Opening	27 x 36"	TPBL2736/P		
inset (Sand is not supplied)  Optional liner available, model numbers	Premium, 40 gal. Cap., 11-1/2" dia. Net Opening	27 x 36"	TPBL2736/P/LN		
with '/LN' indicate liner  • Matching sand urn available					
Tempe® "B" Receptacles with Sand	Standard, 20 gal. Cap., 6" dia. Net Opening	18 x 24"	TPBL1824S		
Ring	Standard, 20 gal. Cap., 6" dia. Net Opening	18 x 24"	TPBL1824S/LN		
	Premium, 20 gal. Cap., 6" dia. Net Opening	18 x 24"	TPBL1824S/P		
	Premium, 20 gal. Cap., 6" dia. Net Opening	18 x 24"	TPBL1824S/P/LN		
	Standard, 40 gal. Cap., 7" dia. Net Opening	27 x 36"	TPBL2736S		
	Standard, 40 gal. Cap., 7" dia. Net Opening	27 x 36"	TPBL2736S/LN		
	Premium, 40 gal. Cap., 7" dia. Net Opening	27 x 36"	TPBL2736S/P		
	Premium, 40 gal. Cap., 7" dia. Net Opening	27 x 36"	TPBL2736S/P/LN		
			A	lacksquare	•

#### **HOW TO ORDER**

Indicate the following information on order

- 1. Quantity of each item.
- 2. Model number, including options. See "How To Build a Model Number".
- 3. Any special service required.

Note: • The indicates that a choice is required.

 The absence of the indicates that no choice is required.

## **HOW TO BUILD A MODEL NUMBER**

A Select basic model.

B Select finish.

Finish only

AF	= Gloss Finish
GX	= Granex Finish (Premium)
MT	= Matte Finish
PT	= Polycrete Finish
TC	= Terra Cotta Finish
Model	numbers with '/P' use GX=Granex

Select element color. Refer to color addendum at ki.com or in KI Price List or KI Fabrics & Finishes

#### FINISH INFORMATION

### California TB133 Fire Safety Code

Fire retardant materials are used in the construction of the product to meet both Class 1 California TB133 and Class 2 New York Port Authority Fire Code.
Add FR to end of model number. Add upcharge.

#### **Concrete Weighting**

Factory applied concrete. Add /CW to end of model number. Upcharge \$130/element

### Tethered Lid

Cable is attached from container to lid or insert to deter theft. Add /EX to end of model number Upcharge \$41 list/unit

Custom Fiberglass Color
Custom colors are available on a special
order basis. Submit a 3 x 3" swatch for
matching. Custom color upcharge of \$232
per order. Request a quotation from KI for custom color.



Appro Packa Weigh	ged	Fire Retardant add to list price
26#	\$ 614	\$ 59
26#	746	59
26#	735	59
26#	867	59
33#	1023	96
33#	1192	96
33#	1228	96
33#	1397	96
27#	\$ 671	\$ 63
27#	803	63
27#	803	63
27#	935	63
35#	1094	102
35#	1263	102
35#	1310	102
35#	1479	102

### SPECIAL SERVICES

### **Special Carton Marking**

With specially marked information

Shipping
Shipped assembled freight prepaid f.o.b.
Bonduel, Wisconsin 54107 factory. Freight class #150.

				MODEL NUMBER	?		
	MODEL	Features	DIA x H	Basic Model	Finish	Element Color	
	Tempe® "C" Receptacles	Standard, 20 gal. Cap., 5-1/2" dia. Net Opening	18 x 24"	TPCL1824			
	<ul> <li>Container consists of outer shell of seam-</li> </ul>	Standard, 20 gal. Cap., 5-1/2" dia. Net Opening	18 x 24"	TPCL1824/LN			
	less one-piece construction  Insert is formed aluminum with black pow-	Premium, 20 gal. Cap., 5-1/2" dia. Net Opening	18 x 24"	TPCL1824/P			
RECT	der coat finish Insert comes off to expose bag	Premium, 20 gal. Cap., 5-1/2" dia. Net Opening	18 x 24"	TPCL1824/P/LN			
	<ul> <li>Sand weighting recommended for added</li> </ul>	Standard, 30 gal. Cap., 7" dia. Net Opening	24 x 30"	TPCL2430			
	stability (Sand is not supplied) • Includes bag ring	Standard, 30 gal. Cap., 7" dia. Net Opening	24 x 30"	TPCL2430/LN			
	Optional sand ring formed into aluminum	Premium, 30 gal. Cap., 7" dia. Net Opening	24 x 30"	TPCL2430/P			
	inset (Sand is not supplied)  Optional liner available, model numbers	Premium, 30 gal. Cap., 7" dia. Net Opening	24 x 30"	TPCL2430/P/LN			
	with '/LN' indicate liner	Standard, 40 gal. Cap., 11-1/2" dia. Net Opening	27 x 36"	TPCL2736			
	Matching sand urn available	Standard, 40 gal. Cap., 11-1/2" dia. Net Opening	27 x 36"	TPCL2736/LN			
		Premium, 40 gal. Cap., 11-1/2" dia. Net Opening	27 x 36"	TPCL2736/P			
		Premium, 40 gal. Cap., 11-1/2" dia. Net Opening	27 x 36"	TPCL2736/P/LN			
	Tempe® "C" Receptacles with Sand	Standard, 20 gal. Cap., 6" dia. Net Opening	18 x 24"	TPCL1824S			
	Ring	Standard, 20 gal. Cap., 6" dia. Net Opening	18 x 24"	TPCL1824S/LN			
		Premium, 20 gal. Cap., 6" dia. Net Opening	18 x 24"	TPCL1824S/P			
		Premium, 20 gal. Cap., 6" dia. Net Opening	18 x 24"	TPCL1824S/P/LN			
		Standard, 30 gal. Cap., 7" dia. Net Opening	24 x 30"	TPCL2430S			
		Standard, 30 gal. Cap., 7" dia. Net Opening	24 x 30"	TPCL2430S/LN			
		Premium, 30 gal. Cap., 7" dia. Net Opening	24 x 30"	TPCL2430S/P			
		Premium, 30 gal. Cap., 7" dia. Net Opening	24 x 30"	TPCL2430S/P/LN			
		Standard, 40 gal. Cap., 7" dia. Net Opening	27 x 36"	TPCL2736S			
		Standard, 40 gal. Cap., 7" dia. Net Opening	27 x 36"	TPCL2736S/LN			
		Premium, 40 gal. Cap., 7" dia. Net Opening	27 x 36"	TPCL2736S/P			
		Premium, 40 gal. Cap., 7" dia. Net Opening	27 x 36"	TPCL2736S/P/LN			
					lacksquare	•	

#### **HOW TO ORDER**

Indicate the following information on order

- 1. Quantity of each item.
- 2. Model number, including options. See "How To Build a Model Number".
- 3. Any special service required.

Note: • The indicates that a choice is required.

 The absence of the indicates that no choice is required.

#### **HOW TO BUILD A MODEL NUMBER**

A Select basic model.

B Select finish.

Finish only

= Gloss Finish GX = Granex Finish (Premium) = Matte Finish MT = Polycrete Finish TC = Terra Cotta Finish Model numbers with '/P' use GX=Granex

Select element color. Refer to color addendum at ki.com or in KI Price List or KI Fabrics & Finishes

#### FINISH INFORMATION

### California TB133 Fire Safety Code

Fire retardant materials are used in the construction of the product to meet both Class 1 California TB133 and Class 2 New York Port Authority Fire Code.
Add FR to end of model number. Add upcharge.

#### **Concrete Weighting**

Factory applied concrete. Add /CW to end of model number. Upcharge \$130/element

#### Tethered Lid

Cable is attached from container to lid or insert to deter theft. Add /EX to end of model number Upcharge \$41 list/unit

Custom Fiberglass Color
Custom colors are available on a special
order basis. Submit a 3 x 3" swatch for
matching. Custom color upcharge of \$232
per order. Request a quotation from KI for custom color.



Approx.		Fire
Packaged		Retardant
Weight	Delivered Pricing	add to list price
26#	\$ 706	\$ 66
26#	837	66
26#	846	66
26#	977	66
30#	973	92
30#	1130	92
30#	1167	92
30#	1324	92
33#	1129	104
33#	1298	104
33#	1355	104
33#	1524	104
27#	\$ 761	\$ 71
27#	891	71
27#	916	71
27#	1046	71
30#	1043	97
30#	1199	97
30#	1253	97
30#	1409	97
35#	1200	112
35#	1369	112
35#	1439	112
35#	1608	112

### SPECIAL SERVICES

### **Special Carton Marking**

With specially marked information

Shipping
Shipped assembled freight prepaid f.o.b.
Bonduel, Wisconsin 54107 factory. Freight class #150.

				MODEL NUMBER	3		
	MODEL	Features	DIA x H	Basic Model	Finish	Element Color	
	Tucson® Receptacles	Standard, 20 gal. Cap., 5-1/2" dia. Net Opening	18 x 24"	TTSL1824			
$\bowtie$	<ul> <li>Container consists of outer shell of seam- less one-piece construction</li> </ul>	Standard, 20 gal. Cap., 5-1/2" dia. Net Opening	18 x 24"	TTSL1824/LN			
/	<ul> <li>Insert is formed aluminum with black pow-</li> </ul>	Premium, 20 gal. Cap., 5-1/2" dia. Net Opening	18 x 24"	TTSL1824/P			
RECT	der coat finish  Insert comes off to expose bag	Premium, 20 gal. Cap., 5-1/2" dia. Net Opening	18 x 24"	TTSL1824/P/LN			
	<ul> <li>Sand weighting recommended for added</li> </ul>	Standard, 40 gal. Cap., 11-1/2" dia. Net Opening	27 x 36"	TTSL2736			
	stability (Sand is not supplied) <ul><li>Includes bag ring</li></ul>	Standard, 40 gal. Cap., 11-1/2" dia. Net Opening	27 x 36"	TTSL2736/LN			
	Optional sand ring formed into aluminum	Premium, 40 gal. Cap., 11-1/2" dia. Net Opening	27 x 36"	TTSL2736/P			
	inset (Sand is not supplied)  Optional liner available, model numbers with '/LN' indicate liner	Premium, 40 gal. Cap., 11-1/2" dia. Net Opening	27 x 36"	TTSL2736/P/LN			
	<ul> <li>Matching sand urn available</li> </ul>						
	Tucson® Receptacles with Sand Ring	Standard, 20 gal. Cap., 6" dia. Net Opening	18 x 24"	TTSL1824S			
		Standard, 20 gal. Cap., 6" dia. Net Opening	18 x 24"	TTSL1824S/LN			
		Premium, 20 gal. Cap., 6" dia. Net Opening	18 x 24"	TTSL1824S/P			
		Premium, 20 gal. Cap., 6" dia. Net Opening	18 x 24"	TTSL1824S/P/LN			
		Standard, 40 gal. Cap., 7" dia. Net Opening	27 x 36"	TTSL2736S			
		Standard, 40 gal. Cap., 7" dia. Net Opening	27 x 36"	TTSL2736S/LN			
		Premium, 40 gal. Cap., 7" dia. Net Opening	27 x 36"	TTSL2736S/P			
		Premium, 40 gal. Cap., 7" dia. Net Opening	27 x 36"	TTSL2736S/P/LN			
				A	<b>B</b>	•	

#### **HOW TO ORDER**

Indicate the following information on order

- 1. Quantity of each item.
- 2. Model number, including options. See "How To Build a Model Number".
- 3. Any special service required.

Note: • The indicates that a choice is required.

 The absence of the indicates that no choice is required.

## **HOW TO BUILD A MODEL NUMBER**

A Select basic model.

B Select finish.

AF	= Gloss Finish
GX	= Granex Finish (Premium)
MT	= Matte Finish
	= Polycrete Finish
TC	= Terra Cotta Finish

Model numbers with '/P' use GX=Granex Finish only

Select element color. Refer to color addendum at ki.com or in KI Price List or KI Fabrics & Finishes

#### FINISH INFORMATION

### California TB133 Fire Safety Code

Fire retardant materials are used in the construction of the product to meet both Class 1 California TB133 and Class 2 New York Port Authority Fire Code.
Add FR to end of model number. Add upcharge.

#### **Concrete Weighting**

Factory applied concrete. Add /CW to end of model number. Upcharge \$130/element

#### Tethered Lid

Cable is attached from container to lid or insert to deter theft. Add /EX to end of model number Upcharge \$41 list/unit

Custom Fiberglass Color
Custom colors are available on a special
order basis. Submit a 3 x 3" swatch for
matching. Custom color upcharge of \$232
per order. Request a quotation from KI for custom color.



Appr Pack: Weig	aged	Pricing	Fire Retarda add to	ant list price
22#	\$ 706		\$	66
22#	837			66
22#	846			66
22#	977			66
33#	1129		1	04
33#	1298		1	04
33#	1355		1	04
33#	1524		1	04
22#	\$ 761		\$	71
22#	893			71
22#	914			71
22#	1046			71
33#	1200		1	12
33#	1369		1	12
33#	1439			12
33#	1608		1	12

### SPECIAL SERVICES

### **Special Carton Marking**

With specially marked information

Shipping
Shipped assembled freight prepaid f.o.b.
Bonduel, Wisconsin 54107 factory. Freight class #150.

# Waste Receptacles and Sand Urns

				MODEL NUMBE	R		
	MODEL	Features	DIA x H	Basic Model	Finish	Element Color	Approx. Packaged Weight
	Cylindrical Sand Urn	Standard	11 x 20"	CU1120/BL			11#
	<ul> <li>Two-part containers consist of outer shells</li> </ul>	Premium	11 x 20"	CU1120/BL/P			11#
URNS	of seamless one-piece construction with sand dish in black powder coat finish	Standard	11 x 25"	CU1125/BL			13#
UNNO	• Lid is black only	Premium	11 x 25"	CU1125/BL/P			13#
		Standard	14 x 20"	CU1420/BL			14#
		Premium	14 x 20"	CU1420/BL/P			14#
		Standard	14 x 25"	CU1425/BL			15#
		Premium	14 x 25"	CU1425/BL/P			15#
		Standard	14 x 32"	CU1432/BL			17#
		Premium	14 x 32"	CU1432/BL/P			17#
	Avenue® Sand Urn	Standard	18 x 24"	TASU1824/BL			28#
	<ul><li>Lid is black only</li><li>Net Opening is 11" Dia</li></ul>	Premium	18 x 24"	TASU1824/BL/P			28#
	• Net Opening is 11. Dia						
URNS							
	Galleria® Sand Urn	Standard	18 x 24"	GU1824/BL			27#
	<ul><li>Lid is black only</li><li>Net Opening is 11" Dia</li></ul>	Premium	18 x 24"	GU1824/BL/P			27#
LIDNIC	• Net Opening is 11. Dia						
URNS							
	Tempe® "A" Sand Urn	Standard	18 x 24"	TPAU1824/BL			26#
	<ul><li>Lid is black only</li><li>Net Opening is 11" Dia</li></ul>	Premium	18 x 24"	TPAU1824/BL/P			26#
	Net Opening is 11 Dia						
URNS							
	Tempe® "B" Sand Urn	Standard	18 x 24"	TPBU1824/BL			26#
	<ul><li>Lid is black only</li><li>Net Opening is 11" Dia</li></ul>	Premium	18 x 24"	TPBU1824/BL/P			26#
LIDNIC	- Not Opening is 11 Dia						
URNS							
				A	B	•	

#### **HOW TO ORDER**

Indicate the following information on order

- 1. Quantity of each item.
- 2. Model number, including options. See "How To Build a Model Number".
- 3. Any special service required.

Note: • The indicates that a choice is required.

 The absence of the indicates that no choice is required.

#### **HOW TO BUILD A MODEL NUMBER**

A Select basic model.

B Select finish.

AF	= Gloss Finish
GX	= Granex Finish (Premium)
MT	= Matte Finish
PT	= Polycrete Finish
TC	= Terra Cotta Finish

Model numbers with '/P' use GX=Granex Finish only

Select element color. Refer to color addendum at ki.com or in KI Price List or KI Fabrics & Finishes

#### FINISH INFORMATION

### California TB133 Fire Safety Code

Fire retardant materials are used in the construction of the product to meet both Class 1 California TB133 and Class 2 New York Port Authority Fire Code.
Add FR to end of model number. Add upcharge.

**Custom Fiberglass Finish**Custom colors and finishes are available on a special order basis. Submit a 3 x 3" swatch for matching. Custom color upcharge of \$232 per order. Request a quotation from KI for custom finishes.

#### **Concrete Weighting**

Factory applied concrete.
Add /CW to end of model number. Upcharge \$130/element



# Waste Receptacles and Sand Urns

	Fire	
	Retar	dant
Delivered Pricing		o list price
\$ 459	\$	44
549		44
498		46
596		46
540		51
647		51
578		54
691		54
619		59
742		59
\$ 706	\$	66
845		66
\$ 614	\$	59
735		59
\$ 614	\$	59
735		59
\$ 614	\$	59
735		59

### SPECIAL SERVICES

### **Special Carton Marking**

With specially marked information

Shipping
Shipped assembled freight prepaid f.o.b.
Bonduel, Wisconsin 54107 factory. Freight class #150.

## Waste Receptacles and Sand Urns Sand Urns

				MODEL NUMBE	R		
	MODEL	Features	DIA x H	Basic Model	Finish	Element Color	Approx. Packaged Weight
	Tempe® "C"	Standard	18 x 24"	TPCU1824/BL			26#
	of seamless one-piece construction with	Premium	18 x 24"	TPCU1824/BL/P			26#
URNS	<ul> <li>Lid is black only</li> </ul>						
	Net Opening is 11" Dia						
	Tucson® Sand Urn	Standard	18 x 24"	TTSU1824/BL			22#
	<ul> <li>Net Opening is 11" Dia</li> </ul>	Premium	18 x 24"	TTSU1824/BL/P			22#
URNS	Tempe® "C"  • Two-part containers consist of outer shells of seamless one-piece construction with sand dish in black powder coat finish  • Lid is black only  • Net Opening is 11" Dia						
				A	lacksquare	•	

#### **HOW TO ORDER**

Indicate the following information on order

- 1. Quantity of each item.
- 2. Model number, including options. See "How To Build a Model Number".
- 3. Any special service required.

Note: • The indicates that a choice is required.

 The absence of the indicates that no choice is required.

## **HOW TO BUILD A MODEL NUMBER**

A Select basic model.

B Select finish.

Finish only

_	00.000	
	AF	= Gloss Finish
	GX	= Granex Finish (Premium)
	MT	= Matte Finish
	PT	= Polycrete Finish
	TC	= Terra Cotta Finish
	Model	numbers with '/P' use GX=Granex

Select element color. Refer to color addendum at ki.com or in KI Price List or KI Fabrics & Finishes

#### FINISH INFORMATION

### California TB133 Fire Safety Code

Fire retardant materials are used in the construction of the product to meet both Class 1 California TB133 and Class 2 New York Port Authority Fire Code.
Add FR to end of model number. Add upcharge.

**Custom Fiberglass Finish**Custom colors and finishes are available on a special order basis. Submit a 3 x 3" swatch for matching. Custom color upcharge of \$232 per order. Request a quotation from KI for custom finishes.

#### **Concrete Weighting**

Factory applied concrete.
Add /CW to end of model number. Upcharge \$130/element



# Waste Receptacles and Sand Urns

Delivered Pricing	Fire Retardant add to list price
\$ 706	\$ 66
845	66
\$ 706	\$ 66
845	66

### SPECIAL SERVICES

### **Special Carton Marking**

With specially marked information

**Shipping**Shipped **assembled freight prepaid f.o.b.** Bonduel, Wisconsin 54107 factory. Freight class #150.

# Waste Receptacles and Sand Urns Tray/Trash Receptacles

			MODEL NUMBE	R				
	MODEL	Features	SQ x H	Basic Model	Finish	Element Color	Approx. Packaged Weight	
	Tray/Trash Receptacles-Radius Square	Standard	21 x 42"	TSR2142			32#	
	<ul> <li>Two part containers consist of closed bottom and removable top section</li> </ul>	Premium	21 x 42"	TSR2142/P			32#	
	Each part is seamless one-piece construc-	Standard - with push door	21 x 42"	TSR2142WD			33#	
	<ul> <li>tion</li> <li>Top section lifts off for emptying contents</li> </ul>	Premium - with push door	21 x 42"	TSR2142WD/P			33#	
	Accommodates trays up to 16" x 12"							
TS	<ul> <li>Includes bag ring</li> </ul>							
	• 50 gallon capacity, 13" x 8" net opening							
	Tray/Trash Receptacles-Radius Square	Standard	21 x 42"	TSR2142L			32#	
	with Liner	Premium	21 x 42"	TSR2142L/P			32#	
		Standard - with push door	21 x 42"	TSR2142WDL			33#	
		Premium - with push door	21 x 42"	TSR2142WDL/P			33#	
				A	B	•	-	

#### **HOW TO ORDER**

Indicate the following information on order

- 1. Quantity of each item.
- 2. Model number, including options. See "How To Build a Model Number".
- 3. Any special service required.

Note: • The indicates that a choice is required.

 The absence of the indicates that no choice is required.

#### **HOW TO BUILD A MODEL NUMBER**

A Select basic model.

B Select finish.

AF	= Gloss Finish
GX	= Granex Finish (Premium)
MT	= Matte Finish
PT	= Polycrete Finish
TC	= Terra Cotta Finish
TC	= Terra Cotta Finish

Model numbers with '/P' use GX=Granex Finish only

Select element color. Refer to color addendum at ki.com or in KI Price List or KI Fabrics & Finishes

#### FINISH INFORMATION

### California TB133 Fire Safety Code

Fire retardant materials are used in the construction of the product to meet both Class 1 California TB133 and Class 2 New York Port Authority Fire Code.
Add FR to end of model number. Add upcharge.

**Custom Fiberglass Finish**Custom colors and finishes are available on a special order basis. Submit a 3 x 3" swatch for matching. Custom color upcharge of \$232 per order. Request a quotation from KI for custom finishes.

#### **Concrete Weighting**

Factory applied concrete.
Add /CW to end of model number. Upcharge \$130/element



# Waste Receptacles and Sand Urns Tray/Trash Receptacles

Delivered Pricing	rdant to list price
\$ 866	\$ 80
1039	80
1027	96
1231	96
\$ 1036	\$ 80
1209	80
1197	96
1402	96

### SPECIAL SERVICES

### **Special Carton Marking**

With specially marked information

**Shipping**Shipped **assembled freight prepaid f.o.b.** Bonduel, Wisconsin 54107 factory. Freight class #150.

General Information



Cylinder - RSC1824



Radius Square -RSR2436



Center - RSQ483616

Features			
Recycling logo and label	•	•	•
Seamless molded fiberglass	•	•	•
Two-part container	•	•	•
Indoor/outdoor use	•	•	•
Finishes			
Gloss	•	•	•
Matte	•	•	•
Terra-Cotta	•	•	•
Polycrete	•	•	•
Granex	•	•	•

#### **SPECIFICATIONS**

#### Dimension:

Nominal dimensions are given. If dimensions are critical, please write for exact measurements.

## **Logos and Labeling**

Vinyl die-cut recycling logo and label. Factory applied.

#### **Custom Work**

We welcome the opportunity to discuss variations of standard product design, including special sizes and details. We also welcome the challenge or quoting on your special project requirements.

#### Fiberglass Finishes

Gloss - Integrally colored gel coat buffed to a smooth shiny finish.

Matte - Integrally colored gel coat sanded to remove the gloss and coated with a dull finishing sealer.

Terra Cotta - Integrally colored gel coat is

lightly textured to remove the gloss and coated with a dull finishing sealer.

Polycrete - Natural sand is embedded into

colored gel coat then sand blasted to a smooth finish. Surface is coated with a dull finishing sealer.

Granex - Synthetic granules are embedded into layers of polyester resin to create a unique speckled appearance with exceptional durability.

#### /laintenance

Fiberglass should be cleaned as required with a soft damp cloth, using any mild detergent cleaner or spray cleaner.

#### Fire Retardants

Fire retardant treatment (FR) meets California's TB133 fire code requirements and the New York Port Authority requirements.



# Reclaim® Recycling Containers and Centers General Information

INFORMATION

**Warranty**See Terms for general information.

				MODEL NUM	/IBER				
									1
				Basic	Opening	Decal		Element	
	MODEL	Features	WxDxH	Model	One	Color	Finish	Color	
	Cylinder Container	Standard, 18 gal. Capacity	18 dia x 24"	RSC1824					
	<ul> <li>Two part container</li> </ul>	Premium, 18 gal. Capacity		RSC1824/P					
CANS	<ul><li>Top lifts off for emptying</li><li>Bag ring included</li></ul>	Standard, 33 gal. Capacity		RSC1836					
	bay fing included	Premium, 33 gal. Capacity		RSC1836/P					
		Standard, 44 gal. Capacity	21 dia x 36"	RSC2136					
		Premium, 44 gal. Capacity		RSC2136/P					
		Standard, 58 gal. Capacity		RSC2436					
		Premium, 58 gal. Capacity		RSC2436/P					
	Cylinder Container with Liner	Standard, 18 gal. Capacity		RSC1824L					
	Symuol Container with Liner	Premium, 18 gal. Capacity		RSC1824L/P					
		Standard, 33 gal. Capacity		RSC1836L					
		Premium, 33 gal. Capacity		RSC1836L/P					
		Standard, 44 gal. Capacity	21 dia x 36"	RSC2136L					
		Premium, 44 gal. Capacity		RSC2136L/P					
		Standard, 58 gal. Capacity		RSC2436L					
		Premium, 58 gal. Capacity		RSC2436L/P					
$\overline{}$	Radius Square Container	Standard, 24 gal. Capacity		RSR1824					
	<ul> <li>Two part container</li> </ul>	Premium, 24 gal. Capacity		RSR1824/P					
CANS	<ul><li>Top lifts off for emptying</li><li>Bag ring included</li></ul>	Standard, 42 gal. Capacity		RSR1836					
	gg	Premium, 42 gal. Capacity	18 x 18 x 36"	RSR1836/P					
		Standard, 57 gal. Capacity		RSR2136					
CANS CS RS		Premium, 57 gal. Capacity	21 x 21 x 36"	RSR2136/P					
		Standard, 74 gal. Capacity	24 x 24 x 36"	RSR2436					
		Premium, 74 gal. Capacity	24 x 24 x 36"	RSR2436/P					
	Radius Square Container with Liner	Standard, 24 gal. Capacity	18 x 18 x 24"	RSR1824L					
		Premium, 24 gal. Capacity	18 x 18 x 24"	RSR1824L/P					
		Standard, 42 gal. Capacity	18 x 18 x 36"	RSR1836L					
		Premium, 42 gal. Capacity	18 x 18 x 36"	RSR1836L/P					
		Standard, 57 gal. Capacity	21 x 21 x 36"	RSR2136L					
		Premium, 57 gal. Capacity	21 x 21 x 36"	RSR2136L/P					
		Standard, 74 gal. Capacity	24 x 24 x 36"	RSR2436L					
		Premium, 74 gal. Capacity	24 x 24 x 36"	RSR2436L/P					
				•		•			

#### **HOW TO ORDER**

Indicate the following information on order

- 1. Quantity of each item.
- 2. Model number, including options. See "How To Build a Model Number".
- 3. Any special service required.

Note: • The indicates that a choice is

 The absence of the indicates that no choice is required.

## **HOW TO BUILD A MODEL NUMBER**

A Select basic model.

B Select opening one.

= Cans 4" dia = Glass 5-1/2" dia = Plastic 5-1/2" dia G1 = Paper 2" x 11" = Waste single 9" dia, centers W1

5-1/2" x 11" oval

 Select decal color В = Black = White

Select finish.

= Gloss Finish = Granex Finish (Premium) GX MT = Matte Finish = Polycrete Finish = Terra Cotta Finish Model numbers with '/P' use GX=Granex

#### Finish only

Select element color. Refer to color addendum at ki.com or in KI Price List or KI Fabrics & Finishes binder.

#### FINISH INFORMATION

### California TB133 Fire Safety Code

Fire retardant materials are used in the construction of the product to meet both Class 1 California TB133 and Class 2 New York Port Authority Fire Code.
Add FR to end of model number. Add upcharge.

**Custom Fiberglass Finish** 

Custom colors and finishes are available on a special order basis. Submit a 3 x 3" swatch for matching. Custom color upcharge of \$232 per order. Request a quotation from KI for custom finishes.

#### **Concrete Weighting**

Factory applied concrete. Add /CW to end of model number. Upcharge \$130/element

**Bottom Rubber Edging** To order replacement bottom rubber edging, specify #13.0424 at \$3 per foot list price.



Approx. Packaged Weight	Delivered Pricing	Fire Retardant add to list price
26#	\$ 589	\$ 55
26#	706	55
27#	654	62
27#	783	62
29#	741	69
29#	888	69
31#	955	90
31#	1147	90
26#	\$ 716	\$ 55
26#	833	55
27#	793	62
27#	922	62
29#	892	69
29#	1039	69
31#	1121	90
31#	1313	90
27#	\$ 650	\$ 62
27#	781	62
28#	822	76
28#	985	76
30#	889	83
30#	1067	83
32#	985	93
32#	1182	93
27#	\$ 778	\$ 62
27#	909	62
28#	961	76
28#	1124	76
30#	1040	83
30#	1218	83
32#	1151	93
32#	1348	93

### SPECIAL SERVICES

## **Special Carton Marking**

With specially marked information

Shipping
Shipped assembled freight prepaid f.o.b.
Bonduel, Wisconsin 54107 factory. Freight class #150.

Centers

			MODEL NUMI	BER						
	Features	WxDxH	Basic Model	Opening One	Opening Two	Opening Three	Opening Four	Decal Color	Finish	Element Color
	Standard, 40 gal. Capacity	24 x 16 x 36"	RSD243616							
WIT CAS INT CAS	Premium, 40 gal. Capacity	24 x 16 x 36"	RSD243616/P							
	Standard, 60 gal. Capacity	36 x 16 x 36"	RST363616							
	Premium, 60 gal. Capacity	36 x 16 x 36"	RST363616/P							
	Standard, 80 gal. Capacity	48 x 16 x 36"	RSQ483616							
S enter	Premium, 80 gal. Capacity	48 x 16 x 36"	RSQ483616/P							
Containers with two (40 gal.) three										
60 gal.) and four (80 gal.) hole open- gs										
vo part container										
Top lifts off for emptying ncludes individual liners with 20 gal.										
capacity										
Available with 5-1/2" x 11" oval openings only										
ingo omy										
			A	B	•	0		•	G	•

#### **HOW TO ORDER**

Indicate the following information on order

- 1. Quantity of each item.
- Model number, including options. See
   "How To Build a Model Number".
- 3. Any special service required.

Note: •The indicates that a choice is required.

• The absence of the choice is required.

## HOW TO BUILD A MODEL NUMBER

- A Select basic model.

- Select opening three.

  C3 = Cans
  G3 = Glass
  L3 = Plastic
  P3 = Paper

W3 = Waste

Select opening four.
 C4 = Cans
 G4 = Glass
 L4 = Plastic
 P4 = Paper
 W4 = Waste

Select decal color

B = Black

H = White

**6** Select finish.

AF = Gloss Finish

GX = Granex Finish (Premium)

MT = Matte Finish

PT = Polycrete Finish

TC = Terra Cotta Finish

Model numbers with 'P' use GY-Grane

Model numbers with '/P' use GX=Granex Finish only

Select element color. Refer to color addendum at ki.com or in KI Price List or KI Fabrics & Finishes binder.



Approx. Packaged Weight	Delivered Pricing	Fire Retardant add to list price
40#	\$ 1040	\$ 97
40#	1248	97
60#	1231	116
60#	1477	116
80#	1643	153
80#	1970	153

### FINISH INFORMATION

### California TB133 Fire Safety Code

Fire retardant materials are used in the construction of the product to meet both Class 1 California TB133 and Class 2 New York Port Authority Fire Code. Add FR to end of model number. Add upcharge.

## **Custom Fiberglass Finish**

Custom colors and finishes are available on a special order basis. Submit a 3 x 3" swatch for matching. Custom color upcharge of \$232 per order. Request a quotation from KI for custom finishes.

#### Concrete Weighting

Factory applied concrete.
Add /CW to end of model number. Upcharge \$130/element

### SPECIAL SERVICES

#### **Special Carton Marking**

With specially marked information

#### Shipping

Shipped assembled freight prepaid f.o.b. Bonduel, Wisconsin 54107 factory. Freight class #150.

#### Promenade® Seating System



PRM2/S1/1T
Tandem Seating: SEAT - Armless
Unupholstered with Movable Base
Page: 6



PRM2U/S1/1T Tandem Seating: SEAT - Armless Upholstered with Movable Base Page: 6



PRM2/B1/1T Tandem Seating: BENCH - Armless Unupholstered with Movable Base Page: 8



PRM2U/B1/1T Tandem Seating: BENCH - Armless Upholstered with Movable Base Page: 8



Seating Components: Bench Seat Page: 10



PRMSEAT
Seating Components: Armless Seat
Page: 10

#### Promenade® Seating System



Arm and Base Components: Back-to-Back Ganging Bar Page: 12



PRMEOBASE PRMEBASE PRMEBASE

Arm and Base Components: Embedded

Base Page: 12



PRMMOBASE PRMMBASE PRMFBASE

Arm and Base Components: Freestanding

Base Page: 12



PRMLA

Arm and Base Components: Universal Loop

Arm Page: 12

PWSE.BL

Arm and Base Components: Wallsaver

Extension Page: 12

PRMSBE191FG

Fiberglass Elements: Cube Fiberglass Element-Fiberglass Table Top

Page: 14

PRMSBE191LA

Fiberglass Elements: Cube Fiberglass Element-Laminate Table Top

Page: 14



PRMSBE191PL

Fiberglass Elements: Cube Fiberglass

Element-Planter Page: 14

#### Promenade® Seating System

PRMSBE251FG

Fiberglass Elements: Square Fiberglass Element-Fiberglass Table Top

Page: 16

PRMSBE251LA

Fiberglass Elements: Square Fiberglass Element-Laminate Table Top

Page: 16



PRMSBE251PL
Fiberglass Elements: Square Fiberglass
Element-Planter

Page: 16





PRMHBE191

Fiberglass Elements: Half Round Fiberglass

Element Page: 18





**PRMSLT** 

Beam Mounted Tables: Beam Mounted

Inline Full Size Tables

Page: 20





PRMSLTL

Beam Mounted Tables: Beam Mounted

Corner Table Page: 20

#### Promenade® Seating System



PRM1628APR

Freestanding Planters: Freestanding

Planters Page: 22



PRM1628TR

Freestanding Planters: Freestanding Trash

Receptacle Page: 22



Logix® System



SRTSSB1

Seating Units: Narrow Seat with Back Page: 26





SRTSS01

Seating Units: Narrow Backless Seat

Page: 26



SSQSSB1

Seating Units: Square Seat with Back Page: 26



SSQSS01

Seating Units: Square Backless Seat

Page: 26



SCRSSBI1

Seating Units: 12° Curved Seat with Inside

Back Page: 28



SCRSSB01

Seating Units: 12° Curved Seat with Outside

Back Page: 28



SCRSS01

Seating Units: 12° Curved Backless Seat

Page: 28

#### Logix® System



SQRSSB1

Seating Units: Quarter Circle Seat with

Inside Back Page: 28



SSQSSA1

Seating Units: Corner Seat with Back

Page: 28



SQRSS01

Seating Units: Quarter Circle Backless Seat Page: 30



SWGSSBI1

Seating Units: 45° Curved Wedge Seat with

Inside Back Page: 30



SWGSSB01

Seating Units: 45° Curved Wedge Seat with

Outside Back Page: 30



SWGSS01

Seating Units: 45° Curved Wedge Backless

Seat Page: 30

#### Logix® System



SCRTLT1

Table Units: 12° Curved Table

Page: 32



SQRTLT1

Table Units: Quarter Circle Table

Page: 32



SRTTLT1

Table Units: Narrow Table

Page: 32



SSQTLT1

Table Units: Square Table

Page: 32



SWGTLT1

Table Units: 45° Curved Wedge Table

Page: 32



SCRTSLT1

Seat Level Table Units: 12° Curved Table

Page: 34



SQRTSLT1

Seat Level Table Units: Quarter Circle Table

Page: 34



SRTTSLT1

Seat Level Table Units: Narrow Table

Page: 34

#### Logix® System



SSQTSLT1

Seat Level Table Units: Square Table

Page: 34



SWGTSLT1

Seat Level Table Units: 45° Curved Wedge

Table Page: 34



SQRP1

Planters: Quarter Circle Planter

Page: 36



SRTP1

Planters: Narrow Planter

Page: 36



SSQP1

Planters: Square Planter

Page: 36



SCRP1

Planters: 12° Curved Planter

Page: 38



SWGP1

Planters: 45° Curved Wedge Planter

Page: 38

### Logix® System



SQRR1

Trash Receptacles: Quarter Circle Trash Receptacle

Page: 40



SRTR1

Trash Receptacles: Narrow Trash Receptacle

Page: 40



SSQR1

Trash Receptacles: Square Trash Receptacle

Page: 40



SCRR1

Trash Receptacles: 12° Curved Trash

Receptacle Page: 42



SWGR1

Trash Receptacles: 45° Curved Wedge Trash

Receptacle Page: 42

### Fiberglass Elements



BBR2448

Rectangular/Drum Shapes: Rectangular

Seats and Tables

Page: 46



BBR2472

Rectangular/Drum Shapes: Rectangular

Seats and Tables

Page: 46



DT1818

Rectangular/Drum Shapes: Drum Table

Page: 46

#### **Benches**



 $\square$ 

FGB616 FGB Series

Page: 50

#### **Planters**



TAS2418B

Avenue®: Round Planters with Base

Page: 54



TAS422436

Avenue®: Rectangular Planters without

Base Page: 54



GP1818

Galleria®: Galleria® Series Planters

Page: 56

GS1515

Galleria®: Galleria® Series Saucers

Page: 56



TPA1813

Tempe®: Tempe® "A" Planters

Page: 58



TPB2016

Tempe®: Tempe® "B" Planters

Page: 58





TPC2418

Tempe®: Tempe® "C" Planters

Page: 60



TTS2418

Tucson®: Tucson®

Page: 62



#### **Waste Receptacles and Sand Urns**



FHCL1636

Side Access Receptacles: Cylindrical Side

Access Receptacles

Page: 66

FHCL1636S

Side Access Receptacles: Cylindrical Side Access Receptacles with Sand Dish

Page: 66



FRCC2442

Side Access Receptacles: Cylindrical Litter Receptacle with Hinged Lid

Page: 66

FRCC2442S

Side Access Receptacles: Cylindrical Litter Receptacle with Hinged Lid and Sand Dish Page: 66



FTCC1821

Top Access Receptacles: Cylindrical Top Access Receptacles with Open Bottom

Page: 68

FTCC2430S

Top Access Receptacles: Cylindrical Top Access Receptacles with Open Bottom and Sand Ring

Page: 68



FTCF142

Top Access Receptacles: Cylindrical Top Access Receptacles with Closed Bottom Page: 70

FTCE1420/LN

Top Access Receptacles: Cylindrical Top Access Receptacles with Closed Bottom and Liner

Page: 70

#### Waste Receptacles and Sand Urns



RSR1824N

Top Access Receptacles: Radius Square Top Access Receptacles with Closed Bottom Page: 72

RSR1824N/LN

Top Access Receptacles: Radius Square Top Access Receptacles with Closed Bottom and

Liner Page: 72



FTCD1829

Top Access Receptacles: Radius Cylinder Top Access Receptacles with Closed Bottom Page: 74

FTCD1829S

Top Access Receptacles: Radius Cylinder Top Access Receptacles w/Closed Bottom

and Sand Ring Page: 74

FTDC2430

Top Access Receptacles: Divided Cylinder Top Access Receptacles with Closed Bottom

Page: 74



TASI 1824

Top Access Receptacles: Avenue ${\mathbb R}$ 

Receptacles Page: 76

TASL1824S

Top Access Receptacles: Avenue® Receptacles with Sand Ring

Page: 76





GL1824

Top Access Receptacles: Galleria®

Receptacles Page: 78

GL1824S

Top Access Receptacles: Galleria® Receptacles with Sand Ring

Page: 78

#### **Waste Receptacles and Sand Urns**



TPAL1824

Top Access Receptacles: Tempe® "A" Receptacles

Page: 80

TPAL1824S

Top Access Receptacles: Tempe® "A" Receptacles with Sand Ring

Page: 80



TPBL1824

Top Access Receptacles: Tempe® "B"

Receptacles Page: 82

TPBL1824S

Top Access Receptacles: Tempe® "B" Receptacles with Sand Ring

neceptacies with Sanu n

Page: 82



TPCL1824

Top Access Receptacles: Tempe® "C"

Receptacles Page: 84

TPCL1824S

Top Access Receptacles: Tempe® "C" Receptacles with Sand Ring

Page: 84



TTCI 182/

Top Access Receptacles: Tucson® Receptacles

Page: 86

TTSL1824S

Top Access Receptacles: Tucson® Receptacles with Sand Ring

Page: 86



CU1120/BL

Sand Urns: Cylindrical Sand Urn

Page: 88

#### **Waste Receptacles and Sand Urns**





GU1824/BL

Sand Urns: Galleria® Sand Urn

Page: 88



TASU1824/BL

Sand Urns: Avenue® Sand Urn

Page: 88



TPAU1824/BL

Sand Urns: Tempe® "A" Sand Urn

Page: 88



TPBU1824/BL

Sand Urns: Tempe® "B" Sand Urn

Page: 88



TPCU1824/BL

Sand Urns: Tempe® "C"

Page: 90



TTSU1824/BL

Sand Urns: Tucson® Sand Urn

Page: 90



TSR2142

Tray/Trash Receptacles: Tray/Trash Receptacles-Radius Square

Page: 92

TSR2142L

Tray/Trash Receptacles: Tray/Trash Receptacles-Radius Square with Liner

Page: 92

## Reclaim® Recycling Containers and Centers



RSC1824

Containers: Cylinder Container

Page: 96

RSC1824L

Containers: Cylinder Container with Liner

Page: 96



RSR1824

Containers: Radius Square Container

Page: 96

RSR1824L

Containers: Radius Square Container with

Liner Page: 96



RSD243616 Centers: Center Page: 98



## Index

Model No.	Description	Page	Model No.	Description	Page
87.6232	Arm and Base Components: Back-to-Back Ganging Bar	12	PRMSLT	Beam Mounted Tables: Beam Mounted Inline Full Size	20
BBR2448	Rectangular/Drum Shapes: Rectangular Seats and Tables	46		Tables	
BBR2472	Rectangular/Drum Shapes: Rectangular Seats and Tables	46	PRMSLTL	Beam Mounted Tables: Beam Mounted Corner Table	20
CU1120/BL	Sand Urns: Cylindrical Sand Urn	88	PWSE.BL	Arm and Base Components: Wallsaver Extension	12
DT1818	Rectangular/Drum Shapes: Drum Table	46	RSC1824	Containers: Cylinder Container	96
FGB616	FGB Series	50	RSC1824L	Containers: Cylinder Container with Liner	96
FHCL1636	Side Access Receptacles: Cylindrical Side Access	66	RSD243616	Centers: Center	98
	Receptacles		RSR1824	Containers: Radius Square Container	96
FHCL1636S	Side Access Receptacles: Cylindrical Side Access	66	RSR1824L	Containers: Radius Square Container with Liner	96
1110210000	Receptacles with Sand Dish	00	RSR1824N	Top Access Receptacles: Radius Square Top Access	72
FRCC2442	Side Access Receptacles: Cylindrical Litter Receptacle with	66	DCD4.00.4N./I.NI	Receptacles with Closed Bottom	70
FRCC2442S	Hinged Lid  Side Access Receptacles: Cylindrical Litter Receptacle with	66	RSR1824N/LN	Top Access Receptacles: Radius Square Top Access Receptacles with Closed Bottom and Liner	72
1110024423	Hinged Lid and Sand Dish	00	SCRP1	Planters: 12° Curved Planter	38
FT001001	· ·	00			
FTCC1821	Top Access Receptacles: Cylindrical Top Access Receptacles	68	SCRR1	Trash Receptacles: 12° Curved Trash Receptacle	42
=======================================	with Open Bottom		SCRSSBI1	Seating Units: 12° Curved Seat with Inside Back	28
FTCC2430S	Top Access Receptacles: Cylindrical Top Access Receptacles	68	SCRSSB01	Seating Units: 12° Curved Seat with Outside Back	28
	with Open Bottom and Sand Ring		SCRSS01	Seating Units: 12° Curved Backless Seat	28
FTCD1829	Top Access Receptacles: Radius Cylinder Top Access	74	SCRTLT1	Table Units: 12° Curved Table	32
	Receptacles with Closed Bottom		SCRTSLT1	Seat Level Table Units: 12° Curved Table	34
FTCD1829S	Top Access Receptacles: Radius Cylinder Top Access	74	SQRP1	Planters: Quarter Circle Planter	36
	Receptacles w/Closed Bottom and Sand Ring		SQRR1	Trash Receptacles: Quarter Circle Trash Receptacle	40
FTCE1420	Top Access Receptacles: Cylindrical Top Access Receptacles	70	SQRSSB1	Seating Units: Quarter Circle Seat with Inside Back	28
	with Closed Bottom		SQRSS01	Seating Units: Quarter Circle Backless Seat	30
FTCE1420/LN	Top Access Receptacles: Cylindrical Top Access Receptacles	70	SQRTLT1	Table Units: Quarter Circle Table	32
11021120/211	with Closed Bottom and Liner	10	SQRTSLT1	Seat Level Table Units: Quarter Circle Table	34
FTDC2430		74	SRTP1	Planters: Narrow Planter	36
F1D02430	Top Access Receptacles: Divided Cylinder Top Access	74			
014004	Receptacles with Closed Bottom	70	SRTR1	Trash Receptacles: Narrow Trash Receptacle	40
GL1824	Top Access Receptacles: Galleria® Receptacles	78	SRTSSB1	Seating Units: Narrow Seat with Back	26
GL1824S	Top Access Receptacles: Galleria® Receptacles with Sand	78	SRTSS01	Seating Units: Narrow Backless Seat	26
	Ring		SRTTLT1	Table Units: Narrow Table	32
GP1818	Galleria®: Galleria® Series Planters	56	SRTTSLT1	Seat Level Table Units: Narrow Table	34
GS1515	Galleria®: Galleria® Series Saucers	56	SSQP1	Planters: Square Planter	36
GU1824/BL	Sand Urns: Galleria® Sand Urn	88	SSQR1	Trash Receptacles: Square Trash Receptacle	40
PRM1628APR	Freestanding Planters: Freestanding Planters	22	SSQSSA1	Seating Units: Corner Seat with Back	28
PRM1628TR	Freestanding Planters: Freestanding Trash Receptacle	22	SSQSSB1	Seating Units: Square Seat with Back	26
PRM2/B1/1T	Tandem Seating: BENCH - Armless Unupholstered with	8	SSQSS01	Seating Units: Square Backless Seat	26
	Movable Base		SSQTLT1	Table Units: Square Table	32
PRM2/S1/1T	Tandem Seating: SEAT - Armless Unupholstered with	6	SSQTSLT1	Seat Level Table Units: Square Table	34
1111112/01/11	Movable Base	0	SWGP1	Planters: 45° Curved Wedge Planter	38
PRM2U/B1/1T	Tandem Seating: BENCH - Armless Upholstered with	8	SWGR1	Trash Receptacles: 45° Curved Wedge Trash Receptacle	42
F NIVIZU/D I/ I I		0			
DDMOLL/C4 /4T	Movable Base	0	SWGSSBI1	Seating Units: 45° Curved Wedge Seat with Inside Back	30
PRM2U/S1/1T	Tandem Seating: SEAT - Armless Upholstered with Movable	6	SWGSSB01	Seating Units: 45° Curved Wedge Seat with Outside Back	30
	Base		SWGSS01	Seating Units: 45° Curved Wedge Backless Seat	30
PRMB	Seating Components: Bench Seat	10	SWGTLT1	Table Units: 45° Curved Wedge Table	32
PRMEBASE	Arm and Base Components: Embedded Base	12	SWGTSLT1	Seat Level Table Units: 45° Curved Wedge Table	34
PRMFBASE	Arm and Base Components: Freestanding Base	12	TAS2418B	Avenue®: Round Planters with Base	54
PRMHBE191	Fiberglass Elements: Half Round Fiberglass Element	18	TAS422436	Avenue®: Rectangular Planters without Base	54
PRMLA	Arm and Base Components: Universal Loop Arm	12	TASL1824	Top Access Receptacles: Avenue® Receptacles	76
PRMSBE191FG	Fiberglass Elements: Cube Fiberglass Element-Fiberglass	14	TASL1824S	Top Access Receptacles: Avenue® Receptacles with Sand	76
	Table Top			Ring	
PRMSBE191LA	Fiberglass Elements: Cube Fiberglass Element-Laminate	14	TASU1824/BL	Sand Urns: Avenue® Sand Urn	88
	Table Top		TPA1813	Tempe®: Tempe® "A" Planters	58
PRMSBE191PL	Fiberglass Elements: Cube Fiberglass Element-Planter	14	TPAL1824	Top Access Receptacles: Tempe® "A" Receptacles	80
PRMSBE251FG	Fiberglass Elements: Square Fiberglass Element-Fiberglass	16	TPAL1824S	Top Access Receptacles: Tempe® "A" Receptacles with Sand	80
	Table Top			Ring	
PRMSBE251LA	Fiberglass Elements: Square Fiberglass Element-Laminate	16	TPAU1824/BL	Sand Urns: Tempe® "A" Sand Urn	88
	Table Top		TPB2016	Tempe®: Tempe® "B" Planters	58
	man and a property of the contract of the cont				
PRMSBE251PL	Fiberglass Elements: Square Fiberglass Element-Planter	16	TPBL1824	Top Access Receptacles: Tempe® "B" Receptacles	82

# Index



Model No.	Description	Page
TPBL1824S	Top Access Receptacles: Tempe® "B" Receptacles with Sand Ring	82
TPBU1824/BL	Sand Urns: Tempe® "B" Sand Urn	88
TPC2418	Tempe®: Tempe® "C" Planters	60
TPCL1824	Top Access Receptacles: Tempe® "C" Receptacles	84
TPCL1824S	Top Access Receptacles: Tempe® "C" Receptacles with Sand Ring	84
TPCU1824/BL	Sand Urns: Tempe® "C"	90
TSR2142	Tray/Trash Receptacles: Tray/Trash Receptacles-Radius Square	92
TSR2142L	Tray/Trash Receptacles: Tray/Trash Receptacles-Radius Square with Liner	92
TTS2418	Tucson®: Tucson®	62
TTSL1824	Top Access Receptacles: Tucson® Receptacles	86
TTSL1824S	Top Access Receptacles: Tucson® Receptacles with Sand Ring	86
TTSU1824/BL	Sand Urns: Tucson® Sand Urn	90

## You make the rules. We make the rest.®

Of course KI solutions work better for you. They're made for you. No one pays more attention to customer needs than we do. We don't design our furniture to win awards (even though it does). We don't rely on one-size-fits-all solutions (even though they would make our life easier). We find out what you need. And, we make it. The same applies to our service, distribution channels...everything we do. It's all built around knowing what you want and giving you the choice. KI solutions work, because we're working for you.

KI 1330 Bellevue Street P.O. Box 8100 Green Bay, Wisconsin 54308-8100 1-800-424-2432 www.ki.com

KI and Working For You are a registered trademarks of Krueger International, Inc.

© 2007 KI All Rights Reserved. Litho in USA. Code KI-11391R1/KI/WF/907